

Children's Oncology Group

### **Long-Term Follow-Up Guidelines**

for Survivors of Childhood, Adolescent, and Young Adult Cancers Version 3.0 - October 2008



Copyright 2008 © Children's Oncology Group All rights reserved worldwide

### **Index to Patient Education Materials ("Health Links")**

Health Link - Abbreviated Title	Health Link - Full Title	Associated Guideline Section(s)	
Amputation	Late Effects after Amputation for Childhood Cancer	107	
Bladder Health	Bladder Health After Childhood Cancer	11, 12, 80, 81, 82	
Bleomycin Alert	Bleomycin Alert	29	
Bone Health	Keeping Your Bones Healthy after Childhood Cancer	22, 31, 97	
Breast Cancer	Breast Cancer following Treatment for Childhood Cancer: Are You at Risk?	68, 137	
Cataracts	Cataracts after Treatment for Childhood Cancer	10, 33, 56	
Central Adrenal Insufficiency	Endocrine Problems after Childhood Cancer: Central Adrenal Insufficiency	55	
Chronic Pain	Chronic Pain after Childhood Cancer	1	
Colorectal Cancer	Colorectal Cancer Following Treatment for Childhood Cancer: Are You at Risk?	78, 139	
Cystectomy	Cystectomy and Childhood Cancer	109	
Dental Health	Dental Health Following Childhood Cancer Treatment	6, 59, 60, 71, 100, 142	
Diet and Physical Activity	Staying Healthy through Diet and Physical Activity	17, 48, 49, 71	
Educational Issues	Educational Issues Following Treatment for Childhood Cancer	1, 14, 18, 25, 43, 58, 115	
Emotional Issues	Emotional Issues after Childhood Cancer	1	
Eye Health	Keeping Your Eyes Healthy after Treatment for Childhood Cancer	57, 99, 110	
Female Health Issues	Female Health Issues after Treatment for Childhood Cancer	7, 54, 83, 84, 111, 123, 124	
Finding Healthcare	Finding and Paying for Healthcare after Treatment for Childhood Cancer	2	
GI Health	Gastrointestinal Health after Childhood Cancer	73, 75, 76, 77, 95, 104, 112	
Growth Hormone Deficiency	Endocrine Problems after Childhood Cancer: Growth Hormone Deficiency	50	
Hearing Loss	Hearing Loss after Treatment for Childhood Cancer	14, 58	
Heart Health	Keeping Your Heart Healthy after Treatment for Childhood Cancer	28, 71	
Hepatitis	Hepatitis after Childhood Cancer	3, 4	
Hyperprolactinemia	Endocrine Problems after Childhood Cancer: Hyperprolactinemia	52	
Hypopituitarism	Endocrine Problems after Childhood Cancer: Hypopituitarism	50, 53, 54, 55	
Introduction to Long- Term Follow-Up	Introduction to Long-Term Follow-Up after Treatment for Childhood, Adolescent, or Young Adult Cancer	1	
Kidney Health	Kidney Health after Childhood Cancer	13, 16, 23, 79, 109, 114	
Limb Sparing Procedures	Limb Sparing Procedures	113	
Liver Health	Liver Health after Childhood Cancer	21, 24, 74, 95	



Health Link - Abbreviated Title	Health Link - Full Title	Associated Guideline Section(s)	
Male Health Issues	Male Health Issues after Treatment for Childhood Cancer	7, 54, 86, 87, 121, 125, 128	
Neurogenic Bladder	Neurogenic Bladder Following Treatment for Childhood Cancer	119	
Osteonecrosis	Osteonecrosis	32, 96	
Osteoradionecrosis	Osteoradionecrosis after Childhood Cancer	61	
Peripheral Neuropathy	Peripheral Neuropathy	15, 35	
Precocious Puberty	Endocrine Problems after Childhood Cancer: Precocious Puberty	51	
Pulmonary Health	Pulmonary Health	9, 29, 70, 101, 130	
Raynaud's Phenomenon	Raynaud's Phenomenon	36	
Reducing Risk of Cancers	Reducing the Risk of Second Cancers	8, 27, 37, 38, 39, 92, 93, 138, 140, 141, 142, 143, 144	
Scoliosis and Kyphosis	Scoliosis and Kyphosis after Treatment for Childhood Cancer	89, 90	
Single Kidney Health	Keeping Your Single Kidney Healthy	13*, 16*, 23*, 79*, 114 (*mononephric patients only)	
Skin Health	Skin Health after Childhood Cancer	39, 40, 98, 144	
Splenic Precautions	Precautions for People Without a Functioning Spleen	72, 103, 131	
Thyroid Problems	Thyroid Problems after Childhood Cancer	53, 62, 63, 64, 65, 132, 134, 135	

### **Spanish Health Links**

Health Link - Abbreviated Title	Health Link – Spanish Title	Associated Guideline Section(s)
Diet and Physical Activity	Manteniéndose Saludable a través de su Dieta y Actividades Físicas	17, 48, 49, 71
Emotional Issues	Asuntos Emocionales Después Del Cáncer Infantil	1
Finding Healthcare	Encontrando y Pagando su Cuidado Medico después del Tratamiento por el Cáncer Infantil	2
Introduction to Long- Term Follow-Up	Introducción al la Transición de Cuidado de Término Largo Después del Tratamiento para el Cáncer de Niños, Adolescentes, o Adultos Jóvenes	1
Reducing Risk of Cancers	Reducir el Riesgo de Cánceres Secundarios	8, 27, 37, 38, 39, 92, 93, 138, 140, 141, 142, 143, 144



Amputation Version 3.0 - 10/08

#### Late Effects after Amputation for Childhood Cancer

Treatment for a childhood bone or soft tissue tumor of the arms or legs may include an amputation as part of the treatment. Sometimes an amputation is needed because of complications, such as an infection. This Health Link will focus on the possible late effects from amputation due to childhood cancer.

#### What are the potential late effects of amputation?

- Skin blisters, redness, or bruising from a poorly fitting prosthesis
- Phantom limb pain (perception of pain coming from the area where the limb used to be)
- Shooting pains, severe cramping, or a burning sensation in the amputated limb
- Skin breakdown and slow wound healing of the remaining limb
- Back or other muscle pain (due to increased use of other muscle groups and limbs to make up for decreased function in the amputated extremity)
- Emotional distress related to change in body image
- Increased energy or effort to do daily activities
- Increased weight gain (due to decreased physical activity)
- Development of diabetes (because of weight gain, lack of physical activity and poor food choices)

#### What are the follow-up recommendations for amputees?

- Keep the residual limb clean and dry
- Check the skin daily for color changes and skin break down
- Wash items that are used in the prosthesis (stump shrinker, elastic garments, stump socks) regularly
- Have an evaluation of the prosthesis fit every 6 months until you are fully grown, then once a year, and any time problems arise
- Work with a physical and occupational therapist to develop a plan for gait training, activities of daily living, and an exercise plan (including range of motion, strength, agility, and balance)
- Have a yearly physical examination
- Maintain a healthy diet and activity level

#### What are the signs that your prosthesis needs the attention of a prosthetist?

- You hear noises of any kind (squeaking, popping, clicking, etc.)
- You break any part of the prosthesis
- You need new supplies



Healthy living after treatment for childhood cancer

Amputation Version 3.0 - 10/08

- You have outgrown the prosthesis
- You have chronic pain while wearing your prosthesis

#### What other issues occur after amputation?

- Dealing with peer pressure and body image change
- Coping with "being different"
- Feeling anxious, unsure, or sad
- Paying for a new prosthesis
- Coping with environments that may or may not be accessible
- Using public transportation (airplane, train, bus, etc.)
- In some cases, living with chronic pain (see related Health Link: Chronic Pain after Childhood Cancer)

#### Where can I get help?

Talk with your healthcare provider regularly to let them know of any difficulties that you may be facing. In addition, the following web sites offer resources for amputees:

- www.amputee-coalition.org/first\_step/firststepv2\_toc.html
   Provides information about "First Step, A Guide for Adjusting to Limb Loss" published by the Amputee Coalition of America.
- www.amputee-coalition.org
   Provides further resources for education, advocacy and peer support for amputees. The first step program above is part of the ACA.

Written by Tori Marchese, PhD, PT, Department of Epidemiology and Cancer Control, St. Jude Children's Research Hospital, Memphis, TN, Rajaram Nagarajan, MD, MPH, Pediatric Hematology/Oncology/BMT, University of Minnesota Cancer Center, Minneapolis, MN, and Tom Baker, CP (certified prosthetist), CFI, Memphis, TN.

Reviewed by Revonda Mosher RN, MSN, CPNP, CPON®, Melissa M. Hudson MD, and Joan Darling PhD.

Reference: Lusardi MM, Nielsen CC, <u>Orthotics and Prosthetics in Rehabilitation</u>, Butterworth-Heinemann, Boston, 2000.



Healthy living after treatment for childhood cancer

Amputation Version 3.0 - 10/08

### Additional health information for childhood cancer survivors is available at <a href="https://www.survivorshipquidelines.org">www.survivorshipquidelines.org</a>

**Note:** Throughout this *Health Links* series, the term "childhood cancer" is used to designate pediatric cancers that may occur during childhood, adolescence, or young adulthood. *Health Links* are designed to provide health information for survivors of pediatric cancer, regardless of whether the cancer occurred during childhood, adolescence, or young adulthood.

#### **Disclaimer and Notice of Proprietary Rights**

Introduction to Late Effects Guidelines and Health Links: The "Long-Term Follow-Up Guidelines for Survivors of Childhood, Adolescent, and Young Adult Cancers" and accompanying "Health Links" were developed by the Children's Oncology Group as a collaborative effort of the Late Effects Committee and Nursing Discipline and are maintained and updated by the Children's Oncology Group's Long-Term Follow-Up Guidelines Core Committee and its associated Task Forces.

To cancer patients (if children, their parents or legal guardians): Please seek the advice of a physician or other qualified health provider with any questions you may have regarding a medical condition and do not rely on the Informational Content. The Children's Oncology Group is a research organization and does not provide individualized medical care or treatment.

To physicians and other healthcare providers: The Informational Content is not intended to replace your independent clinical judgment, medical advice, or to exclude other legitimate criteria for screening, health counseling, or intervention for specific complications of childhood cancer treatment. Neither is the Informational Content intended to exclude other reasonable alternative follow-up procedures. The Informational Content is provided as a courtesy, but not intended as a sole source of guidance in the evaluation of childhood cancer survivors. The Children's Oncology Group recognizes that specific patient care decisions are the prerogative of the patient, family, and healthcare provider.

No endorsement of any specific tests, products, or procedures is made by Informational Content, the Children's Oncology Group, or affiliated party or member of the Children's Oncology Group.

No Claim to Accuracy or Completeness: While the Children's Oncology Group has made every attempt to assure that the Informational Content is accurate and complete as of the date of publication, no warranty or representation, express or implied, is made as to the accuracy, reliability, completeness, relevance, or timeliness of such Informational Content. No Liability on Part of Children's Oncology Group and Related Parties: Agreement to Indemnify and Hold Harmless the Children's Oncology Group and Related Parties: No liability is assumed by the Children's Oncology Group or any affiliated party or member thereof for damage resulting from the use, review, or access of the Informational Content. You agree to the following terms of indemnification: (i) "Indemnified Parties" include authors and contributors to the Informational Content, all officers, directors, representatives, employees, agents, and members of the Children's Oncology Group and affiliated organizations; (ii) by using, reviewing, or accessing the Informational Content, you agree, at your own expense, to indemnify, defend and hold harmless Indemnified Parties from any and all losses, liabilities, or damages (including attorneys' fees and costs) resulting from any and all claims, causes of action, suits, proceedings, or demands related to or arising out of use, review or access of the Informational Content.



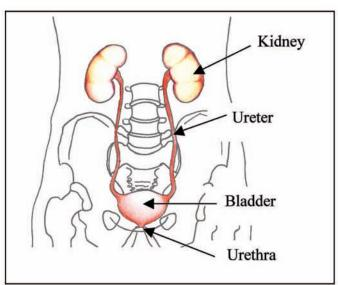
Bladder Health Version 3.0 - 10/08

#### Bladder Health after Childhood Cancer

Certain types of cancer and certain cancer treatments can cause damage to the urinary bladder. The information in this Health Link will help you to recognize signs and symptoms of urinary bladder problems that may occur after treatment with chemotherapy or radiation for childhood cancer.

#### What is the urinary bladder?

The **urinary bladder** is a hollow organ that stores urine. It is located behind the pubic bone. The **kidneys** filter the blood and make urine, which enters the bladder through two tubes called "**ureters**". Urine leaves the bladder through another tube, the **urethra**. In women, the urethra is a short tube that opens just in front of the vagina. In men, it is longer, and passes through the prostate gland and then the penis.



#### What are the risk factors for bladder problems?

- Chemotherapy with cyclophosphamide and/or ifosfamide
- Radiation therapy to the pelvic area

#### What types of bladder problems can occur?

- **Bleeding** into the bladder (hemorrhagic cystitis)
- Scarring (fibrosis) of the bladder
- Bladder cancer

#### What is hemorrhagic cystitis?

Hemorrhagic cystitis is a condition in which bladder irritation results in **blood in the urine**.

#### What are the symptoms of hemorrhagic cystitis?

The urine color may range from **slightly pink to bright red**. Some people may feel like they have to **urinate urgently**, or that they **cannot release all the urine**, but there is



# Health Link Healthy living after treatment for childhood cancer

Bladder Health Version 3.0 - 10/08

usually no pain. Hemorrhagic cystitis may occur off and on for **months to years** after completion of therapy.

#### How is hemorrhagic cystitis diagnosed?

Usually, **blood can be seen in the urine**. Sometimes, the amount of blood in the urine is so small that it is seen only during a **urinalysis** (lab test to examine the urine). When there is blood in the urine, a **urine culture** is usually done to check for infection.

#### What can I do if I have hemorrhagic cystitis?

Usually it is helpful to **drink extra fluids** to flush out the bladder. Avoid **tea**, **coffee**, **cola beverages**, **and other fluids containing caffeine** since they may worsen the sudden urge to urinate. If you have kidney or heart problems, check with your healthcare provider before drinking extra fluid.

#### When should I call my healthcare provider?

Call your healthcare provider any time you see **blood in the urine**. You should also report any **fever**, **pain with urination**, **difficulty urinating**, or the **need to urinate urgently or frequently**, because these are common symptoms of a urinary tract infection or other bladder problems.

#### What is bladder fibrosis?

Bladder fibrosis is **scar tissue in the bladder**. This may build up and cause the bladder wall to thicken. When this happens, the pressure inside the bladder increases. This may affect the bladder's ability to store and empty urine. Over time these changes can lead to damage to the kidneys.

#### What are the symptoms of bladder fibrosis?

Problems may include **difficulty emptying the bladder**, **leakage of urine**, **or blood in the urine**. Sometimes, bladder fibrosis may not cause any symptoms at all.

#### How is bladder fibrosis diagnosed?

**An ultrasound** of the bladder may show **thickening of the bladder wall**. A urologist may also perform a **cystoscopy**, a test that allows the doctor to look directly in the bladder through a thin, lighted tube.



Bladder Health Version 3.0 - 10/08

#### What can I do if I think I have bladder fibrosis?

If you are at risk for bladder fibrosis and have any of the symptoms described above, you should **see a urologist**.

#### When should I call my healthcare provider?

Call your healthcare provider anytime you have **symptoms of bladder fibrosis**, such as difficulty emptying the bladder, leakage of urine, or blood in the urine.

#### What other bladder problems can occur after childhood cancer?

**Bladder cancer** is a type of tumor that can develop in people who have been treated with **cyclophosphamide** or **radiation involving the bladder**. This is a **rare** type of secondary cancer due to treatment.

#### What are the symptoms of bladder cancer?

The most common symptom is **blood in the urine**. There may also be a need to **urinate urgently or frequently**. If the cancer is advanced at the time of diagnosis, **pain over the bladder**, in the genital area, or in the bones may be present.

#### How is bladder cancer diagnosed?

The diagnosis is usually made by doing a cystoscopy to obtain a biopsy of bladder tissue. Sometimes the diagnosis can be made by finding cancer cells in the urine.

#### What can I do if I think I have bladder cancer?

If you are concerned about whether your symptoms may represent bladder cancer, ask for a **referral to a urologist**.

Written by Patricia Shearer MD, MS, Pediatric Hematology/Oncology, Ochsner Clinic, New Orleans, Louisiana; Michael Ritchey, MD, Pediatric Urology Associates, Phoenix, Arizona; Fernando A. Ferrer, MD, Department of Surgery, Connecticut Children's Medical Center, Hartford, Connecticut; and Sheri L. Spunt, MD, Hematology/Oncology, St. Jude Children's Research Hospital, Memphis, Tennessee.

Reviewed by Jill Meredith RN, BSN, OCN®, Melissa M. Hudson MD, and Joan Darling PhD.

Illustrated by Devika Bhatia.



Healthy living after treatment for childhood cancer

Bladder Health Version 3.0 - 10/08

### Additional health information for childhood cancer survivors is available at <a href="https://www.survivorshipguidelines.org">www.survivorshipguidelines.org</a>

**Note:** Throughout this *Health Links* series, the term "childhood cancer" is used to designate pediatric cancers that may occur during childhood, adolescence, or young adulthood. *Health Links* are designed to provide health information for survivors of pediatric cancer, regardless of whether the cancer occurred during childhood, adolescence, or young adulthood.

#### **Disclaimer and Notice of Proprietary Rights**

Introduction to Late Effects Guidelines and Health Links: The "Long-Term Follow-Up Guidelines for Survivors of Childhood, Adolescent, and Young Adult Cancers" and accompanying "Health Links" were developed by the Children's Oncology Group as a collaborative effort of the Late Effects Committee and Nursing Discipline and are maintained and updated by the Children's Oncology Group's Long-Term Follow-Up Guidelines Core Committee and its associated Task Forces.

To cancer patients (if children, their parents or legal guardians): Please seek the advice of a physician or other qualified health provider with any questions you may have regarding a medical condition and do not rely on the Informational Content. The Children's Oncology Group is a research organization and does not provide individualized medical care or treatment.

To physicians and other healthcare providers: The Informational Content is not intended to replace your independent clinical judgment, medical advice, or to exclude other legitimate criteria for screening, health counseling, or intervention for specific complications of childhood cancer treatment. Neither is the Informational Content intended to exclude other reasonable alternative follow-up procedures. The Informational Content is provided as a courtesy, but not intended as a sole source of guidance in the evaluation of childhood cancer survivors. The Children's Oncology Group recognizes that specific patient care decisions are the prerogative of the patient, family, and healthcare provider.

No endorsement of any specific tests, products, or procedures is made by Informational Content, the Children's Oncology Group, or affiliated party or member of the Children's Oncology Group.

No Claim to Accuracy or Completeness: While the Children's Oncology Group has made every attempt to assure that the Informational Content is accurate and complete as of the date of publication, no warranty or representation, express or implied, is made as to the accuracy, reliability, completeness, relevance, or timeliness of such Informational Content.

No Liability on Part of Children's Oncology Group and Related Parties/ Agreement to Indemnify and Hold Harmless the Children's Oncology Group and Related Parties:

No liability is assumed by the Children's Oncology Group or any affiliated party or member thereof for damage resulting from the use, review, or access of the Informational Content.

You agree to the following terms of indemnification: (i) "Indemnified Parties" include authors and contributors to the Informational Content, all officers, directors, representatives, employees, agents, and members of the Children's Oncology Group and affiliated organizations; (ii) by using, reviewing, or accessing the Informational Content, you agree, at your own expense, to indemnify, defend and hold harmless Indemnified Parties from any and all losses, liabilities, or damages (including attorneys' fees and costs) resulting from any and all claims, causes of action, suits, proceedings, or demands related to or arising out of use, review or access of the Informational Content.



Bleomycin Alert Version 3.0 - 10/08

#### **Bleomycin Alert**

The lungs are very important organs that are responsible for supplying oxygen to the body and ridding it of carbon dioxide. Sometimes, treatments given for childhood cancer can cause lung damage. Because you received bleomycin during treatment for childhood cancer, it is important for you to learn about certain lung problems that can sometimes happen after treatment with bleomycin. We also suggest that you read the "Pulmonary Health" Health Link, which contains more information about your lungs and how to keep them healthy.

#### What are the problems that can happen after treatment with bleomycin?

People who received bleomycin during treatment for childhood cancer can sometimes develop lung problems many years after their treatment has been completed. These problems may include:

- Lung inflammation (interstitial pneumonitis)
- Lung scarring (pulmonary fibrosis)
- Breathing problems associated with high levels of oxygen and/or intravenous fluids (acute respiratory distress syndrome)

#### What is interstitial pneumonitis?

Interstitial pneumonitis is inflammation of the thin layer of tissue between the air sacs (alveoli) in the lungs. This inflammation can worsen if a person develops lung infections, such as pneumonia. Interstitial pneumonitis that occurs as a result of therapy with bleomycin sometimes develops after exposure to toxic fumes, tobacco, or high levels of oxygen given over several hours.

#### What is pulmonary fibrosis?

Pulmonary fibrosis is the formation of scar tissue in the small air sacs (alveoli) of the lungs. This scarring makes the lungs stiffer and affects the exchange of oxygen and carbon dioxide in the alveoli. Pulmonary fibrosis may worsen over time and can sometimes lead to early heart failure.

#### What is acute respiratory distress syndrome (ARDS)?

ARDS is a serious condition that occurs when alveoli in the lungs are damaged and can no longer provide oxygen to the body. People who received bleomycin in the past may be at risk for developing ARDS, usually as a result of a combination of high levels of oxygen and large amounts of intravenous fluid given during surgery. However, the risk



Healthy living after treatment for childhood cancer

Bleomycin Alert Version 3.0 - 10/08

of developing ARDS is very low. If you need a medical procedure requiring oxygen or general anesthesia, be sure to tell your surgeon, anesthesiologist, and other healthcare providers that you have received bleomycin in the past for treatment of childhood cancer.

## What are factors that increase the risk of developing lung problems after treatment with bleomycin?

- High total doses of bleomycin (400 units/m<sup>2</sup> or more in all doses combined)
- Radiation to the chest or lungs, or total body irradiation (TBI)
- Treatment with other chemotherapy drugs that can also damage the lungs (see related Health Link: "Pulmonary Health")
- Exposure to high oxygen levels (such as during general anesthesia or SCUBA diving)
- Smoking

### What monitoring is recommended for people who have received bleomycin for treatment of childhood cancer?

- A **yearly medical check-up** is recommended.
- A chest x-ray and pulmonary function tests may show lung problems that are not apparent during a check-up. For this reason, it is helpful to have these tests done at least once (at least 2 years after completing cancer treatment) to find out if there are any problems. Your healthcare provider can decide if further testing is needed based on these results.
- In some cases, your healthcare provider may recommend repeating the chest x-ray and pulmonary function tests if you are scheduled for surgery that requires general anesthesia to check for changes in the lungs that could increase the risk of breathing problems during or after anesthesia.

#### Are there any special precautions I should take?

If you received therapy with bleomycin, you should:

- Avoid SCUBA diving, unless you have had a complete check-up and have been advised by a pulmonologist (lung specialist) that diving is safe. During SCUBA diving, increased underwater pressures and high oxygen levels can damage the lungs.
- Tell your surgeon, anesthesiologist, and other healthcare providers about your medical history before any scheduled procedures that may require oxygen.
- Avoid breathing high concentrations of oxygen whenever possible, especially for long periods of time (such as over several hours). If you require oxygen,



#### Healthy living after treatment for childhood cancer

Bleomycin Alert Version 3.0 - 10/08

monitoring of your oxygen levels can usually be done so that you can receive the lowest oxygen concentration that is necessary.

- Get the pneumococcal (pneumonia) vaccine.
- Get yearly influenza (flu) vaccines.
- Don't smoke. If you currently smoke, talk to your healthcare provider about a program to help you quit.

Written by Margery Schaffer, RN, MSN, CPNP, Department of Hematology/Oncology, The Children's Medical Center, Dayton, Ohio.

Reviewed by Emmett J. Broxson, Jr. MD, Edward Walz MD, Karen Stormer, RN, CNS, CPON®, Melissa M. Hudson MD, Debra Friedman MD, Neyssa Marina MD, and Smita Bhatia MD, MPH.

## Additional health information for childhood cancer survivors is available at <a href="https://www.survivorshipguidelines.org">www.survivorshipguidelines.org</a>

**Note:** Throughout this *Health Links* series, the term "childhood cancer" is used to designate pediatric cancers that may occur during childhood, adolescence, or young adulthood. *Health Links* are designed to provide health information for survivors of pediatric cancer, regardless of whether the cancer occurred during childhood, adolescence, or young adulthood.

#### **Disclaimer and Noice of Proprietary Rights**

Introduction to Late Effects Guidelines and Health Links: The "Long-Term Follow-Up Guidelines for Survivors of Childhood, Adolescent, and Young Adult Cancers" and accompanying "Health Links" were developed by the Children's Oncology Group as a collaborative effort of the Late Effects Committee and Nursing Discipline and are maintained and updated by the Children's Oncology Group's Long-Term Follow-Up Guidelines Core Committee and its associated Task Forces.

For Informational Purposes Only: The information and contents of each document or series of documents made available from by the Children's Oncology Group relating to late effects of cancer treatment and care or containing the title "Long-Term Follow-Up Guidelines for Survivors of Childhood, Adolescent, and Young Adult Cancers" or the title "Health Link", whether available in print or electronic format (including any digital format, e-mail transmission, or download from the website), shall be known hereinafter as "Informational Content". All Informational Content is for informational purposes only. The Informational Content is not intended to substitute for medical advice, medical care, diagnosis or treatment obtained from a physician or health care provider.

To cancer patients (if children, their parents or legal guardians): Please seek the advice of a physician or other qualified health provider with any questions you may have regarding a medical condition and do not rely on the Informational Content. The Children's Oncology Group is a research organization and does not provide individualized medical care or treatment.

To physicians and other healthcare providers: The Informational Content is not intended to replace your independent clinical judgment, medical advice, or to exclude other legitimate criteria for screening, health counseling, or intervention for specific complications of childhood cancer treatment. Neither is the Informational Content intended to exclude other reasonable alternative follow-up procedures. The Informational Content is provided as a courtesy, but not intended as a sole source of guidance in the evaluation of childhood cancer survivors. The Children's Oncology Group recognizes that specific patient care decisions are the prerogative of the patient, family, and healthcare provider.

No endorsement of any specific tests, products, or procedures is made by Informational Content, the Children's Oncology Group, or affiliated party or member of the Children's Oncology Group.

No Claim to Accuracy or Completeness: While the Children's Oncology Group has made every attempt to assure that the Informational Content is accurate and complete as of the date of publication, no warranty or representation, express or implied, is made as to the accuracy, reliability, completeness, relevance, or timeliness of such Informational Content. No Liability on Part of Children's Oncology Group and Related Parties/ Agreement to Indemnify and Hold Harmless the Children's Oncology Group and Related Parties:

No liability is assumed by the Children's Oncology Group or any affiliated party or member thereof for damage resulting from the use, review, or access of the Informational Content. You agree to the following terms of indemnification: (i) "Indemnified Parties" include authors and contributors to the Informational Content, all officers, directors, representatives, employees, agents, and members of the Children's Oncology Group and affiliated organizations; (ii) by using, reviewing, or accessing the Informational Content, you agree, at your own expense, to indemnify, defend and hold harmless Indemnified Parties from any and all losses, liabilities, or damages (including attorneys' fees and costs) resulting from any and all claims, causes of action, suits, proceedings, or demands related to or arising out of use, review or access of the Informational Content.



Healthy living after treatment for childhood cancer

Bone Health Version 3.0 - 10/08

#### **Keeping Your Bones Healthy after Childhood Cancer**

During childhood and into young adulthood, bone formation usually occurs faster than bone loss, causing bones to grow and become heavier (more dense). As a person gets older, the process of bone removal gradually overtakes bone formation, and bones slowly lose strength as part of the normal aging process. However, loss of bone strength may occur at earlier ages in childhood cancer survivors because of certain cancer treatments. Loss of bone strength may result in a condition known as osteoporosis, which is sometimes referred to as "low bone mineral density."

#### Osteoporosis: A Silent Disease

Osteoporosis is a disorder resulting from too little new bone formation or too much bone loss, causing bones to become weak. Most people do not have symptoms, especially in the early stages. However, as bones become weaker, the risk for fractures increases. Osteoporosis may occur in any bone, but most commonly affects the wrists, hips, spine, and leg bones.

#### How is osteoporosis diagnosed?

Although osteoporosis may be suspected based on a patient's symptoms and risk factors, the diagnosis is made by measuring bone density with special x-ray techniques, called DEXA or bone density scans. These scans do not expose patients to large amounts of radiation, and generally take less than 20 minutes to perform.

People who have osteoporosis should discuss treatment options with their healthcare provider. Medications, such as bisphosphonates and calcitonin, are available specifically for the treatment of low bone density. In addition, if you have low levels of male or female hormones, or low levels of growth hormone, you may also benefit from hormone replacement therapy.

#### What are the risk factors for osteoporosis?

Osteoporosis is more common in people with the following characteristics:

- Female (especially after menopause)
- Family history of osteoporosis
- · Caucasian or Asian race
- Small, thin frame
- Older age

The following factors may also increase the risk of osteoporosis:

- Smoking
- Diet low in calcium



Healthy living after treatment for childhood cancer

Bone Health Version 3.0 - 10/08

- · Lack of weight-bearing exercise
- Too much caffeine, alcohol, or soda
- A diet high in salt

#### Additional causes of osteoporosis in people who have had cancer may include:

A history of treatment with:

- Corticosteroids (such as prednisone and dexamethasone)
- Methotrexate
- Radiation to weight-bearing bones (legs, hips, spine)

Conditions resulting from cancer treatment, including:

- Low levels of female or male hormones
- Growth hormone deficiency
- High levels of thyroid hormone
- Chronic graft-versus-host disease requiring prolonged therapy with corticosteroids
- Prolonged periods of inactivity (bed rest)

Other medical treatments, including:

- Certain anticonvulsants (phenytoin and barbiturates)
- Aluminum-containing antacids (such as Maalox® or Amphogel®)
- Medications such as Lupron (used for treatment of early puberty and endometriosis)
- High doses of heparin (used to prevent blood clots), especially with prolonged use
- Cholestyramine (used to control blood cholesterol)

Many of the medications on this list are essential treatments for certain medical conditions. If you are taking any of these medications, do not change your dosage or stop taking your medication without consulting with your healthcare provider.

#### What lowers the risk of osteoporosis?

Fortunately, there are many things you can do to reduce the risk of osteoporosis. Regular weight-bearing exercise (such as brisk walking, dancing, jazzercise and jogging) helps to develop and maintain healthy bones. Bicycling and swimming are excellent exercises for general fitness, but these are NOT weight-bearing exercises, and they do not help to build strong bones. **Exercises that are especially good for bone health include higher-impact weight-bearing activities, such as hopping, jogging and jumping rope. Resistance exercises, such as light weight lifting, also help to build strong bones** and are especially important for bones of the upper



Healthy living after treatment for childhood cancer

Bone Health Version 3.0 - 10/08

body, including the arms and shoulders. If you have problems with your heart, or have painful bones or joints, be sure to discuss your individual health status and cancer treatment history with your healthcare provider before starting any new exercise program.

A diet high in calcium also is important in preventing osteoporosis. Most healthcare professionals recommend 1000-1500 mg a day, which means a diet rich in dairy products (milk, cheese, yogurt) and leafy green vegetables. Talking with a dietitian may help you design a healthy diet. Over- the-counter calcium supplements also may be useful. See Tables 1 and 2 for recommendations for calcium intake. Additional information about calcium-rich diets is available at www.nationaldairycouncil.org.

Vitamin D is needed in order to absorb calcium. Skin makes this vitamin naturally when exposed to sunlight. Many dairy products also contain vitamin D. In general, 200 units of Vitamin D is recommended daily. You should not take more than 800 units of Vitamin D per day. Taking too much vitamin D may be harmful, so it's best to check with your healthcare provider before taking any vitamin D supplements.

#### What screening is recommended?

After reviewing your treatment history and risk factors, your healthcare provider can advise you regarding the need for bone density testing. For those at risk, a baseline bone density scan is recommended for childhood cancer survivors when they enter long-term follow-up (2 or more years after completion of therapy). Follow-up scans may be needed for ongoing monitoring of bone density in some patients.

Table 1: Recommendations for Adequate Dietary Calcium Intake in the United States

Age	Recommended Calcium Intake
1 - 3 years	500 mg per day
	800 mg per day
9 - 18 years	1300 mg per day
19 - 50 years	1000 mg per day
50 - 70+ years	1200 mg per day

(from the Food and Nutritional Board, Institute of Medicine, 1997)



Healthy living after treatment for childhood cancer

Table 2: Common Foods that are Good Sources of Calcium

Food	Serving Size	Calcium Content	Number of servings to equal calcium in 1 cup low-fat milk
Dairy foods			
Whole milk	1 cup (244 g)	246 mg	1.0
Low-fat (1%) milk	1 cup (244 g)	264 mg	1.0
Nonfat milk	1 cup (245 g)	223 mg	1.2
Yogurt, nonfat, fruit variety	6 oz (170 g)	258 mg	1.0
Frozen yogurt, vanilla, soft serve	1/2 cup (72 g)	103 mg	2.6
Cheese	1 1-oz slice (28 g)	202 mg	1.3
Cheese, pasteurized, processed	1 3/4-oz slice (21 g)	144 mg	1.8
Cheese, ricotta, part skim milk	1/2 cup (124 g)	337 mg	0.7
Nondairy foods			
Salmon, sockeye canned, drained, with bones	3 oz (85 g)	203 mg	1.3
Tofu, firm, prepared with calcium sulfate and magnesium chloride	1/2 cup (126 g)	204 mg	1.3
White beans, cooked, boiled	1 cup (179 g)	161 mg	1.6
Broccoli, cooked	1 cup, chopped (156 g)	62 mg	4.3
Collards, cooked, boiled, drained	1 cup, chopped (190 g)	266 mg	1.0
Baked beans, canned	1 cup (253 g)	127 mg	2.1
Tomatoes, canned, stewed	1 cup (255 g)	87 mg	3.0
Foods fortified with calcium			
Calcium-fortified orange juice	1 cup (240 ml)	300 mg	0.9
Selected fortified breakfast cereals	3/4 - 1 cup (30 g)	100 mg	2.6
Instant oatmeal, fortified, plain, prepared with water	1/2 cup (117 g)	65 mg	4.1
English muffin, plain, enriched, with calcium propionate	1 muffin (57 g)	99 mg	2.7
Calcium-fortified soy milk	1 cup (240 ml)	200 – 500 mg	0.5 – 1.3

(from the U.S. Department of Agriculture Research Service, 2005)



#### Healthy living after treatment for childhood cancer

Bone Health Version 3.0 - 10/08

Written by Julie Blatt MD, Division of Pediatric Hematology-Oncology, University of North Carolina, Chapel Hill, NC, and Lillian R. Meacham, MD, Division of Pediatric Endocrinology, Emory University, Children's Healthcare of Atlanta, Atlanta, GA

Reviewed by Charles Sklar MD, Melissa M. Hudson MD, Debra L. Friedman MD, Joan Darling PhD, Wendy Landier CPNP, and Sarah Bottomley MN, RN, CPNP, CPON

## Additional health information for childhood cancer survivors is available at <a href="https://www.survivorshipguidelines.org">www.survivorshipguidelines.org</a>

**Note:** Throughout this *Health Links* series, the term "childhood cancer" is used to designate pediatric cancers that may occur during childhood, adolescence, or young adulthood. *Health Links* are designed to provide health information for survivors of pediatric cancer, regardless of whether the cancer occurred during childhood, adolescence, or young adulthood.

#### **Disclaimer and Notice of Proprietary Rights**

Introduction to Late Effects Guidelines and Health Links: The "Long-Term Follow-Up Guidelines for Survivors of Childhood, Adolescent, and Young Adult Cancers" and accompanying "Health Links" were developed by the Children's Oncology Group as a collaborative effort of the Late Effects Committee and Nursing Discipline.

For Informational Purposes Only: The information and contents of each document or series of documents made available from by the Children's Oncology Group relating to late effects of cancer treatment and care or containing the title "Long-Term Follow-Up Guidelines for Survivors of Childhood, Adolescent, and Young Adult Cancers" or the title "Health Link", whether available in print or electronic format (including any digital format, e-mail transmission, or download from the website), shall be known hereinafter as "Informational Content". All Informational Content is for informational purposes only. The Informational Content is not intended to substitute for medical advice, medical care, diagnosis or treatment obtained from a physician or health care provider.

To cancer patients (if children, their parents or legal guardians): Please seek the advice of a physician or other qualified health provider with any questions you may have regarding a medical condition and do not rely on the Informational Content. The Children's Oncology Group is a research organization and does not provide individualized medical care or treatment.

To physicians and other healthcare providers: The Informational Content is not intended to replace your independent clinical judgment, medical advice, or to exclude other legitimate criteria for screening, health counseling, or intervention for specific complications of childhood cancer treatment. Neither is the Informational Content intended to exclude other reasonable alternative follow-up procedures. The Informational Content is provided as a courtesy, but not intended as a sole source of guidance in the evaluation of childhood cancer survivors. The Children's Oncology Group recognizes that specific patient care decisions are the prerogative of the patient, family, and healthcare provider.

No endorsement of any specific tests, products, or procedures is made by Informational Content, the Children's Oncology Group, or affiliated party or member of the Children's Oncology Group.

No Claim to Accuracy or Completeness: While the Children's Oncology Group has made every attempt to assure that the Informational Content is accurate and complete as of the date of publication, no warranty or representation, express or implied, is made as to the accuracy, reliability, completeness, relevance, or timeliness of such Informational Content. No Liability on Part of Children's Oncology Group and Related Parties/ Agreement to Indennify and Hold Harmless the Children's Oncology Group and Related Parties:

No liability is assumed by the Children's Oncology Group or any affiliated party or member thereof for damage resulting from the use, review, or access of the Informational Content. You agree to the following terms of indemnification: (i) "Indemnified Parties" include authors and contributors to the Informational Content, all officers, directors, representatives, employees, agents, and members of the Children's Oncology Group and affiliated organizations; (ii) by using, reviewing, or accessing the Informational Content, you agree, at your own expense, to indemnify, defend and hold harmless Indemnified Parties from any and all losses, liabilities, or damages (including attorneys' fees and costs) resulting from any and all claims, causes of action, suits, proceedings, or demands related to or arising out of use, review or access of the Informational Content.



Healthy living after treatment for childhood cancer

Breast Cancer Version 3.0 - 10/08

## Breast Cancer Following Treatment for Childhood Cancer: Are You at Risk?

You have successfully been treated for cancer during childhood or adolescence and are now moving forward with your life – so the last thing you want to be reminded about is the risk of developing another cancer during adulthood. For a variety of reasons, the risk of cancer increases for everyone as they age. Depending on the specific treatment you received for childhood cancer, you may be at increased risk for developing breast cancer. It is important to understand that risk, so that you can take steps to protect your health.

#### What are the risk factors?

Several studies have shown that women treated with radiation to the chest for cancer during childhood, adolescence, or young adulthood have an increased risk of developing breast cancer as they get older, compared to women their same age in the general population. The risk of secondary breast cancer is related to the dose of radiation. People treated with higher doses of radiation have the highest risk. Researchers are studying this problem to better understand the risk factors and find ways to prevent secondary breast cancer.

There are other **known risk factors** for developing breast cancer that apply to all women, not just those who have received radiation to the chest.

These additional risk factors include:

- Early menstruation (before the age of 12)
- Late menopause (after age 55)
- Never having a baby or having a first baby after the age of 30
- Having a close relative with breast cancer
- Being overweight
- Having an inactive (sedentary) lifestyle (not getting regular exercise)

Other **possible risk factors** associated with developing breast cancer include:

- High fat diet
- Drinking too much alcohol
- Never breastfeeding
- Smoking
- Birth control pills
- Hormone replacement therapy taken for long periods of time



Healthy living after treatment for childhood cancer

Breast Cancer Version 3.0 - 10/08

#### When is breast cancer likely to occur?

The risk of secondary breast cancer begins to increase between five and nine years following radiation therapy and continues to rise thereafter. This means that if a woman develops breast cancer following chest radiation for childhood/adolescent cancer, it usually happens at a much younger age (usually 30 to 40 years old) than in women who develop primary breast cancer (usually age 50 or older).

#### What can I do to protect my health?

Most women who received radiation therapy to the chest during childhood, adolescence, or young adulthood will **NOT** develop breast cancer. However, if you received radiation to the chest, it's important to understand that the risk **IS** higher for you than it is for women your age who never received radiation. So, the best way for you to protect your health is by taking steps to closely monitor your breasts. That way, if a cancer develops, it will be detected in its earliest stages, when treatment is most effective. It is also important to tell your healthcare provider about your cancer treatment history, including the dose of chest radiation that you received. You should arrange for your healthcare provider to obtain a written summary of your cancer treatment (see related Health Link: "Introduction to Long-Term Follow-Up").

#### What monitoring is recommended?

If you received radiation therapy to the chest at a dose of 20 Gy (2000 cGy/rads) or higher\* during childhood, adolescence, or young adulthood, you should:

- 1. **Perform monthly breast self-examination**. Report any lumps or changes to your healthcare provider right away.
- 2. Have a **clinical breast exam** performed by your healthcare provider at least once a year until you reach age 25 then every 6 months thereafter.
- 3. Have a **yearly mammogram and breast MRI** (magnetic resonance imaging test) starting at age 25 or 8 years after you received radiation (whichever comes last).
- \*Note: If you received total body irradiation (TBI), your TBI dose should be added to this total.

If your healthcare provider is not familiar with these monitoring recommendations for women who have received chest radiation during childhood, adolescence, or young adulthood, we encourage you to share this Health Link with them, and tell them that additional information is also available at <a href="https://www.survivorshipguidelines.org">www.survivorshipguidelines.org</a>.



Breast Cancer Version 3.0 - 10/08

#### What if I had a lower dose of radiation to the chest (or had total body irradiation)?

For those treated with lower doses of radiation therapy to the chest (less than 20 Gy or 2000 cGy/rads), or for those who had total body radiation (TBI), there still may be an increased risk, but the risk is lower compared with those who received 20 Gy or more of radiation. If you received chest radiation at a dose below 20 Gy, or if you received TBI, you should ask your healthcare provider if breast cancer screening should be started earlier for you than for people who never had radiation.

#### Is there anything else I can do to minimize the risk?

The following lifestyle changes may help reduce the risk of developing breast cancer, and will also help you to stay as healthy as possible:

- Eat more fruits and vegetables (at least 5 servings a day are recommended).
- Exercise at least 30 minutes per day on most days of the week.
- If you are overweight, lose excess weight.
- Limit your intake of alcohol to no more than one drink per day.
- If you smoke, quit.
- If you have a baby, try to breastfeed for at least four months.
- If you need hormone replacement therapy or birth control pills, discuss the risks and benefits with your healthcare professional.
- Limit your exposure to potentially harmful chemicals and pesticides. Use protective equipment if you are exposed to chemicals in your workplace.

If you have questions regarding your risk of developing breast cancer, and how you can best protect your health, be sure to discuss this with your healthcare provider.

Written by Melissa Hudson MD, After Completion of Therapy Clinic, St. Jude Children's Research Hospital, Memphis, TN, and Wendy Landier, RN, MSN, CPNP, CPON®, Survivorship Clinic, City of Hope National Medical Center, Duarte, CA. Portions adapted from CCSS Newsletter Winter 2001, used with permission.

Reviewed by Jacqueline Casillas MD, Smita Bhatia MD, MPH, Louis S. Constine MD, Debra Friedman MD, and Fran Wiley RN, MN.



Healthy living after treatment for childhood cancer

Breast Cancer Version 3.0 - 10/08

### Additional health information for childhood cancer survivors is available at <a href="https://www.survivorshipguidelines.org">www.survivorshipguidelines.org</a>

**Note:** Throughout this *Health Links* series, the term "childhood cancer" is used to designate pediatric cancers that may occur during childhood, adolescence, or young adulthood. *Health Links* are designed to provide health information for survivors of pediatric cancer, regardless of whether the cancer occurred during childhood, adolescence, or young adulthood.

#### **Disclaimer and Notice of Proprietary Rights**

Introduction to Late Effects Guidelines and Health Links: The "Long-Term Follow-Up Guidelines for Survivors of Childhood, Adolescent, and Young Adult Cancers" and accompanying "Health Links" were developed by the Children's Oncology Group as a collaborative effort of the Late Effects Committee and Nursing Discipline and are maintained and updated by the Children's Oncology Group's Long-Term Follow-Up Guidelines Core Committee and its associated Task Forces.

For Informational Purposes Only: The information and contents of each document or series of documents made available from by the Children's Oncology Group relating to late effects of cancer treatment and care or containing the title "Long-Term Follow-Up Guidelines for Survivors of Childhood, Adolescent, and Young Adult Cancers" or the title "Health Link", whether available in print or electronic format (including any digital format, e-mail transmission, or download from the website), shall be known hereinafter as "Informational Content". All Informational Content is for informational purposes only. The Informational Content is not intended to substitute for medical advice, medical care, diagnosis or treatment obtained from a physician or health care provider.

To cancer patients (if children, their parents or legal guardians): Please seek the advice of a physician or other qualified health provider with any questions you may have regarding a medical condition and do not rely on the Informational Content. The Children's Oncology Group is a research organization and does not provide individualized medical care or treatment.

To physicians and other healthcare providers: The Informational Content is not intended to replace your independent clinical judgment, medical advice, or to exclude other legitimate criteria for screening, health counseling, or intervention for specific complications of childhood cancer treatment. Neither is the Informational Content intended to exclude other reasonable alternative follow-up procedures. The Informational Content is provided as a courtesy, but not intended as a sole source of guidance in the evaluation of childhood cancer survivors. The Children's Oncology Group recognizes that specific patient care decisions are the prerogative of the patient, family, and healthcare provider.

No endorsement of any specific tests, products, or procedures is made by Informational Content, the Children's Oncology Group, or affiliated party or member of the Children's Oncology Group.

No Claim to Accuracy or Completeness: While the Children's Oncology Group has made every attempt to assure that the Informational Content is accurate and complete as of the date of publication, no warranty or representation, express or implied, is made as to the accuracy, reliability, completeness, relevance, or timeliness of such Informational Content. No Liability on Part of Children's Oncology Group and Related Parties/ Agreement to Indemnify and Hold Harmless the Children's Oncology Group and Related Parties:

No liability is assumed by the Children's Oncology Group or any affiliated party or member thereof for damage resulting from the use, review, or access of the Informational Content. You agree to the following terms of indemnification: (i) "Indemnified Parties" include authors and contributors to the Informational Content, all officers, directors, representatives, employees, agents, and members of the Children's Oncology Group and affiliated organizations; (ii) by using, reviewing, or accessing the Informational Content, you agree, at your own expense, to indemnify, defend and hold harmless Indemnified Parties from any and all losses, liabilities, or damages (including attorneys' fees and costs) resulting from any and all claims, causes of action, suits, proceedings, or demands related to or arising out of use, review or access of the Informational Content.



Cataracts Version 3.0 - 10/08

#### **Cataracts after Treatment for Childhood Cancer**

Childhood cancer treatment sometimes requires the use of medications or radiation that can increase the risk of developing cataracts. Because vision can have a significant impact on daily living, it is important for survivors who received these treatments to have their eyes checked regularly.

#### What is a cataract?

A cataract is clouding of the normally clear lens of the eye. Cataracts often develop slowly, but as the clouding increases, vision can be affected.

#### How does a cataract affect vision?

The eyes are remarkable organs, allowing light to be converted into impulses that are transmitted to the brain, where images are perceived. Light enters the eye through a clear layer of tissue known as the **cornea**. The cornea bends and focuses the light, and sends it through the opening of the eye known as the **pupil**. The pupil controls how much light enters the eye. Behind the pupil is the **lens** of the eye, which focuses the light onto the **retina**, the membrane along the back wall of the eye. The nerve cells in the retina change the light into electrical impulses and send them through the **optic nerve** to the brain, where the image is perceived. When the **lens becomes cloudy due to a** 

**cataract**, the image delivered to the retina becomes blurry.

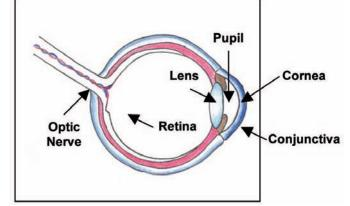
#### What are the symptoms of a cataract?

Common symptoms of cataracts include:

- Painless blurring of vision
- Sensitivity to light and glare
- Double vision in one eye
- Poor night vision
- Fading or yellowing of colors
- The need for frequent changes in prescriptions for glasses or contact lenses

#### What cancer therapies increase the risk of developing cataracts?

- Certain medications, including:
  - Busulfan
  - Corticosteroids, such as prednisone and dexamethasone



Healthy living after treatment for childhood cancer

Cataracts Version 3.0 - 10/08

- **Radiation therapy** to the following areas:
  - Eye and surrounding tissue (orbits)
  - Head or brain (cranial)
  - Total body irradiation (TBI)
- The risk for cataracts increases with:
  - Higher radiation doses
  - Frequent exposure to sunlight
  - The passage of time (the longer off therapy the survivor is)

#### What monitoring is recommended?

- Have an eye examination every year during your regular check-up
- See an eye specialist (ophthalmologist or optometrist) for a full eye evaluation:

#### **Every year** if you had:

- TBI
- High doses (30 Gy or 3000 cGy/rads or higher) of radiation to the head, brain or eyes
- A tumor involving the eye

#### **Every 3 years** if you had:

- Lower doses of radiation

#### How are cataracts treated?

Not all cataracts need treatment. In many cases, an ophthalmologist may monitor the vision closely over many years, and will recommend treatment if and when it becomes necessary. The only treatment for cataracts is surgical removal of the lens and replacement with an artificial lens. Today, cataract surgery is a low-risk procedure that is performed on an outpatient basis and usually is successful in restoring vision.

#### How can I keep my eyes as healthy as possible?

- Wear sunglasses with UV protection when in bright sunlight.
- When participating in sports, be sure to select protective eyewear that is appropriate for the sport. Eyewear worn for sports should be properly fitted by an eye care professional.
- Avoid toys with sharp, protruding or projectile parts.
- Never play with fireworks or sparklers of any kind to avoid accidental injury.



#### Healthy living after treatment for childhood cancer

Cataracts Version 3.0 - 10/08

- Be careful when working with hazardous household chemicals.
- Wear protective eyewear when using a lawnmower, power trimmer, or edger, and when working with dangerous equipment in the workshop.
- If you do experience an eye injury, seek medical attention promptly.

Written by Teresa Sweeney RN, MSN, CPNP, After Completion of Therapy Clinic, St. Jude Children's Research Hospital, Memphis, TN and Wendy Landier, RN, MSN, CPNP, CPON,® Survivorship Clinic, City of Hope National Medical Center, Duarte, CA.

Reviewed by Lisa Bashore MS, RN, CPNP, CPON®, and Joan Darling PhD.

Illustrated by Devika Bhatia.

Additional health information for childhood cancer survivors is available at <a href="https://www.survivorshipguidelines.org">www.survivorshipguidelines.org</a>

**Note:** Throughout this *Health Links* series, the term "childhood cancer" is used to designate pediatric cancers that may occur during childhood, adolescence, or young adulthood. *Health Links* are designed to provide health information for survivors of pediatric cancer, regardless of whether the cancer occurred during childhood, adolescence, or young adulthood.

#### **Disclaimer and Notice of Proprietary Rights**

Introduction to Late Effects Guidelines and Health Links: The "Long-Term Follow-Up Guidelines for Survivors of Childhood, Adolescent, and Young Adult Cancers" and accompanying "Health Links" were developed by the Children's Oncology Group as a collaborative effort of the Late Effects Committee and Nursing Discipline and are maintained and updated by the Children's Oncology Group's Long-Term Follow-Up Guidelines Core Committee and its associated Task Forces. For Informational Purposes Only: The information and contents of each document or series of documents made available from by the Children's Oncology Group relating to late effects of cancer treatment and care or containing the title "Long-Term Follow-Up Guidelines for Survivors of Childhood, Adolescent, and Young Adult Cancers" or the title "Health Link", whether available in print or electronic format (including any digital format, e-mail transmission, or download from the website), shall be known hereinafter as "Informational Content". All Informational Content is for informational purposes only. The Informational Content is not intended to substitute for medical advice, medical care, diagnosis or treatment obtained from a physician or health care provider.

To cancer patients (if children, their parents or legal guardians): Please seek the advice of a physician or other qualified health provider with any questions you may have regarding a medical condition and do not rely on the Informational Content. The Children's Oncology Group is a research organization and does not provide individualized medical care or treatment.

To physicians and other healthcare providers: The Informational Content is not intended to replace your independent clinical judgment, medical advice, or to exclude other legitimate criteria for screening, health counseling, or intervention for specific complications of childhood cancer treatment. Neither is the Informational Content intended to exclude other reasonable alternative follow-up procedures. The Informational Content is provided as a courtesy, but not intended as a sole source of guidance in the evaluation of childhood cancer survivors. The Children's Oncology Group recognizes that specific patient care decisions are the prerogative of the patient, family, and healthcare provider.

No endorsement of any specific tests, products, or procedures is made by Informational Content, the Children's Oncology Group, or affiliated party or member of the Children's Oncology Group.

No Claim to Accuracy or Completeness: While the Children's Oncology Group has made every attempt to assure that the Informational Content is accurate and complete as of the date of publication, no warranty or representation, express or implied, is made as to the accuracy, reliability, completeness, relevance, or timeliness of such Informational Content. No Liability on Part of Children's Oncology Group and Related Parties/ Agreement to Indemnify and Hold Harmless the Children's Oncology Group and Related Parties:

No liability is assumed by the Children's Oncology Group or any affiliated party or member thereof for damage resulting from the use, review, or access of the Informational Content. You agree to the following terms of indemnification: (i) "Indemnified Parties" include authors and contributors to the Informational Content, all officers, directors, representatives, employees, agents, and members of the Children's Oncology Group and affiliated organizations; (ii) by using, reviewing, or accessing the Informational Content, you agree, at your own expense, to indemnify, defend and hold harmless Indemnified Parties from any and all losses, liabilities, or damages (including attorneys' fees and costs) resulting from any and all claims, causes of action, suits, proceedings, or demands related to or arising out of use, review or access of the Informational Content.

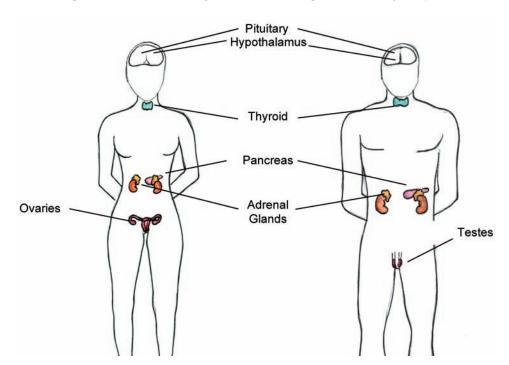


#### Endocrine Problems after Childhood Cancer: Central Adrenal Insufficiency

Some people who were treated for cancer during childhood may develop endocrine (hormone) problems as a result of changes in the function of a complex system of glands known as the endocrine system.

#### What is the endocrine system?

The endocrine system is a group of glands that regulates many body functions including growth, puberty, energy level, urine production, and stress response. Glands of the endocrine system include the pituitary, hypothalamus, thyroid, adrenals, pancreas, ovaries (in females), and testes (in males). The hypothalamus and pituitary are sometimes called the "master glands" because they control many of the other glands in the endocrine system. Unfortunately, some treatments given for childhood cancer can damage the endocrine system, resulting in a variety of problems.



#### What are hormones?

Hormones are chemical messengers that carry information from the endocrine glands through the bloodstream to the body's cells. The endocrine system makes many hormones (such as growth hormone, sex hormones, adrenal and thyroid hormones) that work together to maintain specific bodily functions.



Healthy living after treatment for childhood cancer

Central Adrenal Insufficiency Version 3.0 - 10/08

#### What is central adrenal insufficiency?

Central adrenal insufficiency is caused by a deficiency of the pituitary hormone known as Adrenocorticotropic Hormone (ACTH). The adrenal glands (located on top of the kidneys) are stimulated by ACTH to produce a hormone known as cortisol. If the pituitary gland doesn't make enough ACTH, then cortisol will not be made by the adrenal gland. Cortisol is important for health because it helps to keep the blood sugar at a normal level and helps the body deal with physical stress, such as fevers or injuries.

#### What are the risk factors for central adrenal insufficiency?

- Radiation to the brain, especially in higher doses
- Surgical removal of the pituitary gland

#### What are the symptoms of central adrenal insufficiency?

Under normal circumstances, there may be no symptoms at all, or there may be mild symptoms, such as fatigue, weakness, poor appetite, or dizziness. However, under stressful circumstances, such as fever, infection, surgery, or injury, symptoms may become severe, and may include vomiting, diarrhea, low blood sugar, and dehydration.

#### What screening is recommended?

People who had radiation in a dose of 40 Gy (4000 cGy/rads) or higher to the central area of the brain (hypothalamic-pituitary axis) should have a blood test done to check the cortisol level. This test should be done yearly for at least 15 years since this complication can occur many years after radiation. Anyone who is having symptoms suggestive of central adrenal insufficiency should also have a blood test done to check the cortisol level. This test is usually done first thing in the morning, because the cortisol level varies throughout the day and is usually highest early in the morning. If your morning cortisol level is abnormal, your healthcare provider will probably refer you to an endocrinologist (doctor who specializes in hormone problems). The endocrinologist will do more specific tests to evaluate the problem.

#### How is central adrenal insufficiency treated?

Central adrenal insufficiency is treated with hydrocortisone, a medication that is given by mouth every day on a regular schedule. In times of increased stress, such as illness or surgery, the dose of hydrocortisone is increased and can be administered by injection if necessary. If you have central adrenal insufficiency, you should wear a medical alert bracelet so that in case of an accident or sudden illness, emergency medical workers will be aware of your special health needs.



Central Adrenal Insufficiency Version 3.0 - 10/08

Healthy living after treatment for childhood cancer

Written by Debra Eshelman RN, MSN, CPNP, After the Cancer Experience (ACE) Pediatric and Young Adult Survivor Programs, Children's Medical Center of Dallas and the University of Texas Southwestern Medical Center, Dallas, TX, and Wendy Landier RN, MSN, CPNP, CPON®, Survivorship Clinic, City of Hope National Medical Center, Duarte, CA.

Reviewed by Charles Sklar MD, Smita Bhatia MD, MPH, Melissa M. Hudson MD, and Susan Shaw, RN, MS, PNP.

Illustrated by Devika Bhatia.

Additional health information for childhood cancer survivors is available at <a href="https://www.survivorshipguidelines.org">www.survivorshipguidelines.org</a>

**Note:** Throughout this *Health Links* series, the term "childhood cancer" is used to designate pediatric cancers that may occur during childhood, adolescence, or young adulthood. *Health Links* are designed to provide health information for survivors of pediatric cancer, regardless of whether the cancer occurred during childhood, adolescence, or young adulthood.

#### **Disclaimer and Notice of Proprietary Rights**

Introduction to Late Effects Guidelines and Health Links: The "Long-Term Follow-Up Guidelines for Survivors of Childhood, Adolescent, and Young Adult Cancers" and accompanying "Health Links" were developed by the Children's Oncology Group as a collaborative effort of the Late Effects Committee and Nursing Discipline and are maintained and updated by the Children's Oncology Group's Long-Term Follow-Up Guidelines Core Committee and its associated Task Forces.

For Informational Purposes Only: The information and contents of each document or series of documents made available from by the Children's Oncology Group relating to late effects of cancer treatment and care or containing the title "Long-Term Follow-Up Guidelines for Survivors of Childhood, Adolescent, and Young Adult Cancers" or the title "Health Link", whether available in print or electronic format (including any digital format, e-mail transmission, or download from the website), shall be known hereinafter as "Informational Content". All Informational Content is for informational purposes only. The Informational Content is not intended to substitute for medical advice, medical care, diagnosis or treatment obtained from a physician or health care provider.

To cancer patients (if children, their parents or legal guardians): Please seek the advice of a physician or other qualified health provider with any questions you may have regarding a medical condition and do not rely on the Informational Content. The Children's Oncology Group is a research organization and does not provide individualized medical care or treatment.

To physicians and other healthcare providers: The Informational Content is not intended to replace your independent clinical judgment, medical advice, or to exclude other legitimate criteria for screening, health counseling, or intervention for specific complications of childhood cancer treatment. Neither is the Informational Content intended to exclude other reasonable alternative follow-up procedures. The Informational Content is provided as a courtesy, but not intended as a sole source of guidance in the evaluation of childhood cancer survivors. The Children's Oncology Group recognizes that specific patient care decisions are the prerogative of the patient, family, and healthcare provider.

No endorsement of any specific tests, products, or procedures is made by Informational Content, the Children's Oncology Group, or affiliated party or member of the Children's Oncology Group.

No Claim to Accuracy or Completeness: While the Children's Oncology Group has made every attempt to assure that the Informational Content is accurate and complete as of the date of publication, no warranty or representation, express or implied, is made as to the accuracy, reliability, completeness, relevance, or timeliness of such Informational Content. No Liability on Part of Children's Oncology Group and Related Parties/ Agreement to Indemnify and Hold Harmless the Children's Oncology Group and Related Parties. No liability is assumed by the Children's Oncology Group or any affiliated party or member thereof for damage resulting from the use, review, or access of the Informational Content. You agree to the following terms of indemnification: (i) "Indemnified Parties" include authors and contributors to the Informational Content, all officers, directors, representatives, employees, agents, and members of the Children's Oncology Group and affiliated organizations; (ii) by using, reviewing, or accessing the Informational Content, you agree, at your own expense, to indemnify, defend and hold harmless Indemnified Parties from any and all losses, liabilities, or damages (including attorneys' fees and costs) resulting from any and all claims, causes of action, suits, proceedings, or demands related to or arising out of use, review or access of the Informational Content.





Chronic Pain Version 3.0 - 10/08

#### **Chronic Pain after Childhood Cancer**

#### Pain in cancer survivors

Pain is a common experience during cancer treatment, either from the cancer itself or from the treatment. Usually, after the treatment is finished, there is no more pain. For some people, however, pain continues to be a side effect of either the cancer or its treatment, even when the cancer is in remission and treatment has been completed. For cancer survivors, long-term pain may occur for a variety of reasons, such as damage to bones, joints, or nerves resulting from treatment with radiation, surgery, certain chemotherapy medications, or corticosteroids.

#### What is the difference between acute and chronic pain?

**Acute pain** is generally the result of illness (such as cancer), injury and/or surgery and is usually confined to a limited period of time. Acute pain has a biologic purpose, that is, it tells us that we are hurt or ill, so that we can protect ourselves.

**Chronic pain** lasts after the underlying illness or injury has resolved. Chronic pain is a problem because the longer the pain lasts, the more complicated it might become, particularly in the way it could affect a survivor's quality of life.

#### Pain is very complex

Healthcare providers used to think that the amount of pain a person had was directly related to the extent of physical damage to body tissue. Healthcare providers now know that the pain people feel is affected by many physical, emotional, and cognitive factors that are unique to each individual.

Recent studies involving new technology to study the brain are confirming that many processes are involved in chronic pain. The experience of pain is the result of a complex interchange of information from many different areas of the brain. These studies have also helped us to understand that pain can sometimes persist (even when the original injury has healed) due to changes in the way the body sends and receives pain signals.

Healthcare providers have learned that different people perceive pain in different ways. These differences can be seen in brain imaging studies as individuals rate their pain to the same source of pain, or "stimulus". That is, some people seem to be very sensitive, whereas others may report little pain even with the same stimulus. While you might be



Healthy living after treatment for childhood cancer

Chronic Pain Version 3.0 - 10/08

born with some of these differences, environmental factors tend to play an important role too. Factors such as age, sex, developmental level, family and cultural traditions, prior pain experience, and circumstances surrounding the injury all contribute toward how a cancer survivor might interpret, experience, and cope with pain.

#### Pain and Psychological Health

Psychological factors play a role in the amount of distress that is experienced, or how upsetting the pain might be to each individual. Furthermore, other factors, such as family or work environment, can also affect the ability to cope with pain.

In the case of chronic pain that lasts for months and years, it is possible for cancer survivors to become increasingly depressed if they don't have ways to cope with the pain in a healthy way. Survivors with pain may sometimes become frustrated and angry, especially if pain is preventing them from doing activities that they used to enjoy. If a survivor believes that pain controls his or her life, then they may begin to feel powerless, develop low self-esteem, and avoid taking on challenges and opportunities for growth. Pain can develop into a troublesome cycle. For example, a survivor might stop moving around and doing physical activities because they are afraid of triggering or worsening their pain, but the less active they are, the weaker their muscles become, which can then worsen the pain.

Sometimes, people begin to anticipate the physical sensations of pain in a fearful way. They may withdraw from social or community activities to avoid having to deal with pain in public situations, and they may increasingly isolate themselves. Depression, anxiety, and chronic stress may follow, which than can make the pain worse. This may also lead to physical changes in the body associated with stress, depression, and anxiety, which can lower the pain thresholds.

#### **How is Pain Treated?**

Fortunately, there are ways to manage and cope with chronic pain. Chronic pain can be treated with medicine, without medicine using behavioral treatments (such as relaxation or meditation), or by a combination of the two. Non-medicine treatments can be used along with medications to manage pain during all phases of cancer treatment. Studies of patients suffering from chronic pain show that training in pain-coping skills can help increase self-confidence and reduce distress from pain. Changes in how a person copes with pain and what they believe about their pain may also produce positive changes in behavior, such as increased exercise, improved pacing of activities, better compliance with medication, and increased participation in social activities.



#### Healthy living after treatment for childhood cancer

Chronic Pain Version 3.0 - 10/08

Behavioral skills can be helpful in treating and coping with pain. Specific techniques include relaxation, meditation, guided imagery, distraction, and redirected thinking, as well as changing thoughts and beliefs about pain and what it means. Other effective approaches include support groups, massage, music, and counseling focused on pain management and behavioral modification.

Additional information about chronic pain is available on the following websites:

www.painfoundation.org

www.painandhealth.org

www.ampainsoc.org

Written by Sunita Patel PhD, Clinical Neuropsychologist and Director, Behavioral Research in Pediatrics, City of Hope National Medical Center, Duarte, California.

Reviewed by Scott Hawkins LMSW, Wendy Landier CPNP, and Joan Darling PhD.



Healthy living after treatment for childhood cancer

Chronic Pain Version 3.0 - 10/08

### Additional health information for childhood cancer survivors is available at <a href="https://www.survivorshipguidelines.org">www.survivorshipguidelines.org</a>

**Note:** Throughout this *Health Links* series, the term "childhood cancer" is used to designate pediatric cancers that may occur during childhood, adolescence, or young adulthood. *Health Links* are designed to provide health information for survivors of pediatric cancer, regardless of whether the cancer occurred during childhood, adolescence, or young adulthood.

#### **Disclaimer and Notice of Proprietary Rights**

Introduction to Late Effects Guidelines and Health Links: The "Long-Term Follow-Up Guidelines for Survivors of Childhood, Adolescent, and Young Adult Cancers" and accompanying "Health Links" were developed by the Children's Oncology Group as a collaborative effort of the Late Effects Committee and Nursing Discipline and are maintained and updated by the Children's Oncology Group's Long-Term Follow-Up Guidelines Core Committee and its associated Task Forces.

For Informational Purposes Only: The information and contents of each document or series of documents made available from by the Children's Oncology Group relating to late effects of cancer treatment and care or containing the title "Long-Term Follow-Up Guidelines for Survivors of Childhood, Adolescent, and Young Adult Cancers" or the title "Health Link", whether available in print or electronic format (including any digital format, e-mail transmission, or download from the website), shall be known hereinafter as "Informational Content". All Informational Content is for informational purposes only. The Informational Content is not intended to substitute for medical advice, medical care, diagnosis or treatment obtained from a physician or health care provider.

To cancer patients (if children, their parents or legal guardians): Please seek the advice of a physician or other qualified health provider with any questions you may have regarding a medical condition and do not rely on the Informational Content. The Children's Oncology Group is a research organization and does not provide individualized medical care or treatment.

To physicians and other healthcare providers: The Informational Content is not intended to replace your independent clinical judgment, medical advice, or to exclude other legitimate criteria for screening, health counseling, or intervention for specific complications of childhood cancer treatment. Neither is the Informational Content intended to exclude other reasonable alternative follow-up procedures. The Informational Content is provided as a courtesy, but not intended as a sole source of guidance in the evaluation of childhood cancer survivors. The Children's Oncology Group recognizes that specific patient care decisions are the prerogative of the patient, family, and healthcare provider.

No endorsement of any specific tests, products, or procedures is made by Informational Content, the Children's Oncology Group, or affiliated party or member of the Children's Oncology Group.

No Claim to Accuracy or Completeness: While the Children's Oncology Group has made every attempt to assure that the Informational Content is accurate and complete as of the date of publication, no warranty or representation, express or implied, is made as to the accuracy, reliability, completeness, relevance, or timeliness of such Informational Content.

No Liability on Part of Children's Oncology Group and Related Parties/ Agreement to Indenmify and Hold Harmless the Children's Oncology Group and Related Parties:

No liability is assumed by the Children's Oncology Group or any affiliated party or member thereof for damage resulting from the use, review, or access of the Informational Content. You agree to the following terms of indemnification: (i) "Indemnified Parties" include authors and contributors to the Informational Content, all officers, directors, representatives, employees, agents, and members of the Children's Oncology Group and affiliated organizations; (ii) by using, reviewing, or accessing the Informational Content, you agree, at your own expense, to indemnify, defend and hold harmless Indemnified Parties from any and all losses, liabilities, or damages (including attorneys' fees and costs) resulting from any and all claims, causes of action, suits, proceedings, or demands related to or arising out of use, review or access of the Informational Content.



Healthy living after treatment for childhood cancer

Colorectal Cancer Version 3.0 - 10/08

## Colorectal Cancer Following Treatment for Childhood Cancer: Are You at Risk?

You have successfully been treated for cancer during childhood or adolescence and are now moving forward with your life - so the last thing you want to be reminded about is the risk of developing another cancer during adulthood. For a variety of reasons, the risk of cancer increases for everyone as they age. Depending on the specific treatment you received for childhood cancer, you may be at increased risk for developing colorectal cancer (cancer of the colon or rectum). It is important to understand that risk, so that you can take steps to protect your health.

#### What is colorectal cancer?

Colorectal cancer is a type of cancer that occurs in the colon (large intestine) or the rectum (the last several inches of the large intestine). Colorectal cancer is the second leading cause of cancer deaths in the United States. Many of these deaths happen because the cancers are found too late to be cured. If colorectal cancer is found early enough, it can usually be cured.

#### What are the risk factors?

Several studies have shown that people who were treated with radiation to the abdomen, pelvis, or spine in moderate to high doses during childhood, adolescence, or young adulthood have an increased risk of developing colorectal cancer. It is therefore important for you to obtain your radiation treatment records so that you know how much radiation you received.

Other known risk factors for developing colorectal cancer include:

- Having had colorectal cancer or large intestinal polyps in the past
- Having a close relative (brother, sister, parent or child) who has had colorectal cancer before age 60
- Having ulcerative colitis or Crohn's disease
- Having a hereditary colon cancer syndrome (such as familial adenomatous polyposis)

#### What are the signs of colorectal cancer?

Most colorectal cancers begin as a polyp. A polyp starts as a small, harmless growth in the wall of the colon or rectum. However, as a polyp gets larger, it can develop into a cancer that grows and spreads. During the early stage of colorectal cancer, there are



Healthy living after treatment for childhood cancer

Colorectal Cancer Version 3.0 - 10/08

rarely any outward signs or symptoms to alert you or your healthcare provider that cancer is present. This is why screening is so important. Once the cancer has become more advanced, the following signs may be evident. If you have any of these signs, you should see your healthcare provider immediately:

- Bleeding from your rectum
- Blood in your stool or in the toilet after you have a bowel movement
- A change in the shape of your stool
- Cramping pain in your lower stomach
- A feeling of discomfort or an urge to have a bowel movement when there is no need to have one
- A change in the normal frequency of your bowel movements

Other conditions can cause these same symptoms. You should be evaluated by your healthcare provider to find out the reason for your symptoms.

#### When is colorectal cancer likely to occur?

In the general population, colorectal cancer is most likely to occur between the ages of 50 and 65. In cancer survivors who were treated with abdominal, pelvic, or spinal radiation, it may occur earlier. The risk begins to increase around 10 years after the radiation.

#### What can I do to protect my health?

Most people who received radiation therapy to the abdomen, pelvis, or spine will **NOT** develop colorectal cancer. However, if you received this type of radiation, it is important to understand that the risk **IS** higher for you than it is for other people your age who never received radiation. So, the best way for you to protect your health is by taking steps to closely monitor your colon. That way, if a cancer develops, it can be detected in its earliest stages, when treatment is most effective.

#### What monitoring is recommended?

If you were treated with radiation therapy to the abdomen, pelvis, or spine at doses of 30 Gy (3000 cGy/rads) or higher\* during childhood, adolescence, or young adulthood, you should have a colonoscopy at least every five years, starting at the age of 35, or 10 years after radiation (whichever occurs last).

\*Note: If you received total body irradiation (TBI), your TBI dose should be added to this total.



Colorectal Cancer Version 3.0 - 10/08

#### What is a colonoscopy?

Before you have this test, you will be given a medicine to make you feel relaxed and sleepy. A thin, flexible tube connected to a video camera is then inserted into your rectum and slowly guided into your colon. The doctor is able to examine your entire colon, and any polyps or growths can be removed through the tube during the exam. Colonoscopy may be uncomfortable, but it is usually not painful.

#### What if I had a low dose of radiation to these areas (or had total body irradiation)?

For those treated with lower doses of radiation therapy to the abdomen, pelvis, or spine (less than 30 Gy or 3000 cGy/rads), or for those who had total body radiation, there still may be an increased risk, but there are no scientific studies currently available to confirm this. You should have a discussion with your healthcare provider and make a decision about whether or not monitoring with colonoscopy should be started earlier for you than for people who never had radiation.

#### Is there anything else that I can do to minimize the risk?

Yes, most definitely! Studies have shown that the following lifestyle changes reduce the risk of colorectal cancer and will help you stay as healthy as possible:

#### Eat a variety of healthful foods, with an emphasis on grains, fruits and vegetables

- Eat five or more servings of a variety of vegetables and fruits each day
- Choose whole grains in preference to processed (refined) grains and sugars
- Limit consumption of red meats, especially processed meats (such as hot dogs or bologna) and those high in fat
- Choose foods that maintain a healthy weight

#### Adopt a physically active lifestyle.

- Engage in at least moderate physical activity (such as brisk walking) for 30 minutes or more on five or more days of the week
- Engaging in 45 minutes or more of moderate to vigorous activity (activities such as running, in which you are not able to carry on a conversation without needing to catch your breath) on five or more days per week may further reduce your risk of colon cancer



#### Healthy living after treatment for childhood cancer

Colorectal Cancer Version 3.0 - 10/08

Written by Kevin Oeffinger MD, Division of Pediatrics, Memorial Sloan-Kettering Cancer Center, New York, New York.

Reviewed by Jacqueline Casillas MD, Wendy Landier CPNP, and Joan Darling PhD.

### Additional health information for childhood cancer survivors is available at <a href="https://www.survivorshipquidelines.org">www.survivorshipquidelines.org</a>

**Note:** Throughout this *Health Links* series, the term "childhood cancer" is used to designate pediatric cancers that may occur during childhood, adolescence, or young adulthood. *Health Links* are designed to provide health information for survivors of pediatric cancer, regardless of whether the cancer occurred during childhood, adolescence, or young adulthood.

#### **Disclaimer and Notice of Proprietary Rights**

Introduction to Late Effects Guidelines and Health Links: The "Long-Term Follow-Up Guidelines for Survivors of Childhood, Adolescent, and Young Adult Cancers" and accompanying "Health Links" were developed by the Children's Oncology Group as a collaborative effort of the Late Effects Committee and Nursing Discipline and are maintained and updated by the Children's Oncology Group's Long-Term Follow-Up Guidelines Core Committee and its associated Task Forces. For Informational Purposes Only: The information and contents of each document or series of documents made available from by the Children's Oncology Group relating to late effects of cancer treatment and care or containing the title "Long-Term Follow-Up Guidelines for Survivors of Childhood, Adolescent, and Young Adult Cancers" or the title "Health Link", whether available in print or electronic format (including any digital format, e-mail transmission, or download from the website), shall be known hereinafter as "Informational Content". All Informational Content is for informational purposes only. The Informational Content is not intended to substitute for medical advice, medical care, diagnosis or treatment obtained from a physician or health care provider.

To cancer patients (if children, their parents or legal guardians): Please seek the advice of a physician or other qualified health provider with any questions you may have regarding a medical condition and do not rely on the Informational Content. The Children's Oncology Group is a research organization and does not provide individualized medical care or treatment.

To physicians and other healthcare providers: The Informational Content is not intended to replace your independent clinical judgment, medical advice, or to exclude other legitimate criteria for screening, health counseling, or intervention for specific complications of childhood cancer treatment. Neither is the Informational Content intended to exclude other reasonable alternative follow-up procedures. The Informational Content is provided as a courtesy, but not intended as a sole source of guidance in the evaluation of childhood cancer survivors. The Children's Oncology Group recognizes that specific patient care decisions are the prerogative of the patient, family, and healthcare provider.

No endorsement of any specific tests, products, or procedures is made by Informational Content, the Children's Oncology Group, or affiliated party or member of the Children's Oncology Group.

No Claim to Accuracy or Completeness: While the Children's Oncology Group has made every attempt to assure that the Informational Content is accurate and complete as of the date of publication, no warranty or representation, express or implied, is made as to the accuracy, reliability, completeness, relevance, or timeliness of such Informational Content.

No Liability on Part of Children's Oncology Group and Related Parties/ Agreement to Indenmify and Hold Harmless the Children's Oncology Group and Related Parties:

No liability is assumed by the Children's Oncology Group or any affiliated party or member thereof for damage resulting from the use, review, or access of the Informational Content. You agree to the following terms of indemnification: (i) "Indemnified Parties" include authors and contributors to the Informational Content, all officers, directors, representatives, employees, agents, and members of the Children's Oncology Group and affiliated organizations; (ii) by using, reviewing, or accessing the Informational Content, you agree, at your own expense, to indemnify, defend and hold harmless Indemnified Parties from any and all losses, liabilities, or damages (including attorneys' fees and costs) resulting from any and all claims, causes of action, suits, proceedings, or demands related to or arising out of use, review or access of the Informational Content.





### **Cystectomy and Childhood Cancer**

The information in this Health Link will help you recognize signs and symptoms of urinary bladder problems that may occur after cystectomy.

#### What is a cystectomy?

A **cystectomy** is an operation to remove the urinary bladder.

#### Who needs a cystectomy?

Two groups of cancer survivors may have undergone a cystectomy during their childhood cancer treatment. The first group includes those who had a **cystectomy as part of their cancer treatment**. Successful treatment of rhabdomyosarcoma of the urinary bladder and prostate, Ewing's sarcoma, and other sarcomas in the pelvic area sometimes requires cystectomy. The second group includes people who required a **cystectomy because of treatment complications**, such as hemorrhagic cystitis (bleeding) or bladder fibrosis (scar tissue).

#### How does urine exit the body after a cystectomy?

After the urinary bladder is removed, a new passageway is created so that urine can leave the body. Urine is removed from the kidney in a process called "diversion". There are three main types of diversions, based on whether urine flows from the body spontaneously ("incontinent diversion") or is collected in a reservoir ("continent diversion").

An "incontinent diversion" is usually made through a loop of small intestine that is separated from the rest of the bowel and called an "ileal conduit" or "urostomy". The ileal conduit is connected to the outside of the abdomen by way of an opening called a "stoma". Internally, the ureters empty into the conduit, which then serves as a pipeline for urine to flow directly through the stoma.

There are two types of "continent diversions." The first is the cutaneous continent diversion. This reservoir is made from intestine and is placed within the abdomen in front of the kidneys. The ureters are then connected to this pouch. The appendix or another short piece of small intestine is used to create an extension from this pouch through the abdominal wall to the surface of the skin, often around the belly button. This opening is called a "stoma". This design prevents urine from flowing back into the kidney (reflux) or spilling out onto the skin. Urine collects in the reservoir, and is removed several times a day by insertion of a catheter (tube) into the stoma.



Healthy living after treatment for childhood cancer

Cystectomy Version 3.0 - 10/08

The second type of continent diversion is done by making a new bladder from bowel and is called an **"orthotopic neobladder"**. The neobladder is connected directly to the urethra. Some people with a neobladder are able to urinate naturally, while others may require catheterization to empty the bladder.

#### What problems can occur following cystectomy?

People who have an ileal conduit or ileal pouch may have **leakage of urine** around the stoma. This may lead to **irritation of the skin** and **infection** at the site of the stoma. Scar tissue (**"strictures"**) may form around the ureters or the conduit and block the flow of urine from the kidneys. **Reflux** of urine into the kidney may also occur, which increases the risk of a UTI or kidney stones.

**Incontinence**, or the inability to control passage of urine, may occur after a neobladder is formed. People with this problem may benefit from muscle re-training in order to control urination effectively. If there is persistent leakage of urine, pressure testing of the neobladder and urethra may help decide about treatment.

Bladder surgeries involving portions of the small intestine sometimes causes abnormal levels of chemicals and fats in the blood. These problems may result in **diarrhea**, **kidney stones**, and/or low levels of **Vitamin B12**.

Cystectomy may also increase the risk of **sexual dysfunction** in both men and women. Surgery and medications may be used to treat this complication.

### What can I do if I have a problem following cystectomy?

If you have had a cystectomy, you will need life-long **close follow-up by a urologist**. An enterostomal nurse ("ET nurse") can help by giving advice about skin care, appliance fitting, and supplies. The nurse can also help "troubleshoot" if there are problems with catheterization.

### What monitoring is recommended?

If you had an ileal enterocystoplasty (bladder surgery involving a portion of the small intestine), you should have a yearly blood test to check your Vitamin B12 level starting 5 years after your bladder surgery.



# Health Link Healthy living after treatment for childhood cancer

Cystectomy Version 3.0 - 10/08

#### When should I call my healthcare provider?

Call your healthcare provider whenever you have fever, pain in the midback or side, blood in the urine, or severe irritation of the skin. If you perform self-catheterization and have difficulty inserting the catheter, this is a medical emergency that needs immediate attention. This complication may mean that the pouch has ruptured, or that the pouch will rupture if the reservoir cannot be drained properly. This can result in serious infection from leakage of urine into the abdomen or pelvis. If you have had a cystectomy, contact your healthcare provider immediately if you have vomiting or abdominal pain. These symptoms may indicate a bowel blockage (obstruction) from scar tissue.

Written by Patricia Shearer MD, MS, Pediatric Hematology/Oncology, Ochsner Clinic, New Orleans, Louisiana; Michael Ritchey, MD, Pediatric Urology Associates, Phoenix, Arizona; Fernando A. Ferrer, MD, Department of Surgery, Connecticut Children's Medical Center, Hartford, Connecticut; and Sheri L. Spunt, MD, Hematology/Oncology, St. Jude Children's Research Hospital, Memphis, Tennessee.

Reviewed by Jill Meredith RN, BSN, OCN®, Melissa M. Hudson MD, and Joan Darling PhD



Healthy living after treatment for childhood cancer

Cystectomy Version 3.0 - 10/08

### Additional health information for childhood cancer survivors is available at <a href="https://www.survivorshipguidelines.org">www.survivorshipguidelines.org</a>

**Note:** Throughout this *Health Links* series, the term "childhood cancer" is used to designate pediatric cancers that may occur during childhood, adolescence, or young adulthood. *Health Links* are designed to provide health information for survivors of pediatric cancer, regardless of whether the cancer occurred during childhood, adolescence, or young adulthood.

#### **Disclaimer and Notice of Proprietary Rights**

Introduction to Late Effects Guidelines and Health Links: The "Long-Term Follow-Up Guidelines for Survivors of Childhood, Adolescent, and Young Adult Cancers" and accompanying "Health Links" were developed by the Children's Oncology Group as a collaborative effort of the Late Effects Committee and Nursing Discipline and are maintained and updated by the Children's Oncology Group's Long-Term Follow-Up Guidelines Core Committee and its associated Task Forces. For Informational Purposes Only: The information and contents of each document or series of documents made available from by the Children's Oncology Group relating to late effects of cancer treatment and care or containing the title "Long-Term Follow-Up Guidelines for Survivors of Childhood, Adolescent, and Young Adult Cancers" or the title "Health Link", whether available in print or electronic format (including any digital format, e-mail transmission, or download from the website), shall be known hereinafter as "Informational Content". All Informational Content is for informational purposes only. The Informational Content is not intended to substitute for medical advice, medical care, diagnosis or treatment obtained from a physician or health care provider.

To cancer patients (if children, their parents or legal guardians): Please seek the advice of a physician or other qualified health provider with any questions you may have regarding a medical condition and do not rely on the Informational Content. The Children's Oncology Group is a research organization and does not provide individualized medical care or treatment.

To physicians and other healthcare providers: The Informational Content is not intended to replace your independent clinical judgment, medical advice, or to exclude other legitimate criteria for screening, health counseling, or intervention for specific complications of childhood cancer treatment. Neither is the Informational Content intended to exclude other reasonable alternative follow-up procedures. The Informational Content is provided as a courtesy, but not intended as a sole source of guidance in the evaluation of childhood cancer survivors. The Children's Oncology Group recognizes that specific patient care decisions are the prerogative of the patient, family, and healthcare provider.

No endorsement of any specific tests, products, or procedures is made by Informational Content, the Children's Oncology Group, or affiliated party or member of the Children's Oncology Group.

No Claim to Accuracy or Completeness: While the Children's Oncology Group has made every attempt to assure that the Informational Content is accurate and complete as of the date of publication, no warranty or representation, express or implied, is made as to the accuracy, reliability, completeness, relevance, or timeliness of such Informational Content. No Liability on Part of Children's Oncology Group and Related Parties: Agreement to Indemnify and Hold Harmless the Children's Oncology Group and Related Parties: No liability is assumed by the Children's Oncology Group or any affiliated party or member thereof for damage resulting from the use, review, or access of the Informational Content. You agree to the following terms of indemnification: (i) "Indemnified Parties" include authors and contributors to the Informational Content, all officers, directors, representatives, employees, agents, and members of the Children's Oncology Group and affiliated organizations; (ii) by using, reviewing, or accessing the Informational Content, you agree, at your own expense, to indemnify, defend and hold harmless Indemnified Parties from any and all losses, liabilities, or damages (including attorneys' fees and costs) resulting from any and all claims, causes of action, suits, proceedings, or demands related to or arising out of use, review or access of the Informational Content.

Proprietary Rights: The Informational Content is subject to protection under the copyright law and other intellectual property law in the United States and worldwide. The Children's Oncology Group retains excursive copyright and other right, title, and interest to the Informational Content and claims all intellectual property rights available under law. You hereby agree to help the Children's Oncology Group secure all copyright and intellectual property rights for the benefit of the Children's Oncology Group by taking additional action at a later time, action which could include signing consents and legal documents and limiting dissemination or reproduction of Informational Content.



Dental Health Version 3.0 - 10/08

# Dental Health Following Childhood Cancer Treatment

Treatment for cancer during childhood often increases the risk for dental problems. As a childhood cancer survivor, it is important for you to understand the reasons why dental care is especially important for maintaining your health.

#### What are the risk factors for dental problems after childhood cancer treatment?

- **Treatment with chemotherapy** before your permanent teeth were fully formed, especially if you were younger than 5 years old at the time of your treatment.
- Radiation that included the mouth and/or salivary glands
- **Treatment with azathioprine** (sometimes given to patients receiving a hematopoietic cell transplant [HCT])
- Chronic graft-versus-host disease (cGVHD) associated with HCT

#### What dental problems can occur following treatment for cancer in childhood?

- Problems that may be a result of <u>chemotherapy or HCT</u> during childhood include:
  - Increased risk for cavities
  - Shortening or thinning of the roots of the teeth
  - Absence of teeth or roots
  - Problems with development of tooth enamel resulting in white or discolored patches on the teeth, grooves and pits in the teeth, and/or easy staining of the teeth

Because teeth develop slowly, these problems are more likely to develop in people who received chemotherapy over a long period of time (several years) during childhood.

- **Problems that may be a result of <u>radiation</u>** to the mouth and/or salivary glands include:
  - Increased risk for cavities
  - Shortening or thinning of the roots of the teeth
  - Absence of teeth or roots
  - Abnormal development of tooth enamel resulting in white or discolored patches on the teeth, grooves and pits in the teeth, and/or easy staining of the teeth
  - Small teeth



Healthy living after treatment for childhood cancer

Dental Health Version 3.0 - 10/08

- Early loss of teeth
- Baby teeth not falling out
- Problems with tooth development or delayed eruption of permanent teeth
- Increased risk of tooth sensitivity to hot and cold sensation
- Xerostomia (dry mouth due to decreased production of saliva)
- Alteration in taste
- Trismus (limited ability to fully open the mouth)
- Temporomandibular joint dysfunction (causing pain in front of the ears)
- Malocclusion (bite problem, such as overbite or underbite)
- Abnormal growth of bones of the face and neck
- Periodontal (gum) disease
- Osteoradionecrosis (problem with healing of the jawbone after dental surgery or extraction of teeth) (see related Health Link: "Osteoradionecrosis")

#### What can be done for these problems?

Taking care of teeth and gums is always important, and it is even more important if you have had radiation or chemotherapy at a young age. If your gums are not healthy, they can shrink away from your teeth, causing infection in the bone supporting the roots. This bone can dissolve away slowly, causing the teeth to become loose. This condition is called **periodontitis** (inflammation surrounding a tooth). Periodontitis can be prevented by proper brushing of your teeth and gums and by flossing between your teeth at least once a day. Taking good care of your teeth and gums, combined with routine visits to your dentist, can prevent the development of cavities and gum disease.

If your permanent teeth do not develop normally, you may need caps or crowns in order to improve your smile and the function of your teeth. Sometimes reconstructive surgery is needed to correct poor bone growth of the face or jaw. Radiation can sometimes make it difficult to open your mouth fully (trismus), or cause some scarring and hardening of the jaw muscles (fibrosis). Stretching exercises for the jaw may reduce fibrosis and improve your ability to open your mouth. Your dentist will be able to instruct you or refer you to occupational therapy to learn these exercises. If you have crooked or small teeth, this may be improved by bonding (applying a thin coating of plastic material on the front surface of the teeth to cover any flaws). If braces are needed, your dentist will do a panorex x-ray of the teeth to see if the teeth, roots and supporting bone are strong enough for braces. If you had high doses of radiation to the face or mouth and you require dental surgery, you may be at increased risk of developing a bone-healing problem (osteoradionecrosis) after the surgery. Your dentist should discuss this potential problem with a radiation oncologist before any dental surgery. If



#### Healthy living after treatment for childhood cancer

Dental Health Version 3.0 - 10/08

you had an allogeneic bone marrow or stem cell transplant (from a donor other than yourself), it is important to let your dentist know, so that the dentist can check for changes indicating chronic graft-versus-host disease.

#### What is xerostomia and what should I do if I have it?

Dry mouth, also called "xerostomia" can occur after radiation to the head or neck. Other problems related to xerostomia include persistent sore throat, burning sensation in the mouth and gums, problems speaking, difficulty swallowing, hoarseness, or dry nasal passages. Dryness of the mouth is a result of decreased saliva and/or thickening of the saliva, and can lead to the development of cavities. This usually happens only with radiation doses of 40 Gy (4000 cGy/rads) or higher to the mouth and/or salivary glands.

Drinking liquids frequently and the use of artificial saliva can help relieve the symptoms of xerostomia. Sugar-free candy stimulates salvia production. Proper brushing habits are very important for people with xerostomia, as is limiting the intake of candy and other sweets. Your dentist may recommend application of a fluoride gel to your teeth at least once a day. The fluoride acts on the enamel of your teeth to make it more resistant to decay. Ask your dentist about whether you should use daily fluoride.

#### Should I take any special precautions when having dental work done?

Always let your dentist know if you have the following health conditions:

- Shunt (surgical placement of a tube to drain fluid from the brain)
- Limb salvage procedure (replacement of bone with a metal rod or bone graft)
- Leaky or scarred heart valve (this sometimes happens after radiation to the chest)
- **Splenectomy** (surgical removal of the spleen)
- High doses of radiation to the spleen (40 Gy-4000 cGy/rads or more)
- Currently active chronic graft-versus-host disease (cGVHD) following hematopoietic cell transplant

In any of these situations, bacteria that normally enter the bloodstream during dental work may increase the risk of serious infections. As a precaution against infection, if you have any of these conditions, antibiotics may be needed before any dental work is done.

When dental work is planned, ask your dentist if you need to take antiobiotics before the procedure. (Also see the following related Health Links: "Splenic Precautions," "Limb Salvage after Bone Cancer," and "Heart Problems Following Treatment for Childhood Cancer").



#### What is the risk of developing oral cancer?

People who have had radiation to the head and neck during childhood, or who have cGVHD after bone marrow or stem cell transplant, may be at increased risk for oral cancers. Using tobacco in any form or using alcohol in combination with smoking greatly increases this risk. Your dentist should perform an oral cancer screening exam during each visit.

If you notice any of the following, notify your dentist immediately:

- A sore that does not heal or that bleeds easily
- A change in the color of your mouth tissues
- A lump, thickening or rough spot in the mouth
- Pain, tenderness or numbness anywhere in the mouth or on the lips

Most of the time, these symptoms do not indicate any problem, but a dentist can tell if they are the sign of a serious problem.

#### What should I do to keep my teeth and mouth as healthy as possible?

Follow these recommendations (unless your dentist recommends otherwise):

- See your dentist regularly at least every six months. Make sure that your
  dentist knows your health history and the treatment you received. (Ask your
  oncologist for a summary of your treatment). Be sure that your visit includes an
  oral cancer screening, and be sure to notify your dentist if you notice any warning
  signs of oral cancer.
- Have a panorex x-ray done before dental/orthodontic procedures to evaluate the root development of your teeth and determine if any modifications need to be made to your dental treatment plan.
- Brush your teeth at least twice a day.
  - Use a fluoride-containing toothpaste to help prevent tooth decay.
  - Place your brush at a slight angle toward the gum when brushing along the gum line.
  - Use a soft-bristle toothbrush, as recommended by your dentist.
  - Clean all surfaces of the teeth.
  - Brush your tongue to remove bacteria that can cause bad breath



Healthy living after treatment for childhood cancer

Dental Health Version 3.0 - 10/08

- Floss your teeth once or twice a day
  - Floss carefully between teeth because brushing alone does not remove plaque between teeth.
  - Use a gentle touch to avoid injury to gums.
  - It is normal to have a small amount of bleeding when flossing, but if the bleeding increases or your gums are red and puffy, this may be a sign of infection and you should notify your dentist.
- Use antibacterial, alcohol-free fluoride mouth rinses (your dentist can recommend the best ones for you).
- **Drink liquids frequently and/or use artificial saliva** (available at most pharmacies without a prescription).
- Apply fluoride frequently. Your dentist may recommend a daily fluoride rinse or gel that you can use at home after brushing, in addition to the special fluoride application you may receive at your regular dental cleanings.
- Limit sweets and carbohydrate-rich foods.
- Do not use tobacco products and use alcohol only in moderation (check with your healthcare provider to see if you should drink alcohol at all, since alcohol may increase other problems following childhood cancer treatment).
- Notify your dentist immediately if you develop any signs of infection in your mouth or gums, such as redness, tenderness, excessive bleeding of gums, painful teeth, and/or increased areas of sensitivity.

**For more information** about dental health issues following childhood cancer treatment:

- American Dental Association website (click on "Oral Health Topics")
   www.ada.org
- Patient Centers website (click on "Head and Neck")
   <a href="http://www.patientcenters.com/survivors/news/reading.html">http://www.patientcenters.com/survivors/news/reading.html</a>



#### Healthy living after treatment for childhood cancer

Dental Health Version 3.0 - 10/08

Adapted by Debbie Lafond, MS, RNCS, PNP, CPON®, Children's National Medical Center, Washington, D.C., from "Save Your Smile" by Melissa Hudson MD, St Jude Children's Research Hospital, After Completion of Therapy (ACT) Clinic, used with permission.

Reviewed by Man Wai Ng, DDS, Revonda Mosher, MS, CPNP, CPON®, Joan Darling PhD, Louis S. Constine MD, Smita Bhatia MD, MPH, and Lisa Bashore MS, RN, CPNP, CPON®.

## Additional health information for childhood cancer survivors is available at <a href="https://www.survivorshipquidelines.org">www.survivorshipquidelines.org</a>

**Note:** Throughout this *Health Links* series, the term "childhood cancer" is used to designate pediatric cancers that may occur during childhood, adolescence, or young adulthood. *Health Links* are designed to provide health information for survivors of pediatric cancer, regardless of whether the cancer occurred during childhood, adolescence, or young adulthood.

#### **Disclaimer and Notice of Proprietary Rights**

Introduction to Late Effects Guidelines and Health Links: The "Long-Term Follow-Up Guidelines for Survivors of Childhood, Adolescent, and Young Adult Cancers" and accompanying "Health Links" were developed by the Children's Oncology Group as a collaborative effort of the Late Effects Committee and Nursing Discipline.

For Informational Purposes Only: The information and contents of each document or series of documents made available from by the Children's Oncology Group relating to late effects of cancer treatment and care or containing the title "Long-Term Follow-Up Guidelines for Survivors of Childhood, Adolescent, and Young Adult Cancers" or the title "Health Link", whether available in print or electronic format (including any digital format, e-mail transmission, or download from the website), shall be known hereinafter as "Informational Content". All Informational Content is for informational purposes only. The Informational Content is not intended to substitute for medical advice, medical care, diagnosis or treatment obtained from a physician or health care provider.

To cancer patients (if children, their parents or legal guardians): Please seek the advice of a physician or other qualified health provider with any questions you may have regarding a medical condition and do not rely on the Informational Content. The Children's Oncology Group is a research organization and does not provide individualized medical care or treatment.

To physicians and other healthcare providers: The Informational Content is not intended to replace your independent clinical judgment, medical advice, or to exclude other legitimate criteria for screening, health counseling, or intervention for specific complications of childhood cancer treatment. Neither is the Informational Content intended to exclude other reasonable alternative follow-up procedures. The Informational Content is provided as a courtesy, but not intended as a sole source of guidance in the evaluation of childhood cancer survivors. The Children's Oncology Group recognizes that specific patient care decisions are the prerogative of the patient, family, and healthcare provider.

No endorsement of any specific tests, products, or procedures is made by Informational Content, the Children's Oncology Group, or affiliated party or member of the Children's Oncology Group.

No Claim to Accuracy or Completeness: While the Children's Oncology Group has made every attempt to assure that the Informational Content is accurate and complete as of the date of publication, no warranty or representation, express or implied, is made as to the accuracy, reliability, completeness, relevance, or timeliness of such Informational Content. No Liability on Part of Children's Oncology Group and Related Parties/ Agreement to Indemnify and Hold Harmless the Children's Oncology Group and Related Parties:

No liability is assumed by the Children's Oncology Group or any affiliated party or member thereof for damage resulting from the use, review, or access of the Informational Content. You agree to the following terms of indemnification: (i) "Indemnified Parties" include authors and contributors to the Informational Content, all officers, directors, representatives, employees, agents, and members of the Children's Oncology Group and affiliated organizations; (ii) by using, reviewing, or accessing the Informational Content, you agree, at your own expense, to indemnify, defend and hold harmless Indemnified Parties from any and all losses, liabilities, or damages (including attorneys' fees and costs) resulting from any and all claims, causes of action, suits, proceedings, or demands related to or arising out of use, review or access of the Informational Content.

**Proprietary Rights:** The Informational Content is subject to protection under the copyright law and other intellectual property law in the United States and worldwide. The Children's Oncology Group retains excursive copyright and other right, title, and interest to the Informational Content and claims all intellectual property rights available under law. You hereby agree to help the Children's Oncology Group secure all copyright and intellectual property rights for the benefit of the Children's Oncology Group by taking additional action at a later time, action which could include signing consents and legal documents and limiting dissemination or reproduction of Informational Content.



Diet and Physical Activity Version 3.0 - 10/08

### Staying Healthy through Diet and Physical Activity

Good nutrition and regular exercise offer many benefits to childhood cancer survivors. These include:

- Promoting healing of tissues and organs damaged by cancer and its treatment
- Building strength and endurance
- Reducing the risk of certain types of adult cancers and other diseases
- Decreasing stress and providing a feeling of well-being

#### Impact of Childhood Cancer on Nutrition and Physical Activity

The effects of childhood cancer on nutrition and physical activity will be different for each survivor. Cancer affects nutrition in a number of ways. Some survivors may have difficulty gaining weight, while others may have problems with gaining too much weight. Physical activity is an important factor in maintaining a healthy body weight. There are many factors that can influence a survivor's ability to be physically active; however, childhood cancer and its treatment should not be used as an excuse for not eating a healthy diet or staying physically active. Many survivors, just like many people who have never experienced cancer, have poor health habits. Now is a good time to begin making healthy choices about diet and exercise. These choices can have a positive effect on your health for many years to come.

#### **Developing a Healthy Nutrition Plan**

Suggestions for a healthy diet include:

- Choose a variety of foods from all the food groups.
  Use the "Steps to a Healthier You" interactive
  customized guide at <a href="www.mypyramid.gov">www.mypyramid.gov</a> to help
  develop a well-balanced diet and activity plan.
- Eat five or more servings a day of fruits and vegetables, including citrus fruits and dark-green and deep-yellow vegetables.
- When drinking juice, choose 100% fruit or vegetable juice, and limit to about 4 ounces per day.
- Eat plenty of high-fiber foods, such as whole grain breads, rice, pasta and cereals
- Limit refined carbohydrates, including pastries, sweetened cereals, soft drinks and sugars.
- Decrease the amount of fat in your meals by baking, broiling or boiling foods.





Healthy living after treatment for childhood cancer

Diet and Physical Activity Version 3.0 - 10/08

- Limit intake of red meat and substitute fish, poultry, or beans. When you eat meat, select leaner and smaller portions.
- Limit fried and high-fat foods, such as french fries, snack chips, cheeseburgers, and pizza.
- Choose low-fat milk and dairy products.
- Avoid salt-cured, smoked, charbroiled, and pickled foods.
- Adults should limit alcoholic drinks to less than two a day for men and one for women.

If you need to lose weight, consult with your health care team and a nutritionist to develop a nutrition plan. Herbal or dietary supplements should be discussed to determine if they are truly healthy. There are several questions you should ask yourself to make sure your nutrition plan will be effective.

- Do you have a realistic, achievable weight goal?
- Does your plan include foods that you will enjoy eating for the rest of your life, not just a few weeks or months?
- Does your plan include a variety of foods?
- Are foods on your plan easily available at your supermarket?
- Does your plan fit into your lifestyle, daily schedule and budget?
- Does your plan include lifestyle changes that will help you maintain your weight loss?

#### **Developing a Healthy Exercise Plan**

Check with your healthcare team before starting an exercise plan or taking part in new sports and recreational activities. Your healthcare provider can make you aware of the activities that you can safely take part in and those you should avoid.

When choosing an exercise plan, ask yourself these questions:

- Do you have reasonable goals based on your present strength and endurance?
- Is the activity safe for you to perform?
- Does the plan fit into your lifestyle and schedule?
- Does the activity require special equipment or protective gear and will your budget cover the expense?
- Do you need to make changes in the sport or activity based on a special need?
- Do you enjoy doing the sport or activity?

Here are a few helpful suggestions when implementing your exercise plan:

• Start out slow. Don't try activities that are too strenuous or put you at risk for muscle strain.



Healthy living after treatment for childhood cancer

Diet and Physical Activity Version 3.0 - 10/08

- Begin your exercise plan with a warm-up program and end with a cool-down activity, such as stretching and slow easy movements.
- Use correct posture when exercising.
- Exercise until you are tired, but not in pain.
- Identify the muscles you want to strengthen and choose exercises that work on those muscles.
- Alternate exercises to work different muscles and different parts of your body.
- To avoid injury, use the right equipment and shoes.
- Avoid running, jogging, or aerobic dancing on hard surfaces such as asphalt or concrete.
- Increase your workout by no more than 10 percent per week.

The American Cancer Society Institute recommends having a physicially active lifestyle. Adults should engage in at least moderate physical activity (brisk walking, bicycling, vacuuming, gardening) for at least 30 minutes per day on 5 or more days of the week: 45 to 60 minutes is perferable. If you don't have the time for an activity session all at once, break it up into three shorter sessions of 10 to 15 minutes each. Children and adolescents should engage in at least 60 minutes per day of moderate to vigorous physical activity (running, aerobics, heavy yard work) at least 5 days per week. Here are some practical suggestions to try to work physical activity into your daily schedule.

- Park a good distance from your place of work and walk the extra distance each day.
- Set aside 30 minutes a day to take a brisk walk.
- Take the stairs instead of the elevator.
- If you have a sit-down job, get up and stretch your muscles every hour and take a walk during your lunch or break.
- Ride a bike to work or for running errands.
- If you have a dog, take him/her on a brisk walk every day.
- Plant a garden, wash your car, mow the lawn, paint furniture, clean out the garage and catch up on all those chores you have been meaning to do – instead of watching TV or playing on the computer.
- Watch TV or read the newspaper while on a stationary bike or treadmill.
- Plan active family outings, instead of attending a movie.
- Exercise with a friend you enjoy spending time with.
- Join a sports team.



Healthy living after treatment for childhood cancer

Diet and Physical Activity Version 3.0 - 10/08

#### Physical Activity for Survivors with Special Needs

Survivors who have special needs can take part in most activities, but the help of a physical or occupational therapist may be needed to adapt the activity for success. A social worker may be able to help find insurance coverage or other resources for special equipment. Specialized programs for individuals with special needs, organizations and other resources are often available through your healthcare center, in your local community, and at <a href="https://www.ncpad.org">www.ncpad.org</a>.

Adapted by Sharon Frierdich, RN, MS, CPNP, Pediatric Hematology/Oncology, University of Wisconsin Children's Hospital, Madison, WI, from "Staying Physically Healthy, Play Safely, Play Well," St. Jude Children's Research Hospital, used with permission.

Reviewed by Kevin Oeffinger MD, Missy Layfield, Octavio Zavala, and Marcia Leonard RN, PNP.

## Additional health information for childhood cancer survivors is available at <a href="https://www.survivorshipguidelines.org">www.survivorshipguidelines.org</a>

**Note:** Throughout this *Health Links* series, the term "childhood cancer" is used to designate pediatric cancers that may occur during childhood, adolescence, or young adulthood. *Health Links* are designed to provide health information for survivors of pediatric cancer, regardless of whether the cancer occurred during childhood, adolescence, or young adulthood.

#### **Disclaimer and Notice of Proprietary Rights**

Introduction to Late Effects Guidelines and Health Links: The "Long-Term Follow-Up Guidelines for Survivors of Childhood, Adolescent, and Young Adult Cancers" and accompanying "Health Links" were developed by the Children's Oncology Group as a collaborative effort of the Late Effects Committee and Nursing Discipline and are maintained and updated by the Children's Oncology Group's Long-Term Follow-Up Guidelines Core Committee and its associated Task Forces.

For Informational Purposes Only: The information and contents of each document or series of documents made available from by the Children's Oncology Group relating to late effects of cancer treatment and care or containing the title "Long-Term Follow-Up Guidelines for Survivors of Childhood, Adolescent, and Young Adult Cancers" or the title "Health Link", whether available in print or electronic format (including any digital format, e-mail transmission, or download from the website), shall be known hereinafter as "Informational Content". All Informational Content is for informational purposes only. The Informational Content is not intended to substitute for medical advice, medical care, diagnosis or treatment obtained from a physician or health care provider.

To cancer patients (if children, their parents or legal guardians): Please seek the advice of a physician or other qualified health provider with any questions you may have regarding a medical condition and do not rely on the Informational Content. The Children's Oncology Group is a research organization and does not provide individualized medical care or treatment

To physicians and other healthcare providers: The Informational Content is not intended to replace your independent clinical judgment, medical advice, or to exclude other legitimate criteria for screening, health counseling, or intervention for specific complications of childhood cancer treatment. Neither is the Informational Content intended to exclude other reasonable alternative follow-up procedures. The Informational Content is provided as a courtesy, but not intended as a sole source of guidance in the evaluation of childhood cancer survivors. The Children's Oncology Group recognizes that specific patient care decisions are the prerogative of the patient, family, and healthcare provider.

No endorsement of any specific tests, products, or procedures is made by Informational Content, the Children's Oncology Group, or affiliated party or member of the Children's Oncology Group.

No Claim to Accuracy or Completeness: While the Children's Oncology Group has made every attempt to assure that the Informational Content is accurate and complete as of the date of publication, no warranty or representation, express or implied, is made as to the accuracy, reliability, completeness, relevance, or timeliness of such Informational Content. No Liability on Part of Children's Oncology Group and Related Parties/ Agreement to Indemnify and Hold Harmless the Children's Oncology Group and Related Parties:

No liability is assumed by the Children's Oncology Group or any affiliated party or member thereof for damage resulting from the use, review, or access of the Informational Content. You agree to the following terms of indemnification: (i) "Indemnified Parties" include authors and contributors to the Informational Content, all officers, directors, representatives, employees, agents, and members of the Children's Oncology Group and affiliated organizations; (ii) by using, reviewing, or accessing the Informational Content, you agree, at your own expense, to indemnify, defend and hold harmless Indemnified Parties from any and all losses, liabilities, or damages (including attorneys' fees and costs) resulting from any and all claims, causes of action, suits, proceedings, or demands related to or arising out of use, review or access of the Informational Content.

**Proprietary Rights:** The Informational Content is subject to protection under the copyright law and other intellectual property law in the United States and worldwide. The Children's Oncology Group retains excursive copyright and other right, title, and interest to the Informational Content and claims all intellectual property rights available under law. You hereby agree to help the Children's Oncology Group secure all copyright and intellectual property rights for the benefit of the Children's Oncology Group by taking additional action at a later time, action which could include signing consents and legal documents and limiting dissemination or reproduction of Informational Content.



Educational Issues Version 3.0 - 10/08

# **Educational Issues Following Treatment for Childhood Cancer**

Treatment for cancer during childhood or adolescence may affect educational progress due to prolonged absences or reduced energy levels that frequently occur during treatment. In addition, some types of cancer may require therapy to control or prevent spread of the disease to the brain and/or spinal cord (central nervous system). This therapy can sometimes affect memory and learning abilities. Parents and teachers should be aware of potential educational problems that may be related to cancer treatment so that children and teens at risk can be watched closely and given extra help if the need arises.

#### What increases the risk of educational problems?

Factors that may place children and teens at increased risk for difficulties in school include:

- Diagnosis of cancer at a very young age
- Numerous or prolonged school absences
- A history of learning problems before being diagnosed with cancer
- Cancer treatment that results in reduced energy levels
- Cancer treatment that affects hearing or vision
- Cancer treatment that results in physical disabilities
- Cancer therapy that includes treatment to the central nervous system (see below).

### Are children and teens with certain types of cancer at higher risk of developing educational difficulties?

Yes, children and teens with the types of cancer listed below are more likely to have received treatments that may affect learning and memory. Since treatments for these types of cancer vary widely, not everyone who was treated for these cancers is at increased risk.

- Brain tumors
- Tumors involving the eye or ear
- Acute lymphoblastic leukemia (ALL)
- Non-Hodgkin's lymphoma (NHL)

### What types of treatment place children and teens at higher risk for learning and memory problems?

 Methotrexate – if given in high doses intravenously (IV) or injected into the spinal fluid (intrathecal – IT or intraommaya - IO)



### Healthy living after treatment for childhood cancer

Educational Issues Version 3.0 - 10/08

- Cytarabine if given in high doses intravenously (IV)
- Surgery involving the brain
- Radiation to any of the following areas:
  - Brain (cranial)
  - Ear/infratemporal region (midfacial area behind the cheekbones)
  - Total body irradiation (TBI)
- Cisplatin or carboplatin (may affect hearing)

#### What testing is recommended?

Any young person who has had any of the above cancer treatments, or who is having difficulties in school, should undergo a specialized evaluation by a pediatric psychologist (neuropsychological testing) at the time of entry into long-term follow-up. This type of testing will measure IQ and school based skills, along with more detailed information about how the child processes and organizes information.

Even if the initial neuropsychological evaluation is normal, it is important for parents and teachers to remain watchful. Further neuropsychological evaluations may be necessary if the child or teen begins having trouble in school or develops any of the problems listed below. In addition, repeat testing is often recommended at times when academic challenges are more likely to occur, such as at entry into elementary school, middle school, high school, and during pre-college planning.

#### What learning problems may occur?

The brain is a very complex structure that continues to grow and develop throughout childhood and adolescence. Some problems may not become apparent until years after therapy is completed. Common problems areas include:

- Handwriting
- Spelling
- Reading
- Vocabulary
- Math
- Concentration
- Attention span
- Ability to complete tasks on time
- Memory
- Processing (ability to complete assignments that require multiple steps)
- Planning



Healthy living after treatment for childhood cancer

Educational Issues Version 3.0 - 10/08

- Organization
- Problem-solving
- Social skills

#### What can be done to help with learning problems?

If a problem is identified, special accommodations or services can be requested to help maximize the student's learning potential. The first step is usually to schedule a meeting with the school in order to develop a specialized educational plan. Examples of strategies that are often helpful for children and teens with educational problems related to cancer treatment include:

- Seating near the front of the classroom
- Minimizing the amount of written work required
- Use of tape-recorded textbooks and lectures
- Use of a computer keyboard instead of handwriting
- Use of a calculator for math
- Modification of test requirements (extra time, oral instead of written exams)
- Assignment of a classroom aide
- Extra help with math, spelling, reading, and organizational skills
- Access to an elevator
- Extra time for transition between classes
- Duplicate set of textbooks to keep at home

### What laws protect the rights of students who have undergone treatment for cancer?

In the United States, there are three public laws that protect the rights of students with educational problems related to cancer treatment. These laws are:

#### The Rehabilitation Act of 1973 - Section 504

This legislation provides accommodations for students with a "physical or mental impairment which substantially limits one or more major life activities," or students who have "a record of such impairment", or who are "perceived as having such an impairment" (The Rehabilitation Act, 1973). Qualifying conditions include chronic illnesses such as cancer, as well as many other disabilities, including hearing problems, vision problems, learning disabilities, speech disorders, and orthopedic handicaps. All childhood cancer survivors in the United States are eligible for accommodations under this law, and all educational institutions receiving federal funding (including colleges and universities) are required to comply. Accommodations may include modifications in the



Healthy living after treatment for childhood cancer

Educational Issues Version 3.0 - 10/08

curriculum (such as allowing the use of a calculator and extra time for assignments or test-taking) and the environment (such as seating near the front of the classroom or allowing extra time between classes).

#### The Individuals with Disabilities Education Act (IDEA)

The IDEA legislation (PL 105-17) requires that public schools provide "free and appropriate education in the least restrictive environment" for disabled students between the ages of 3 and 21 years of age. In order to qualify for special education services under IDEA, the student must meet qualifications under at least one disability outlined in the law - those that most commonly apply to students treated for cancer include "specific learning disability," "traumatic brain injury," or "other health impairment." In order to access services under the IDEA legislation, parents must initiate the process by requesting that the student be evaluated for an "Individualized Education Plan" or IEP. The student will then undergo an assessment process to determine what assistance is required. A conference is then held to discuss the results of the evaluation and, if the student qualifies, to determine an individualized plan to meet the identified specialized educational needs. Services available under the IDEA legislation include tutoring, specialized classroom placements (such as a resource room), psychological services, adaptive physical education, physical, occupational and speech/language therapy, and transportation services. All services and accommodations required by the student should be specified in the IEP (the written document describing the special education program). The IEP should be reviewed and updated on an annual basis to assure that it continues to meet the student's educational needs.

#### The Americans with Disabilities Act (ADA)

The ADA law (PL 101-336) protects against discrimination in employment, transportation, communication, government and public accommodations for people with disabilities. It guarantees equal access to public spaces, event, and opportunities and may be particularly helpful for students seeking higher education or employment.

#### Where can I get more information?

Additional information is available from the National Information Center for Children and Youth with Disabilities (phone: 1-800-695-0285; website: <a href="https://www.nichcy.org">www.nichcy.org</a>).

Candlelighters Childhood Cancer Foundation, for the free publication: *Educating the Child with Cancer, a Guide for Parents and Teachers* (phone: 1-800-366-2223; website: www.candlelighters.org.)



Healthy living after treatment for childhood cancer

Educational Issues Version 3.0 - 10/08

Written by Wendy Landier, RN, MSN, CPNP, CPON®, Survivorship Clinic, City of Hope National Medical Center, Duarte, CA.

Reviewed by Debra L. Friedman MD, Melissa M. Hudson MD, Julie Blatt MD, Joan Darling PhD, and Scott Hawkins LMSW.

### Additional health information for childhood cancer survivors is available at <a href="https://www.survivorshipquidelines.org">www.survivorshipquidelines.org</a>

**Note:** Throughout this *Health Links* series, the term "childhood cancer" is used to designate pediatric cancers that may occur during childhood, adolescence, or young adulthood. *Health Links* are designed to provide health information for survivors of pediatric cancer, regardless of whether the cancer occurred during childhood, adolescence, or young adulthood.

#### **Disclaimer and Notice of Proprietary Rights**

Ilntroduction to Late Effects Guidelines and Health Links: The "Long-Term Follow-Up Guidelines for Survivors of Childhood, Adolescent, and Young Adult Cancers" and accompanying "Health Links" were developed by the Children's Oncology Group as a collaborative effort of the Late Effects Committee and Nursing Discipline and are maintained and updated by the Children's Oncology Group's Long-Term Follow-Up Guidelines Core Committee and its associated Task Forces.

For Informational Purposes Only: The information and contents of each document or series of documents made available from by the Children's Oncology Group relating to late effects of cancer treatment and care or containing the title "Long-Term Follow-Up Guidelines for Survivors of Childhood, Adolescent, and Young Adult Cancers" or the title "Health Link", whether available in print or electronic format (including any digital format, e-mail transmission, or download from the website), shall be known hereinafter as "Informational Content". All Informational Content is for informational purposes only. The Informational Content is not intended to substitute for medical advice, medical care, diagnosis or treatment obtained from a physician or health care provider.

To cancer patients (if children, their parents or legal guardians): Please seek the advice of a physician or other qualified health provider with any questions you may have regarding a medical condition and do not rely on the Informational Content. The Children's Oncology Group is a research organization and does not provide individualized medical care or treatment.

To physicians and other healthcare providers: The Informational Content is not intended to replace your independent clinical judgment, medical advice, or to exclude other legitimate criteria for screening, health counseling, or intervention for specific complications of childhood cancer treatment. Neither is the Informational Content intended to exclude other reasonable alternative follow-up procedures. The Informational Content is provided as a courtesy, but not intended as a sole source of guidance in the evaluation of childhood cancer survivors. The Children's Oncology Group recognizes that specific patient care decisions are the prerogative of the patient, family, and healthcare provider.

No endorsement of any specific tests, products, or procedures is made by Informational Content, the Children's Oncology Group, or affiliated party or member of the Children's Oncology Group.

No Claim to Accuracy or Completeness: While the Children's Oncology Group has made every attempt to assure that the Informational Content is accurate and complete as of the date of publication, no warranty or representation, express or implied, is made as to the accuracy, reliability, completeness, relevance, or timeliness of such Informational Content. No Liability on Part of Children's Oncology Group and Related Parties/ Agreement to Indemnify and Hold Harmless the Children's Oncology Group and Related Parties:

No liability is assumed by the Children's Oncology Group or any affiliated party or member thereof for damage resulting from the use, review, or access of the Informational Content. You agree to the following terms of indemnification: (i) "Indemnified Parties" include authors and contributors to the Informational Content, all officers, directors, representatives, employees, agents, and members of the Children's Oncology Group and affiliated organizations; (ii) by using, reviewing, or accessing the Informational Content, you agree, at your own expense, to indemnify, defend and hold harmless Indemnified Parties from any and all losses, liabilities, or damages (including attorneys' fees and costs) resulting from any and all claims, causes of action, suits, proceedings, or demands related to or arising out of use, review or access of the Informational Content.

**Proprietary Rights:** The Informational Content is subject to protection under the copyright law and other intellectual property law in the United States and worldwide. The Children's Oncology Group retains excursive copyright and other right, title, and interest to the Informational Content and claims all intellectual property rights available under law. You hereby agree to help the Children's Oncology Group secure all copyright and intellectual property rights for the benefit of the Children's Oncology Group by taking additional action at a later time, action which could include signing consents and legal documents and limiting dissemination or reproduction of Informational Content.



Emotional Issues Version 3.0 - 10/08

### **Emotional Issues after Childhood Cancer**

#### **The Cancer Experience**

#### Diagnosis and Treatment

Diagnosis and treatment are difficult times for children with cancer and their families. During diagnosis, children have tests and procedures that are new, painful and often scary. For parents, it is the anxiety of waiting for the results of these tests and procedures that can be the worst part of this time. Learning the diagnosis can be a relief, especially when effective treatments are available. These treatments, though, can be unpleasant for children to have and upsetting for families to watch or give. Tests and procedures are repeated during treatment to find out if the treatment is helping or should be changed. Children with cancer and their parents are frequently at the hospital, sometimes away from other family, friends, home, work or school for long periods of time. Parents worry about whether or not their child's cancer will be cured, how to minimize their child's suffering, and how to make the most of life. Brothers and sisters also worry about, and are sometimes jealous of, the child with cancer. Childhood cancer survivors and their siblings can be concerned about their parents, and keep worries and feelings to themselves to try to protect their parents. As a result, children with cancer, their parents and their siblings can feel angry, lonely, sad and afraid during treatment. Periods of anxiety and depression can occur.

#### After Treatment Ends

For survivors and their families, the end of treatment can bring new feelings as they come to know the good (and sometimes not so good) outcomes of successful treatment. During treatment, people tend to be concerned with getting through the day-to-day. It is after treatment that people can begin to think about and come to terms with their experience. People can have a range of feelings after treatment ends, and the blend of feelings can be as unique as each person. Survivors and their families often fear that the original cancer will return. Regular testing for recurrent cancer or late effects, and even just talking about possible late effects can cause stressful feelings. The diagnosis of a late effect related to cancer treatment or a new health problem unrelated to childhood cancer can also be sources of distress. Anniversaries of cancer events, such as the date of diagnosis or end of treatment, and life changes such as school entry or the normalization of peer relationships can bring on feelings that include relief and happiness, sadness about the loss of a regular childhood, and guilt over having survived when others did not. Some survivors may feel vulnerable because of their cancer experience, and can be concerned about their health and act with



#### Healthy living after treatment for childhood cancer

Emotional Issues Version 3.0 - 10/08

caution. Parents of childhood cancer survivors very much want to protect all of their children from harm. These protective feelings can increase usual tensions between parents and teenagers over issues related to growing independence, especially in matters that can affect health. Other teens who have had cancer believe that, having survived cancer, they can do anything - and this makes them feel invincible. These feelings can lead some survivors to undertake difficult studies, work or hobbies. The same feelings can lead other survivors to take part in unhealthy or risky behaviors.

#### Some Reactions to the Stresses of Survivorship

For the most part, childhood cancer survivors and their family members respond well to the stresses of survivorship. Sometimes though, physical problems or other stresses related to childhood cancer and everyday life can sometimes lead to intensely distressing emotions that need medical attention. Some survivors, and their family members, can experience periods of high anxiety that may or may not be triggered by reminders of the upsetting aspects of treatment. They may develop three types of symptoms typically seen in people with posttraumatic stress disorder (PTSD), including (1) unwanted recall of unpleasant memories of cancer, (2) physical or emotional overreactions, and (3) going out of the way to avoid reminders of cancer. For the most part, childhood cancer survivors and their family members do not develop all three types of symptoms and PTSD. Yet one or two of these symptoms can nonetheless get in the way of relationships, school, work and other key areas of daily life in survivorship.

Personal growth can be another reaction to the stresses of survivorship. After years of living with childhood cancer, some survivors and their family members may find that they have undergone meaningful and beneficial changes in themselves, their relationships with other people, and their values as a result of their experiences. It does not mean that these survivors would choose to have had cancer, but that they have been able to find some positive changes in their lives as a result of surviving that stressful experience. Experiencing these positive changes is sometimes referred to as posttraumatic growth.

#### **Risk Factors**

Several factors can affect the development of depression and anxiety with symptoms of posttraumatic stress after diagnosis and treatment of childhood cancer, including:

- Female gender
- Adolescent or young adult age
- Prior trauma



### Healthy living after treatment for childhood cancer

Emotional Issues Version 3.0 - 10/08

- Mental health or learning problems before childhood cancer
- Low levels of social support
- Parental history of depression, anxiety, or PTSD
- Cancer of the brain or spine (central nervous system CNS)
- Cancer treatment to the CNS (radiation to head, chemotherapy into spinal fluid)
- Treatment with Hematopoietic Cell Transplant (bone marrow or stem cell transplant)

#### When to Seek Help

People with distress that (1) lasts two weeks or more, and/or (2) interferes with their ability to do key home, school or work tasks, should call their healthcare provider to discuss the need for a referral to a mental health professional. Because physical health problems can cause these same symptoms, a through check-up by your primary healthcare professional is recommended if they occur. Some possible signs that help is needed can include:

- Changes in appetite and weight
- Crying easily or being unable to cry
- Constant tiredness and low energy level
- Sleeping a lot
- Not sleeping well
- Feeling hopeless; thoughts of death, escape, suicide
- Increased irritability
- Decreased interest in activities that had been pleasurable in the past
- Unwanted recall of painful aspects of cancer
- Feeling extremely fearful, upset or angry when thinking about cancer
- Physical reactions (rapid heart rate, shortness of breath, nausea) when thinking about cancer
- Avoiding health care visits
- Refusing to talk about cancer

#### **Share Your Concerns with Your Healthcare Provider**

If you experience distress, discuss it with your primary health care provider or childhood cancer specialist. Your distress may be related to your cancer experience, worries about late effects, or other events in your life. In any case, there is treatment. Talking with others about your fears and worries is a first step in gaining control over them. In addition to receiving help from a health care provider, some people also find support through support groups, participation in activities at their place of worship, or their sense of spirituality. Support can help survivors and their families manage difficulties in useful ways.



Healthy living after treatment for childhood cancer

Emotional Issues Version 3.0 - 10/08

#### **Treatment Options**

Treatments for depression, anxiety and posttraumatic stress symptoms include counseling in group or individual sessions and medication. Medication usually works in combination with some form of counseling. Mental health professionals (including mental health nurse practitioners, psychiatrists, psychologists, and social workers) provide treatment for depression and anxiety in a variety of community settings. Your primary healthcare provider can help you find a suitable mental health professional in your community.

#### Resources

Support is available to childhood cancer survivors and their families who have anxiety and depression after treatment. These are just a few of the many resources available:

#### American Cancer Society (<u>www.cancer.org</u>)

This site provides web-based support network, other programs and services, and stories of hope for cancer survivors and their families.

#### American Psychiatric Association (www.healthyminds.org)

This site provides guidelines for choosing a psychiatrist.

### The Anxiety Disorders Association of America (www.adaa.org)

This site provides information that can help people with anxiety disorder find treatment and develop self-help skills.

### Lance Armstrong Foundation (www.laf.org)

This site provides information and tools through this site that people living with cancer can use to "live strong".

### Candlelighters Childhood Cancer Foundation (<u>www.candlelighters.org</u>)

This site offers education, support, service, and advocacy for childhood cancer survivors, their families and the professionals who care for them.

### Cure Search (www.curesearch.org)

This site provides parents and families with information related to specific cancer type, treatment stage and age group as well as tips on navigating the health care system, getting and giving support, and maintaining a healthy lifestyle.



Healthy living after treatment for childhood cancer

Emotional Issues Version 3.0 - 10/08

#### National Institute of Mental Health (www.nimh.nih.gov)

This site provides general information about anxiety or depression, available treatments, finding a mental health provider, and access to research reports and other relevant information. See these specific areas of the web site:

www.nimh.nih.gov/healthinformation/anxietymenu.cfm www.nimh.nih.gov/healthinformation/depressionmenu.cfm

#### Patient Centered Guides (www.patientcenters.com/survivors)

This site provides a list of follow-up clinics for childhood cancer survivors and articles related to psychosocial aspects of survivorship.

Revised by: Sheila Judge Santacroce, PhD, APRN, CPNP, Yale University School of Nursing, New Haven, CT. Originally adapted by Debra Eshelman, RN, MSN, CPNP, After the Cancer Experience (ACE) Pediatric and Young Adult Survivor Programs, Children's Medical Center of Dallas and the University of Texas Southwestern Medical Center, Dallas, TX, from "Dealing with Emotions after Childhood Illness" by Melissa Hudson MD, After Completion of therapy (ACT) Clinic, St. Jude Children's Research Hospital, Memphis, TN.

Reviewed by Joe Don Cavender, MSN, RN, CPNP, Daniel Armstrong PhD, Joan Darling PhD, Catherine L. Woodman MD, Scott Hawkins LMSW, and Octavio Zavala.



Healthy living after treatment for childhood cancer

Emotional Issues Version 3.0 - 10/08

### Additional health information for childhood cancer survivors is available at <a href="https://www.survivorshipquidelines.org">www.survivorshipquidelines.org</a>

**Note:** Throughout this *Health Links* series, the term "childhood cancer" is used to designate pediatric cancers that may occur during childhood, adolescence, or young adulthood. *Health Links* are designed to provide health information for survivors of pediatric cancer, regardless of whether the cancer occurred during childhood, adolescence, or young adulthood.

Introduction to Late Effects Guidelines and Health Links: The "Long-Term Follow-Up Guidelines for Survivors of Childhood, Adolescent, and Young Adult Cancers" and accompanying "Health Links" were developed by the Children's Oncology Group as a collaborative effort of the Late Effects Committee and Nursing Discipline and are maintained and updated by the Children's Oncology Group's Long-Term Follow-Up Guidelines Core Committee and its associated Task Forces. Disclaimer and Notice of Proprietary Rights

Introduction to Late Effects Guidelines and Health Links: The "Long-Term Follow-Up Guidelines for Survivors of Childhood, Adolescent, and Young Adult Cancers" and accompanying "Health Links" were developed by the Children's Oncology Group as a collaborative effort of the Late Effects Committee and Nursing Discipline.

For Informational Purposes Only: The information and contents of each document or series of documents made available from by the Children's Oncology Group relating to late effects of cancer treatment and care or containing the title "Long-Term Follow-Up Guidelines for Survivors of Childhood, Adolescent, and Young Adult Cancers" or the title "Health Link", whether available in print or electronic format (including any digital format, e-mail transmission, or download from the website), shall be known hereinafter as "Informational Content". All Informational Content is for informational purposes only. The Informational Content is not intended to substitute for medical advice, medical care, diagnosis or treatment obtained from a physician or health care provider.

To cancer patients (if children, their parents or legal guardians): Please seek the advice of a physician or other qualified health provider with any questions you may have regarding a medical condition and do not rely on the Informational Content. The Children's Oncology Group is a research organization and does not provide individualized medical care or treatment.

To physicians and other healthcare providers: The Informational Content is not intended to replace your independent clinical judgment, medical advice, or to exclude other legitimate criteria for screening, health counseling, or intervention for specific complications of childhood cancer treatment. Neither is the Informational Content intended to exclude other reasonable alternative follow-up procedures. The Informational Content is provided as a courtesy, but not intended as a sole source of guidance in the evaluation of childhood cancer survivors. The Children's Oncology Group recognizes that specific patient care decisions are the prerogative of the patient, family, and healthcare provider.

No endorsement of any specific tests, products, or procedures is made by Informational Content, the Children's Oncology Group, or affiliated party or member of the Children's Oncology Group.

No Claim to Accuracy or Completeness: While the Children's Oncology Group has made every attempt to assure that the Informational Content is accurate and complete as of the date of publication, no warranty or representation, express or implied, is made as to the accuracy, reliability, completeness, relevance, or timeliness of such Informational Content. No Liability on Part of Children's Oncology Group and Related Parties: Agreement to Indemnify and Hold Harmless the Children's Oncology Group and Related Parties: No liability is assumed by the Children's Oncology Group or any affiliated party or member thereof for damage resulting from the use, review, or access of the Informational Content. You agree to the following terms of indemnification: (i) "Indemnified Parties" include authors and contributors to the Informational Content, all officers, directors, representatives, employees, agents, and members of the Children's Oncology Group and affiliated organizations; (ii) by using, reviewing, or accessing the Informational Content, you agree, at your own expense, to indemnify, defend and hold harmless Indemnified Parties from any and all losses, liabilities, or damages (including attorneys' fees and costs) resulting from any and all claims, causes of action, suits, proceedings, or demands related to or arising out of use, review or access of the Informational Content.

**Proprietary Rights:** The Informational Content is subject to protection under the copyright law and other intellectual property law in the United States and worldwide. The Children's Oncology Group retains excursive copyright and other right, title, and interest to the Informational Content and claims all intellectual property rights available under law. You hereby agree to help the Children's Oncology Group secure all copyright and intellectual property rights for the benefit of the Children's Oncology Group by taking additional action at a later time, action which could include signing consents and legal documents and limiting dissemination or reproduction of Informational Content.



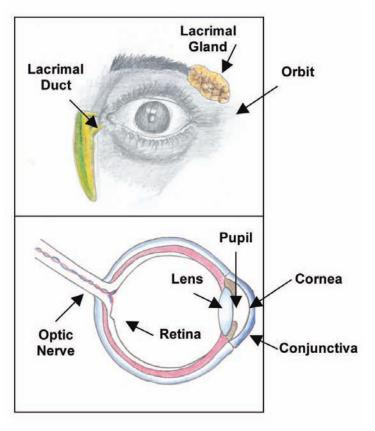
Eye Health Version 3.0 - 10/08

# Keeping Your Eyes Healthy after Treatment for Childhood Cancer

High doses of radiation to the brain, eye, or eye socket (orbit) during treatment for childhood cancer can have a long-lasting affect on the eyes. Radioiodine treatment and chronic graft-versus-host disease (an immune response that can develop after bone marrow or stem cell transplant) can also affect the eyes. Because vision can have a significant impact on daily living, it is important for survivors who received these treatments to have their eyes checked regularly.

#### How do the eyes work?

The eyes are remarkable organs, allowing light to be converted into impulses that are transmitted to the brain, where images are perceived. The eyes are located in the area of the skull known as the orbit or eye socket. A thin layer of tissue called the conjunctiva covers and protects the eye and eyelids. Tears are produced in the lacrimal gland, located in the outer corner of the eye socket, above the eyeball. Tears flow over the eye, providing lubrication, and drain into a tiny canal at the inner corner of the eye, called the lacrimal duct. Light enters the eye through a clear layer of tissue known as the cornea. The cornea bends and focuses the light, and sends it through the opening of the eye known as the **pupil**. The pupil controls how much light enters the eye. Behind the pupil is the lens of the eye, which focuses the light



onto the **retina**, the membrane along the back wall of the eye. The nerve cells in the retina change the light into electrical impulses and send them through the **optic nerve** to the brain, where the image is perceived.

#### What eye problems can develop following treatment for childhood cancer?

Cataracts: Clouding of the lens of the eye. When this happens, light cannot pass through the lens easily. Common symptoms of cataracts include painless blurring of



#### Healthy living after treatment for childhood cancer

Eye Health Version 3.0 - 10/08

vision, sensitivity to light and glare, double vision in one eye, poor night vision, fading or yellowing of colors, and the need for frequent changes in glasses or contact lens prescriptions (see related Health Link: Cataracts).

**Xerophthalmia:** Dry eyes resulting from decreased tear production due to radiation or chronic graft-versus-host disease. Symptoms include pain at the surface of the eye and light sensitivity.

**Lacrimal duct atrophy:** Shrinking of the lacrimal duct, which drains tears from the eye. Lacrimal duct atrophy can result in problems with increased tearing. This can be caused by radiation to the eye or orbit, or by radioiodine (I-131) therapy given for treatment of thyroid cancer.

#### Other eye problems:

The following eye problems are less common and are usually seen only in survivors who had higher-dose radiation treatments directed at the eye or orbit:

**Orbital hypoplasia:** Underdevelopment of the eye and surrounding tissues, caused by radiation to the eye or orbit. This can result in a small eye and orbit (orbital hypoplasia).

**Enophthalmos:** Sunken eyeball within the orbit as a result of radiation.

**Keratitis:** Inflammation of the cornea (the clear, outer surface of the eye). This can cause pain at the surface of the eye and light sensitivity.

**Telangiectasias:** Enlargement of blood vessels in the white part of the eye. These do not usually cause any symptoms, but are sometimes bothersome because of their appearance.

**Retinopathy:** Damage to the retina (the back surface of the eye where visual information is passed from the eye to the brain). Painless vision loss is the major symptom of retinopathy.

**Maculopathy:** Damage to the macula (area of central vision within the retina), which may result in blurred vision.

**Optic chiasm neuropathy:** Damage to the nerves that send visual information from the eye to the brain. This can result in vision loss.



### Healthy living after treatment for childhood cancer

Eye Health Version 3.0 - 10/08

Papillopathy: Swelling of the optic disc (area where the optic nerve enters the eye).

**Glaucoma:** Increased pressure within the eye. This can damage the optic nerve and result in vision loss.

#### What cancer therapies increase the risk of developing these eye complications?

- Radiation therapy at doses of 30 Gy (3000 cGy/rads) or higher to the following areas increases the risk of treatment-related eye problems:
  - Eye
  - Orbits
  - Brain (cranial)
- Other factors that may increase the risk for developing certain eye problems include:
  - Radioiodine (I-131) treatment for thyroid cancer (increased risk for lacrimal duct atrophy)
  - **Chronic graft-versus-host disease** following bone marrow, cord blood, or stem cell transplant (increased risk for xerophthalmia)
  - Diabetes mellitus (increased risk for problems involving the retina and optic nerve)
  - **High blood pressure** (increased risk of optic chiasm neuropathy)
  - Frequent exposure to sunlight (increased risk for cataracts)
  - **Certain chemotherapy** drugs, such as, actinomycin-D and doxorubicin, which can increase the risk of eye problems when given together with radiation.

### What monitoring is recommended?

- Evaluation by an ophthalmologist at least once a year is recommended for any one who:
  - Had a tumor involving the eye
  - Had radiation to the brain, eye, or orbit at doses of 30 Gy (3000 cGy) or higher
  - Has graft-versus-host disease (as a result of bone marrow, cord blood, or stem cell transplant)

**Note:** An ophthalmologist is a medical doctor (MD or DO) who specializes in eye problems – this is different from a doctor of optometry (OD), who is also a vision specialist but not a medical doctor. Examination by an ophthalmologist should include vision screening, examination for cataracts, and a full examination of the internal structures of the eye. People who develop vision problems should be followed regularly by an ophthalmologist.



#### Healthy living after treatment for childhood cancer

Eye Health Version 3.0 - 10/08

- Evaluation by an ocularist (a trained person who makes and fits artificial eyes) at least once a year is recommended for anyone who has had:
  - An eye removed because of cancer treatment and/or complications related to treatment
  - An artificial eye (prosthesis) that does not fit well
- Evaluation by an ophthalmologist is recommended on an as-needed basis for people who had Radioiodine (I-131) treatment, if they develop excessive tearing.

If you develop any of the following symptoms, seek prompt medical evaluation. In some cases, referral to an ophthalmologist may be needed:

- Blurry vision
- Double vision
- Blind spots
- Sensitivity to light
- Poor night vision
- Persistent irritation of surface of eye or eyelids
- Excessive tearing/watering of eyes
- Pain within the eye
- Dry eyes

#### How are eye problems treated?

**Cataracts:** Not all cataracts need treatment. In many cases, an ophthalmologist may monitor the vision closely over many years, and will recommend treatment if and when it becomes necessary. The only treatment for cataracts is surgical removal of the lens and replacement with an artificial lens. Today, cataract surgery is a low-risk procedure that is performed on an outpatient basis and works well in restoring vision.

**Orbital hypoplasia:** Usually no treatment is needed for orbital hypoplasia. In severe cases, rebuilding of the bones around the eye may be possible.

**Enophthalmos:** Plastic surgery can be done to build up the orbit.

**Lacrimal duct atrophy:** A surgical procedure to widen the tear drainage system can be performed if heavy tearing is a significant problem.

**Xerophthalmia:** Treatment of dry eye includes the frequent use of artificial tears (eye drops) or ointments to moisten the surface of the eye. In severe cases, the tear drainage system can be blocked by surgery to reduce the drainage of tears from the eye.



#### Healthy living after treatment for childhood cancer

Eye Health Version 3.0 - 10/08

**Keratitis:** The frequent use of artificial tears (eye drops) or ointments to moisten the surface of the eye is recommended. Patching the affected eye during sleep may also promote healing. Keratitis caused by infection is treated with antibiotic eye drops or ointment. Rarely, surgical replacement (transplant) of the cornea is necessary.

**Telangiectasias:** No treatment is necessary.

**Retinopathy and maculopathy:** Retinopathy may require laser or photocoagulation (heat) treatment of the retina. Rarely, surgery to remove the eye is necessary in severe cases.

**Optic chiasm neuropathy:** No treatment available.

#### What can be done if there is impaired vision?

If impaired vision is detected, it is important to follow the recommendations of your ophthalmologist regarding treatment. If vision is not correctable, services are available in most communities to assist people with visual impairments.

In addition, in the United States, services are available for people under 22 years of age through the local public school district or referral agencies (available under the Individuals with Disabilities Education Act, PL 105-17). Sometimes special accommodations, such as seating in the front of the classroom are all that is needed, but this usually requires that the parent request an Individualized Education Plan (IEP) for the child through the school district (see related Health Link: "Educational Issues Following Treatment for Childhood Cancer").

The Americans with Disabilities Act (ADA, PL 101-336) guarantees people with visual impairment equal access to public events, spaces, and opportunities.

#### How can I protect my vision?

It's important to protect your eyes whether or not you have treatment-related eye disorders. Precautions you can take include:

- Wear sunglasses with UV protection when in bright sunlight.
- When participating in sports, be sure to select protective eyewear that is appropriate for the sport. Eyewear worn for sports should be properly fitted by an eye care professional.
- Avoid toys with sharp, protruding, or projectile parts.
- Never play with fireworks or sparklers of any kind to avoid accidental injury.



#### Healthy living after treatment for childhood cancer

Eye Health Version 3.0 - 10/08

- Be careful when working with hazardous household chemicals.
- Wear protective eyewear when using a lawnmower, power trimmer, or edger, and when working with dangerous equipment in the workshop.
- If you do experience an eye injury, seek medical attention promptly.

Written by Teresa Sweeney RN, MSN, CPNP, After Completion of Therapy (ACT) Clinic, St. Jude Children's Research Hospital, Memphis, TN.

Reviewed by Julie Blatt MD, Debra Friedman MD, Melissa M. Hudson MD, Revonda Mosher RN, MSN, CPNP, CPON®, and Lise Yasui.

Illustrated by Devika Bhatia.

## Additional health information for childhood cancer survivors is available at <a href="https://www.survivorshipguidelines.org">www.survivorshipguidelines.org</a>

**Note:** Throughout this *Health Links* series, the term "childhood cancer" is used to designate pediatric cancers that may occur during childhood, adolescence, or young adulthood. *Health Links* are designed to provide health information for survivors of pediatric cancer, regardless of whether the cancer occurred during childhood, adolescence, or young adulthood.

#### **Disclaimer and Notice of Proprietary Rights**

Introduction to Late Effects Guidelines and Health Links: The "Long-Term Follow-Up Guidelines for Survivors of Childhood, Adolescent, and Young Adult Cancers" and accompanying "Health Links" were developed by the Children's Oncology Group as a collaborative effort of the Late Effects Committee and Nursing Discipline and are maintained and updated by the Children's Oncology Group's Long-Term Follow-Up Guidelines Core Committee and its associated Task Forces.

For Informational Purposes Only: The information and contents of each document or series of documents made available from by the Children's Oncology Group relating to late effects of cancer treatment and care or containing the title "Long-Term Follow-Up Guidelines for Survivors of Childhood, Adolescent, and Young Adult Cancers" or the title "Health Link", whether available in print or electronic format (including any digital format, e-mail transmission, or download from the website), shall be known hereinafter as "Informational Content". All Informational Content is for informational purposes only. The Informational Content is not intended to substitute for medical advice, medical care, diagnosis or treatment obtained from a physician or health care provider.

To cancer patients (if children, their parents or legal guardians): Please seek the advice of a physician or other qualified health provider with any questions you may have regarding a medical condition and do not rely on the Informational Content. The Children's Oncology Group is a research organization and does not provide individualized medical care or treatment.

To physicians and other healthcare providers: The Informational Content is not intended to replace your independent clinical judgment, medical advice, or to exclude other legitimate criteria for screening, health counseling, or intervention for specific complications of childhood cancer treatment. Neither is the Informational Content intended to exclude other reasonable alternative follow-up procedures. The Informational Content is provided as a courtesy, but not intended as a sole source of guidance in the evaluation of childhood cancer survivors. The Children's Oncology Group recognizes that specific patient care decisions are the prerogative of the patient, family, and healthcare provider.

No endorsement of any specific tests, products, or procedures is made by Informational Content, the Children's Oncology Group, or affiliated party or member of the Children's Oncology Group.

No Claim to Accuracy or Completeness: While the Children's Oncology Group has made every attempt to assure that the Informational Content is accurate and complete as of the date of publication, no warranty or representation, express or implied, is made as to the accuracy, reliability, completeness, relevance, or timeliness of such Informational Content. No Liability on Part of Children's Oncology Group and Related Parties: Agreement to Indemnify and Hold Harmless the Children's Oncology Group and Related Parties: No liability is assumed by the Children's Oncology Group or any affiliated party or member thereof for damage resulting from the use, review, or access of the Informational Content. You agree to the following terms of indemnification: (i) "Indemnified Parties" include authors and contributors to the Informational Content, all officers, directors, representatives, employees, agents, and members of the Children's Oncology Group and affiliated organizations; (ii) by using, reviewing, or accessing the Informational Content, you agree, at your own expense, to indemnify, defend and hold harmless Indemnified Parties from any and all losses, liabilities, or damages (including attorneys' fees and costs) resulting from any and all claims, causes of action, suits, proceedings, or demands related to or arising out of use, review or access of the Informational Content.

**Proprietary Rights:** The Informational Content is subject to protection under the copyright law and other intellectual property law in the United States and worldwide. The Children's Oncology Group retains excursive copyright and other right, title, and interest to the Informational Content and claims all intellectual property rights available under law. You hereby agree to help the Children's Oncology Group secure all copyright and intellectual property rights for the benefit of the Children's Oncology Group by taking additional action at a later time, action which could include signing consents and legal documents and limiting dissemination or reproduction of Informational Content.



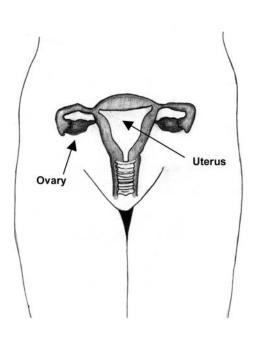
Healthy living after treatment for childhood cancer

# Female Health Issues after Treatment for Childhood Cancer

The effects of childhood cancer therapy on female reproductive function depend on many factors, including the girl's age at the time of cancer therapy, the specific type and location of the cancer, and the treatment that was given. It is important to understand how the ovaries and female reproductive organs function and how they may be affected by therapy given to treat cancer during childhood.

#### The female reproductive system

At birth, the ovaries contain all the eggs they will ever have. When the time comes to begin puberty, the pituitary gland in the brain signals the ovaries by releasing two hormones (FSH and LH). The ovaries secrete the female hormones estrogen and progesterone, which are necessary for reproductive function. Normally, during a monthly menstrual cycle, one egg matures and is released from the ovaries. If the egg is not fertilized, menstruation begins. The cycle then repeats itself about every 28 days. With each menstrual cycle, the supply of eggs decreases. When most of the eggs are depleted from a woman's ovaries, menopause begins. During menopause, the menstrual cycles stop, the ovaries stop making hormones, and the woman is no longer able to become pregnant.



#### How does cancer therapy affect the ovaries?

Certain chemotherapy drugs, radiation therapy, and surgery can sometimes damage the ovaries, reducing the reserve supply of eggs. When the ovaries are not able to produce eggs or hormones, this is called **ovarian failure**.

#### What are the causes of ovarian failure?

**Chemotherapy** of the "alkylator" type (such as cyclophosphamide, nitrogen mustard and busulfan) is most likely to affect ovarian function. The total dose of alkylators used during cancer treatment is important in determining the likelihood of ovarian damage. With higher total doses, the likelihood of damage to the ovaries increases. If treatment



### Healthy living after treatment for childhood cancer

Female Health Issues Version 3.0 - 10/08

for childhood cancer included a combination of both radiation and alkylating chemotherapy, the risk of ovarian failure may also be increased.

Radiation therapy can affect ovarian function in two ways:

Primary (direct) failure of the ovaries can be caused by radiation that is aimed directly at or near the ovaries. The age of the person at the time of radiation and the total radiation dose can affect whether or not ovarian failure occurs. Generally, younger girls tend to have less damage to the ovaries than people who received equal doses but who were teenagers or young adults at the time of radiation. However, higher doses usually cause the ovaries to stop functioning in most females regardless of age.

Secondary (indirect) failure of the ovaries can occur as a result of radiation therapy to the brain. The pituitary gland, located in the center of the brain, regulates the production of two hormones (FSH and LH) needed for proper ovarian function. Radiation to the brain at higher doses can damage the pituitary gland, leading to low levels of these hormones.

**Surgery.** If <u>both</u> ovaries were removed (bilateral oophorectomy) during cancer therapy, this <u>always</u> results in ovarian failure. This type of ovarian failure is sometimes called "surgical menopause". If one ovary was removed (unilateral oophorectomy), menopause may occur earlier than it otherwise would have ("premature menopause").

#### What types of cancer therapy increase the risk of ovarian failure?

Females who received the following therapy may be at risk for ovarian failure:

- Radiation therapy to any of the following areas:
  - Whole abdomen
  - Pelvis
  - Lower spine (lumbar and sacral areas)
  - Total body (TBI)
  - Head/brain (cranial) if dose was 40 Gy (4000 cGy/rads) or higher
- **Chemotherapy** the class of drugs called "alkylators" can cause ovarian failure when given in high doses. Examples of these drugs are:

### Alkylating agents:

- Busulfan
- Carmustine (BCNU)
- Chlorambucil



Healthy living after treatment for childhood cancer

Female Health Issues Version 3.0 - 10/08

- Cyclophosphamide (Cytoxan®)
- Ifosfamide
- Lomustine (CCNU)
- Mechlorethamine (nitrogen mustard)
- Melphalan
- Procarbazine
- Thiotepa

#### Heavy metals:

- Carboplatin
- Cisplatin

#### Non-classical alkylators:

- Dacarbazine (DTIC)
- Temozolomide

#### • Surgery:

- Removal of one or both ovaries

### What are the effects of childhood cancer therapy on the female reproductive system?

- **1. Failure to enter puberty**. Pre-pubertal girls who received cancer therapy that results in ovarian failure will need hormonal therapy (hormones prescribed by a doctor) to progress through puberty. If this occurs, referral to an endocrinologist (hormone doctor) should be made for further evaluation and management.
- 2. Temporary cessation of menstrual cycles. Many females who were already menstruating will stop having monthly periods during their cancer therapy. In most cases, menstrual cycles will resume sometime after cancer treatment ends, although the timing of this is unpredictable. In some cases, it may take up to several years to restart menstruation. Since eggs are released before the menstrual cycles, pregnancy can occur before the menstrual periods resume. If pregnancy is undesired, birth control (contraception) should be used, even if the menstrual cycles have not resumed.
- 3. Permanent cessation of menstrual cycles (premature menopause). Menopause (the permanent cessation of menstrual cycles) occurs at an average age of 51. Females who were already menstruating prior to their cancer therapy sometimes develop ovarian failure as a result of their cancer treatment and never resume menstrual cycles. Others may resume menstrual cycles, but then stop menstruating much earlier than would normally be expected. If a woman is currently having menstrual periods



### Healthy living after treatment for childhood cancer

Female Health Issues Version 3.0 - 10/08

but received chemotherapy or radiation that can affect ovarian function or had one ovary removed, she may still be at risk for entering menopause at an early age. If a woman at risk for premature menopause desires to have children, it is best not to delay childbearing beyond the early thirties, because the period of fertility may be shortened after having cancer therapy.

- **4. Lack of female hormones.** Females with ovarian failure do not make enough estrogen. Estrogen is needed for functions other than reproduction it is very important for maintaining strong healthy bones, a healthy heart, and overall well-being. Young women with ovarian failure should see an endocrinologist (hormone specialist) for hormone replacement therapy, which will be necessary until they reach middle age.
- **5. Infertility.** Infertility is the inability to achieve a pregnancy after at least one year of unprotected intercourse. In women, infertility occurs when the ovaries cannot produce eggs (ovarian failure), or when the reproductive organs are unable to sustain a pregnancy. Infertility may be the result of surgery, radiation therapy, chemotherapy, or any combination of these. *There may also be other reasons for infertility that are unrelated to cancer therapy.*

If a woman has regular monthly menstrual periods and normal hormone levels (FSH, LH and estradiol), she is likely to be fertile and able to have a baby. If a woman does NOT have monthly menstrual periods, or if she has monthly menstrual periods ONLY with the use of supplemental hormones, or if she had to take hormones in order to enter or progress through puberty, she is likely to be infertile.

Girls who had surgical removal of both ovaries will be infertile. Girls who had surgical removal of the uterus (hysterectomy) but still have functioning ovaries can become mothers with the use of a gestational surrogate (another female who carries the pregnancy to term). Women who are infertile should discuss their options with a fertility specialist and their oncologist. The use of donor eggs may be an alternative for some women. Additional options may include adoption of a biologically unrelated child or child-free living.

- **6. Pregnancy risks.** Certain therapies used during treatment for childhood cancer can sometimes increase the risk of problems that a woman may experience during pregnancy, labor, and childbirth. The following women may be at increased risk:
  - Women who had radiation to the whole abdomen, pelvis, lower spine, or total body (TBI) may have an increased risk of miscarriage, premature delivery, or problems during labor.



Healthy living after treatment for childhood cancer

Female Health Issues Version 3.0 - 10/08

 Women who received anthracycline chemotherapy (such as doxorubicin or daunorubicin), and women who received radiation to the upper abdomen or chest may be at risk for heart problems that can worsen with pregnancy and labor (see related Health Link: "Heart Health").

Women with these risk factors should be followed closely by an obstetrician who is qualified to care for women with high-risk pregnancies.

Fortunately, in most cases, there is no increased risk of cancer or birth defects in children born to childhood cancer survivors. In rare cases, if the type of cancer in childhood was a genetic (inherited) type, then there may be a risk of passing that type of cancer on to a child. You should check with your oncologist if you are not sure whether the type of cancer you had was genetic.

#### What monitoring is recommended?

Females who have had any of the cancer treatments that may affect ovarian function should have a yearly check-up that includes careful evaluation of progression through puberty, menstrual and pregnancy history, and sexual function. Blood may be tested for hormone levels (FSH, LH, and estradiol). If any problems are detected, a referral to an endocrinologist (hormone specialist) and/or other specialists may be recommended. For women with ovarian failure, a bone density test (special type of x-ray) to check for thinning of the bones (osteoporosis) may also be recommended.

Written by Marcia Leonard RN, PNP, Long Term Follow Up Clinic, Department of Pediatric Hematology-Oncology, University of Michigan Medical Center, Ann Arbor, MI.

Reviewed by Charles Sklar MD, Julie Blatt MD, Daniel Green MD, Melissa M. Hudson MD, Wendy Landier CPNP, Smita Bhatia MD, MPH, and Peggy Kulm RN, MA.

Illustrated by Devika Bhatia.



#### Female Health Issues Version 3.0 - 10/08

# **Health Link**

#### Healthy living after treatment for childhood cancer

### Additional health information for childhood cancer survivors is available at <a href="https://www.survivorshipguidelines.org">www.survivorshipguidelines.org</a>

**Note:** Throughout this *Health Links* series, the term "childhood cancer" is used to designate pediatric cancers that may occur during childhood, adolescence, or young adulthood. *Health Links* are designed to provide health information for survivors of pediatric cancer, regardless of whether the cancer occurred during childhood, adolescence, or young adulthood.

#### **Disclaimer and Notice of Proprietary Rights**

Introduction to Late Effects Guidelines and Health Links: The "Long-Term Follow-Up Guidelines for Survivors of Childhood, Adolescent, and Young Adult Cancers" and accompanying "Health Links" were developed by the Children's Oncology Group as a collaborative effort of the Late Effects Committee and Nursing Discipline and are maintained and updated by the Children's Oncology Group's Long-Term Follow-Up Guidelines Core Committee and its associated Task Forces.

For Informational Purposes Only: The information and contents of each document or series of documents made available from by the Children's Oncology Group relating to late effects of cancer treatment and care or containing the title "Long-Term Follow-Up Guidelines for Survivors of Childhood, Adolescent, and Young Adult Cancers" or the title "Health Link", whether available in print or electronic format (including any digital format, e-mail transmission, or download from the website), shall be known hereinafter as "Informational Content". All Informational Content is for informational purposes only. The Informational Content is not intended to substitute for medical advice, medical care, diagnosis or treatment obtained from a physician or health care provider.

To cancer patients (if children, their parents or legal guardians): Please seek the advice of a physician or other qualified health provider with any questions you may have regarding a medical condition and do not rely on the Informational Content. The Children's Oncology Group is a research organization and does not provide individualized medical care or treatment.

To physicians and other healthcare providers: The Informational Content is not intended to replace your independent clinical judgment, medical advice, or to exclude other legitimate criteria for screening, health counseling, or intervention for specific complications of childhood cancer treatment. Neither is the Informational Content intended to exclude other reasonable alternative follow-up procedures. The Informational Content is provided as a courtesy, but not intended as a sole source of guidance in the evaluation of childhood cancer survivors. The Children's Oncology Group recognizes that specific patient care decisions are the prerogative of the patient, family, and healthcare provider.

No endorsement of any specific tests, products, or procedures is made by Informational Content, the Children's Oncology Group, or affiliated party or member of the Children's Oncology Group.

No Claim to Accuracy or Completeness: While the Children's Oncology Group has made every attempt to assure that the Informational Content is accurate and complete as of the date of publication, no warranty or representation, express or implied, is made as to the accuracy, reliability, completeness, relevance, or timeliness of such Informational Content. No Liability on Part of Children's Oncology Group and Related Parties/ Agreement to Indenmify and Hold Harmless the Children's Oncology Group and Related Parties:

No liability is assumed by the Children's Oncology Group or any affiliated party or member thereof for damage resulting from the use, review, or access of the Informational Content. You agree to the following terms of indemnification: (i) "Indemnified Parties" include authors and contributors to the Informational Content, all officers, directors, representatives, employees, agents, and members of the Children's Oncology Group and affiliated organizations; (ii) by using, reviewing, or accessing the Informational Content, you agree, at your own expense, to indemnify, defend and hold harmless Indemnified Parties from any and all losses, liabilities, or damages (including attorneys' fees and costs) resulting from any and all claims, causes of action, suits, proceedings, or demands related to or arising out of use, review or access of the Informational Content.

**Proprietary Rights:** The Informational Content is subject to protection under the copyright law and other intellectual property law in the United States and worldwide. The Children's Oncology Group retains excursive copyright and other right, title, and interest to the Informational Content and claims all intellectual property rights available under law. You hereby agree to help the Children's Oncology Group secure all copyright and intellectual property rights for the benefit of the Children's Oncology Group by taking additional action at a later time, action which could include signing consents and legal documents and limiting dissemination or reproduction of Informational Content.



Healthy living after treatment for childhood cancer

Finding Healthcare Version 3.0 - 10/08

# Finding and Paying for Healthcare after Treatment for Childhood Cancer

As a childhood cancer survivor, it is important for you to have regular medical check-ups, since some of the treatments that you received may increase your risk for health problems as you get older. Sometimes it is difficult to find and pay for the medical care that you need. There are several things you can do to make sure you are getting the best possible care for your needs. Here are some suggestions.

If possible, find a long-term follow-up clinic. Many childhood cancer programs have long-term follow-up clinics. If you are still followed in a childhood cancer center, or if there is a childhood cancer center near where you live, call them and find out if they have a long-term follow-up program. Long-term follow-up clinics usually screen for late effects and educate survivors about ways to lower the risk of health problems after cancer. They are generally an excellent place to get a complete health evaluation, but are not usually designed to meet the everyday healthcare needs of survivors. Also, some long-term follow-up programs are only able to follow survivors until they reach adulthood, which may mean that they can see survivors only until they reach age 18 or 21. So, even if you are attending a long-term follow-up clinic, it is also important to find a primary healthcare provider who can take care of your general medical needs.

Choose a primary healthcare provider in your community. The best primary healthcare providers for adults are usually those who specialize in family practice or internal medicine. The chance of finding a primary healthcare provider who has experience taking care of childhood cancer survivors is low, due to the rarity of serious illnesses like cancer in children. However, it is important to look for a healthcare provider who is thorough, well-trained, and a good listener. Ask friends and family members to help you identify healthcare providers with these qualities who are practicing in your area. Make an appointment for a general check-up and discuss your past medical history and health risks during this visit. It is best to do this at a time when you are well, and not when you are being seen because of an illness.

Tell your healthcare provider about the Childhood Cancer Survivor Long-Term Follow-Up Guidelines, available on the Children's Oncology Group website at <a href="https://www.survivorshipguidelines.org">www.survivorshipguidelines.org</a>. This comprehensive set of healthcare screening and management guidelines is designed for use by healthcare professionals who are providing ongoing medical follow-up for childhood cancer survivors.

<u>Organize a medical team to provide your local care.</u> Get advice from your childhood cancer doctor and your primary healthcare provider about who should be on your



#### Healthy living after treatment for childhood cancer

Finding Healthcare Version 3.0 - 10/08

medical team. Your team should always include a primary healthcare provider and a dentist. Depending on your situation, you may also need to include other professionals that are important for your continued health, such as a physical therapist or psychologist. Your primary healthcare provider can help you select these individuals and provide referrals for their services.

Share your medical records with all the members of your medical team. Ask your hospital or clinic to send copies of your treatment records to all of your new healthcare providers. If possible, ask the doctor who treated your childhood cancer to provide you with a summary of your diagnosis and treatment, future health risks, and recommended screening. Keep a copy of the summary and important sections of your pediatric medical records in a personal medical file. Be sure that every new healthcare provider you see is aware of your medical history and any special health risks you may have because of your cancer treatment. If you need help in obtaining your medical records, call the hospital, clinic, or medical center where you received your treatment.

Be a partner in the healthcare that you receive. To find out if you are getting adequate care, ask yourself the following questions:

- Do I know my cancer diagnosis and specific treatment I received?
- Do I know about the health problems that can occur after this treatment?
- Have I shared this information with my healthcare providers?
- Does my healthcare provider check periodically for health problems specifically related to my childhood cancer?
- Does my healthcare provider advise me about things I should or should not do to keep healthy after my treatment for childhood cancer?

**Explore all resources for paying for healthcare.** Healthcare is expensive and people who have had a serious illness often face many hurdles when trying to obtain adequate insurance coverage. However, you may still be able to get insurance, even with your health history. Milestones of five, seven, and ten years from the end of treatment seem to be important to insurers. Ask your healthcare provider to write a letter to the insurance company documenting your long-term remission.

If you aren't insured, you should seek assistance from social service organizations or social workers to identify possible programs to help you obtain low cost insurance. There may be State or Federal public assistance programs that you may qualify for. If you need medical care and currently do not have insurance, you can talk to your healthcare provider about arranging a payment plan for primary care services. You may be able to have lab work done for a reduced rate at your county or city health



#### Healthy living after treatment for childhood cancer

Finding Healthcare Version 3.0 - 10/08

department. If you need an evaluation by a specialist or an expensive test, ask your healthcare provider if you can be referred to a medical specialist or facility that offers discounted rates or payment plans for individuals who are uninsured.

As a survivor of childhood cancer, you have already overcome many obstacles. The process of obtaining and paying for healthcare can sometimes seem discouraging, but it is worth the effort!!

#### **Survivorship Healthcare Coverage Checklist**

#### Define your current healthcare needs. Ask yourself:

- Do I mainly need a healthcare provider for general check-ups?
- Do I have chronic health problems that require frequent medical visits?
- Do I have problems that need periodic monitoring by specialists?
- Am I on expensive prescription medications?
- Do I require prosthetic or rehab services?

#### Explore all resources for healthcare coverage:

- Private insurance coverage through a parent's or spouse's policy
- Health insurance coverage offered by your college or employer
- State or federal public assistance programs
- Discounted or free healthcare through health department clinics or church-based programs
- Low cost or free prescription programs provided by some pharmaceutical companies for people with low incomes

#### If you are insured, get the facts about your policy.

- What services are covered?
- Does your plan offer a discounted prescription program?
- Are referrals to specialists controlled through a primary care physician?
- Are limitations set on pre-existing medical conditions?
- Is coverage in effect only while the patient is a full-time student?
- Does coverage expire at certain age?

#### Ask for help in understanding current resources and locating new ones.

- Ask family members, friends, hospital or clinic insurance managers and insurance representatives to explain unclear details about insurance benefits.
- Call a clinic or hospital social worker to ask for help in finding state or community healthcare resources.



#### Healthy living after treatment for childhood cancer

Finding Healthcare Version 3.0 - 10/08

- Check out services offered by national nonprofit organizations (example, Lions Club for ocular prostheses).
- Be proactive in obtaining and maintaining health insurance coverage.
- Contact your state insurance office to get a list of insurance providers in your state.
- Call your county department of human services to find out if you qualify for healthcare through state or federal programs for people with low income or disability.
- Avoid lapses in coverage. Plan for transitions in health insurance coverage that occur with college graduation or job changes.

### Be aware of the laws that help you keep insurance benefits. The following laws apply to survivors living in the United States:

- COBRA (Consolidated Omnibus Budge Reconciliation Act) requires employers or larger businesses to make insurance available for a limited time to employees (and their dependents) who are fired or laid off.
- HIPAA (Health Insurance Portability and Accountability Act of 1996) allows people
  with pre-existing conditions to keep comprehensive insurance coverage when they
  are changing insurance plans or jobs. Certain conditions apply that may limit the
  help available to you under HIPAA. Contact your social worker, insurance provider,
  or state insurance department with questions.

#### Be persistent when meeting obstacles. Try not to get overwhelmed.

- Complete and follow through with applications.
- Appeal denials with letters of support from your healthcare provider.
- Contact groups such as Candlelighters and the National Coalition of Cancer Survivors for more information about healthcare resources.
- Don't give up!

#### **Recommended Resources:**

The National Coalition of Cancer Survivors is a patient-led advocacy organization for cancer survivors. Their booklet, "A Cancer Survivor's Almanac," lists hundreds of organizations and agencies that offer help regarding specific cancer-related issues, including finding affordable healthcare. The booklet is available on their website, <a href="https://www.canceradvocacy.org">www.canceradvocacy.org</a>. Their phone number is (877) 622-7937.

HIPAA. Information about the Health Insurance Portability and Accountability Act of 1996, which helps people with pre-existing health conditions get and keep health insurance, is available on the website of the U.S. Department of Health and Human Services at: <a href="http://cms.hhs.gov/hipaa/hipaa1/content/cons.asp">http://cms.hhs.gov/hipaa/hipaa1/content/cons.asp</a>.



Healthy living after treatment for childhood cancer

Finding Healthcare Version 3.0 - 10/08

**Candlelighters Childhood Cancer Foundation**® (CCCF) is a non-profit organization whose mission is to educate, support, serve, and advocate for families of children with cancer and childhood cancer survivors. <a href="www.candlelighters.org">www.candlelighters.org</a>. 800-366-CCCF (800-366-2223).

**Cancer Care**, a nonprofit organization dedicated to providing emotional support, information, and practical help to people with cancer and their loved ones. 1-800-813-HOPE (4673). <a href="https://www.cancercare.org">www.cancercare.org</a>.

Written by Melissa M. Hudson, MD, Sally Wiard, MSW, LCSW, and Allison Hester, RN, MSN, CPNP, After Completion of Therapy (ACT) Clinic, St. Jude Children's Research Hospital, Memphis, TN. Adapted from the CCSS Newsletter, Spring 2003, used with permission.

Reviewed by Leslie L. Robison PhD, Kevin Oeffinger MD, Peggy Kulm RN, MA, Scott Hawkins LMSW, and Octavio Zavala.



Healthy living after treatment for childhood cancer

Finding Healthcare Version 3.0 - 10/08

### Additional health information for childhood cancer survivors is available at <a href="https://www.survivorshipguidelines.org">www.survivorshipguidelines.org</a>

**Note:** Throughout this *Health Links* series, the term "childhood cancer" is used to designate pediatric cancers that may occur during childhood, adolescence, or young adulthood. *Health Links* are designed to provide health information for survivors of pediatric cancer, regardless of whether the cancer occurred during childhood, adolescence, or young adulthood.

#### Disclaimer and Notice of Proprietary Rights

Introduction to Late Effects Guidelines and Health Links: The "Long-Term Follow-Up Guidelines for Survivors of Childhood, Adolescent, and Young Adult Cancers" and accompanying "Health Links" were developed by the Children's Oncology Group as a collaborative effort of the Late Effects Committee and Nursing Discipline and are maintained and updated by the Children's Oncology Group's Long-Term Follow-Up Guidelines Core Committee and its associated Task Forces.

For Informational Purposes Only: The information and contents of each document or series of documents made available from by the Children's Oncology Group relating to late effects of cancer treatment and care or containing the title "Long-Term Follow-Up Guidelines for Survivors of Childhood, Adolescent, and Young Adult Cancers" or the title "Health Link", whether available in print or electronic format (including any digital format, e-mail transmission, or download from the website), shall be known hereinafter as "Informational Content". All Informational Content is for informational purposes only. The Informational Content is not intended to substitute for medical advice, medical care, diagnosis or treatment obtained from a physician or health care provider.

To cancer patients (if children, their parents or legal guardians): Please seek the advice of a physician or other qualified health provider with any questions you may have regarding a medical condition and do not rely on the Informational Content. The Children's Oncology Group is a research organization and does not provide individualized medical care or treatment.

To physicians and other healthcare providers: The Informational Content is not intended to replace your independent clinical judgment, medical advice, or to exclude other legitimate criteria for screening, health counseling, or intervention for specific complications of childhood cancer treatment. Neither is the Informational Content intended to exclude other reasonable alternative follow-up procedures. The Informational Content is provided as a courtesy, but not intended as a sole source of guidance in the evaluation of childhood cancer survivors. The Children's Oncology Group recognizes that specific patient care decisions are the prerogative of the patient, family, and healthcare provider.

No endorsement of any specific tests, products, or procedures is made by Informational Content, the Children's Oncology Group, or affiliated party or member of the Children's Oncology Group.

No Claim to Accuracy or Completeness: While the Children's Oncology Group has made every attempt to assure that the Informational Content is accurate and complete as of the date of publication, no warranty or representation, express or implied, is made as to the accuracy, reliability, completeness, relevance, or timeliness of such Informational Content.

No Liability on Part of Children's Oncology Group and Related Parties/ Agreement to Indenmify and Hold Harmless the Children's Oncology Group and Related Parties:

No liability is assumed by the Children's Oncology Group or any affiliated party or member thereof for damage resulting from the use, review, or access of the Informational Content.

You agree to the following terms of indemnification: (i) "Indemnified Parties" include authors and contributors to the Informational Content, all officers, directors, representatives, employees, agents, and members of the Children's Oncology Group and affiliated organizations; (ii) by using, reviewing, or accessing the Informational Content, you agree, at your own expense, to indemnify, defend and hold harmless Indemnified Parties from any and all losses, liabilities, or damages (including attorneys' fees and costs) resulting from any and all claims, causes of action, suits, proceedings, or demands related to or arising out of use, review or access of the Informational Content.

**Proprietary Rights:** The Informational Content is subject to protection under the copyright law and other intellectual property law in the United States and worldwide. The Children's Oncology Group retains excursive copyright and other right, title, and interest to the Informational Content and claims all intellectual property rights available under law. You hereby agree to help the Children's Oncology Group secure all copyright and intellectual property rights for the benefit of the Children's Oncology Group by taking additional action at a later time, action which could include signing consents and legal documents and limiting dissemination or reproduction of Informational Content.



GI Health Version 3.0 - 10/08

#### **Gastrointestinal Health after Childhood Cancer**

Treatment for childhood cancer can sometimes cause scarring and chronic problems of the intestines (bowel) or other parts of the gastrointestinal (GI) system. It is important to know about the GI system so that you can recognize symptoms and keep your GI system healthy.

#### How does the gastrointestinal system work?

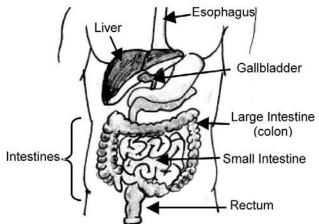
The GI system (also known as "the digestive system") is a group of organs that are joined in a long, twisting tube from the mouth to the anus. The purpose of the GI system is to digest (break down) the food that we eat. This allows the body to use food to build and nourish cells and provide energy.

#### What types of GI problems can arise after treatment?

The types of problems can vary depending on the treatment that was given. Generally, GI problems occurring after treatment for childhood cancer are related to surgery or radiation. The effects depend on the location of the surgery, the radiation treatment field, and the dose of radiation received.

Problems that can develop include:

- Bowel obstruction (blockage of the intestines) – the risk is higher for people who have had a combination of abdominal radiation and surgery.
- Esophageal stricture (scarring and narrowing of the tube that delivers food from the mouth to the stomach) - this is usually a result of radiation and can cause problems with swallowing.
- Gallstones (solid deposits of cholesterol or calcium salts that form in the gallbladder or bile ducts) the risk is increased in people who had abdominal radiation.
- **Hepatic fibrosis** or cirrhosis (scarring of the liver) the risk is increased for people who received radiation to the abdomen, or for those with a chronic liver infection (hepatitis).



#### Healthy living after treatment for childhood cancer

GI Health Version 3.0 - 10/08

- Chronic enterocolitis (inflammation of the intestines resulting in chronic diarrhea and abdominal pain) the risk is increased after abdominal or pelvic radiation.
- Colorectal cancer (cancer of the large intestine) the risk is increased for people who had abdominal or pelvic radiation (see related Health Link "Colorectal Cancer").

#### What treatments increase the risk for developing a gastrointestinal problem?

- <u>Surgery</u> involving the abdomen or pelvis
- Radiation at doses of 30 Gy (3000 cGy/rads) or higher to the:
  - Neck
  - Chest
  - Abdomen
  - Pelvis

#### Other risk factors include:

- History of bowel adhesions (scarring)
- History of bowel obstruction (blockage)
- History of chronic graft-versus-host disease (cGVHD) of the intestinal tract
- Family history of colorectal or esophageal cancer
- Family history of gallstones
- Tobacco use

#### What are the possible symptoms of a gastrointestinal problem?

- Chronic acid reflux (heartburn)
- Difficult or painful swallowing
- Chronic nausea or vomiting
- Abdominal pain
- Chronic diarrhea
- Chronic constipation
- Black tarry stools or blood in stool
- Weight loss
- Changes in appetite
- Abdominal distension/feeling bloated
- Jaundice/yellow eyes, yellow skin (see related Health Link: "Liver Health")

If you develop any of these symptoms, see your healthcare provider. Symptoms that come on quickly or are severe (such as the sudden onset of abdominal pain and vomiting) may indicate a more urgent problem (such as a bowel obstruction) requiring immediate medical evaluation.



Healthy living after treatment for childhood cancer

GI Health Version 3.0 - 10/08

#### What medical tests are used to screen for a gastrointestinal problem?

Screening for problems affecting the GI system involves an annual physical examination by a qualified health care professional. X-rays, blood tests, and testing for small amounts of blood in the stool (called the guaiac test) are sometimes needed. An **ultrasound** may be needed if gallstones or gallbladder problems are suspected. Additionally, certain tests that examine the inside of the colon (**colonoscopy**) or esophagus (**endoscopy**) with special instruments are sometimes needed.

#### What can be done to prevent gastrointestinal problems?

#### • Develop a healthy nutrition plan. Suggestions for a healthy diet include:

- Choose a variety of foods from all the food groups. Use the Food Guide Pyramid (<u>www.mypyramid.gov</u>) to help choose foods for a well-balanced meal plan.
- Eat 5 or more servings a day of fruits and vegetables, including citrus fruits and dark-green and deep-yellow vegetables.
- When drinking juice, choose 100% fruit or vegetable juice, and limit to about 4 ounces a day.
- Eat plenty of high fiber foods, such as whole grain breads, rice, pasta and cereals. Avoid foods high in sugars (such as candy, sweetened cereals, and sodas).
- Buy a new fruit, vegetable, low-fat food, or whole grain product each time you shop for groceries.
- Decrease the amount of fat in your meals by baking, broiling or boiling foods and not eating fried foods.
- Limit intake of red meat by substituting fish, chicken, turkey or beans. When you eat meat, select leaner cuts and smaller portions.
- Limit fried and high-fat foods, such as fries, snack chips, cheeseburgers, and pizza.
- Choose low-fat milk and dairy products.
- Avoid salt cured, smoked, charbroiled and pickled foods.
- Be sure that you eat foods rich in calcium, such as milk, yogurt and dark green vegetables.

#### Avoid cancer-promoting habits

- Do not smoke or use tobacco products.
- Avoid second-hand smoke when at all possible.



Healthy living after treatment for childhood cancer

GI Health Version 3.0 - 10/08

#### • If you drink alcohol, use moderation

- Heavy drinkers (people who drink two or more hard drinks per day), especially those who use tobacco, have a higher risk of GI cancer and other gastrointestinal problems.
- Limiting the use of alcohol can reduce these risks.

Written by Sharon M. Castellino MD, Department of Pediatrics, Hematology/Oncology, Wake Forest University Health Sciences, Winston-Salem, NC, and Sheila Shope, RN, FNP, After Completion of Therapy (ACT) Clinic, St. Jude Children's Hospital, Memphis, TN.

Reviewed by Jacqueline Casillas MD, Melissa M. Hudson MD, Wendy Landier CPNP, and Joan Darling PhD.

Illustrated by Devika Bhatia



Healthy living after treatment for childhood cancer

GI Health Version 3.0 - 10/08

### Additional health information for childhood cancer survivors is available at www.survivorshipquidelines.org

**Note:** Throughout this *Health Links* series, the term "childhood cancer" is used to designate pediatric cancers that may occur during childhood, adolescence, or young adulthood. *Health Links* are designed to provide health information for survivors of pediatric cancer, regardless of whether the cancer occurred during childhood, adolescence, or young adulthood.

Introduction to Late Effects Guidelines and Health Links: The "Long-Term Follow-Up Guidelines for Survivors of Childhood, Adolescent, and Young Adult Cancers" and accompanying "Health Links" were developed by the Children's Oncology Group as a collaborative effort of the Late Effects Committee and Nursing Discipline and are maintained and updated by the Children's Oncology Group's Long-Term Follow-Up Guidelines Core Committee and its associated Task Forces. Disclaimer and Notice of Proprietary Rights

Introduction to Late Effects Guidelines and Health Links: The "Long-Term Follow-Up Guidelines for Survivors of Childhood, Adolescent, and Young Adult Cancers" and accompanying "Health Links" were developed by the Children's Oncology Group as a collaborative effort of the Late Effects Committee and Nursing Discipline.

For Informational Purposes Only: The information and contents of each document or series of documents made available from by the Children's Oncology Group relating to late effects of cancer treatment and care or containing the title "Long-Term Follow-Up Guidelines for Survivors of Childhood, Adolescent, and Young Adult Cancers" or the title "Health Link", whether available in print or electronic format (including any digital format, e-mail transmission, or download from the website), shall be known hereinafter as "Informational Content". All Informational Content is for informational purposes only. The Informational Content is not intended to substitute for medical advice, medical care, diagnosis or treatment obtained from a physician or health care provider.

To cancer patients (if children, their parents or legal guardians): Please seek the advice of a physician or other qualified health provider with any questions you may have regarding a medical condition and do not rely on the Informational Content. The Children's Oncology Group is a research organization and does not provide individualized medical care or treatment.

To physicians and other healthcare providers: The Informational Content is not intended to replace your independent clinical judgment, medical advice, or to exclude other legitimate criteria for screening, health counseling, or intervention for specific complications of childhood cancer treatment. Neither is the Informational Content intended to exclude other reasonable alternative follow-up procedures. The Informational Content is provided as a courtesy, but not intended as a sole source of guidance in the evaluation of childhood cancer survivors. The Children's Oncology Group recognizes that specific patient care decisions are the prerogative of the patient, family, and healthcare provider.

No endorsement of any specific tests, products, or procedures is made by Informational Content, the Children's Oncology Group, or affiliated party or member of the Children's Oncology Group.

No Claim to Accuracy or Completeness: While the Children's Oncology Group has made every attempt to assure that the Informational Content is accurate and complete as of the date of publication, no warranty or representation, express or implied, is made as to the accuracy, reliability, completeness, relevance, or timeliness of such Informational Content. No Liability on Part of Children's Oncology Group and Related Parties/ Agreement to Indemnify and Hold Harmless the Children's Oncology Group and Related Parties:

No liability is assumed by the Children's Oncology Group or any affiliated party or member thereof for damage resulting from the use, review, or access of the Informational Content. You agree to the following terms of indemnification: (i) "Indemnified Parties" include authors and contributors to the Informational Content, all officers, directors, representatives, employees, agents, and members of the Children's Oncology Group and affiliated organizations; (ii) by using, reviewing, or accessing the Informational Content, you agree, at your own expense, to indemnify, defend and hold harmless Indemnified Parties from any and all losses, liabilities, or damages (including attorneys' fees and costs) resulting from any and all claims, causes of action, suits, proceedings, or demands related to or arising out of use, review or access of the Informational Content.

Proprietary Rights: The Informational Content is subject to protection under the copyright law and other intellectual property law in the United States and worldwide. The Children's Oncology Group retains excursive copyright and other right, title, and interest to the Informational Content and claims all intellectual property rights available under law. You hereby agree to help the Children's Oncology Group secure all copyright and intellectual property rights for the benefit of the Children's Oncology Group by taking additional action at a later time, action which could include signing consents and legal documents and limiting dissemination or reproduction of Informational Content.



Healthy living after treatment for childhood cancer

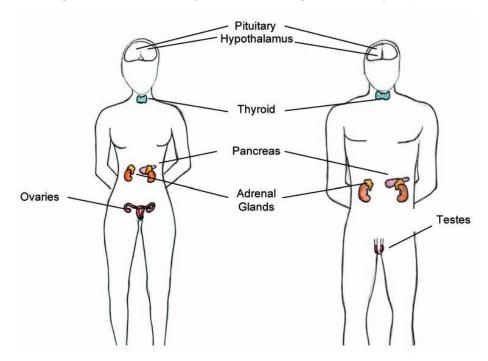
Growth Hormone Deficiency Version 3.0 - 10/08

# Endocrine Problems after Childhood Cancer: Growth Hormone Deficiency

Some people who were treated for cancer during childhood may develop endocrine (hormone) problems as a result of changes in the function of a complex system of glands known as the endocrine system.

#### What is the endocrine system?

The endocrine system is a group of glands that regulates many body functions including growth, puberty, energy level, urine production, and stress response. Glands of the endocrine system include the pituitary, hypothalamus, thyroid, adrenals, pancreas, ovaries (in females), and testes (in males). The hypothalamus and pituitary are sometimes called the "master glands" because they control many of the other glands in the endocrine system. Unfortunately, some treatments given for childhood cancer can damage the endocrine system, resulting in a variety of problems.



#### What are hormones?

Hormones are chemical messengers that carry information from the endocrine glands through the bloodstream to the body's cells. The endocrine system makes many hormones (such as growth hormone, sex hormones, adrenal and thyroid hormones) that work together to maintain specific bodily functions.



Healthy living after treatment for childhood cancer

Growth Hormone Deficiency Version 3.0 - 10/08

#### What is growth hormone deficiency?

Growth hormone (GH) is made by the pituitary gland. In order for children to grow to their full height potential, they need adequate amounts of GH. GH works with thyroid hormone, exercise, proper nutrition, and rest to help children and teenagers grow. GH also helps maintain normal blood sugar levels and is needed for the normal development of teeth. In addition to helping with bone growth, GH affects how well the heart and blood vessels work, how the body uses fat, makes muscle, and strengthens bones, and generally influences overall health throughout life. In healthy people, GH production continues into adulthood. Adults need small amounts of GH to maintain proper amounts of fat, muscle and bone. GH may also play a role in regulating mood and emotion.

Cancer treatments, such as radiation or surgery to structures in the head or brain, may cause malfunction of the glands that control growth. As a result, the pituitary gland may not make enough GH, resulting in growth hormone deficiency. GH deficiency can also occur in people who have never had cancer treatment.

#### Signs and symptoms of growth hormone deficiency

Slowing of growth (height) is one of the most obvious signs of GH deficiency in children. A GH deficient child usually grows less than 2 inches per year. Children with GH deficiency are smaller and tend to look younger than children their same age, but they usually have normal body proportions.

Adults who have GH deficiency may have a variety of different physical symptoms, such as thinning of the bones, decreased muscle strength, increased body fat, or high blood cholesterol levels. Adults may also have emotional symptoms such as feeling tired, anxious, irritable, gloomy, unmotivated, or having a decreased interest in sex.

#### Risk factors for growth hormone deficiency

Risk factors related to treatment for cancer during childhood include:

- Cancer treatment before reaching adult height, especially in very young patients
- Radiation to any of the following areas:
  - Brain (cranial)
  - Eye or eye socket (orbit)
  - Ear or infratemporal region (midfacial area behind the cheekbones)
  - Nasopharynx (area above the roof of the mouth)
  - Total body (TBI)



Healthy living after treatment for childhood cancer

Growth Hormone Deficiency Version 3.0 - 10/08

• Surgery to the brain, especially the central region of the brain where the pituitary gland is located (suprasellar region)

#### Recommended screening after cancer treatment

All childhood cancer survivors should have a **yearly physical examination** including measurement of height and weight, and assessment of pubertal status, nutritional status, and overall well-being. **For patients with the risk factors listed above, this screening should be done every 6 months until growth is completed**. If there are signs of poor growth, an x-ray of the wrist (**bone age x-ray**) should be done. Other possible causes of growth problems, such as low thyroid function, should also be checked.

If GH deficiency is suspected, your healthcare provider will probably refer you to an endocrinologist (doctor who specializes in hormone problems). The endocrinologist will do more specific tests to evaluate the problem.

#### How is growth hormone deficiency treated?

If GH deficiency is detected, your endocrinologist will suggest treatment options for you. Usually this involves supplementing or replacing the GH that your pituitary gland is not making on its own. Synthetic GH is given by injection. GH is usually given for several years, until the person reaches an acceptable adult height or the greatest possible height. Your endocrinologist can give you information about how much growth is possible on GH therapy. Treatment options for GH deficiency that persists into adulthood should be discussed on an individual basis with your endocrinologist.

Written by Debra Eshelman, RN, MSN, CPNP, After the Cancer Experience (ACE) Pediatric and Young Adult Survivor Programs, Children's Medical Center of Dallas and the University of Texas Southwestern Medical Center, Dallas, TX.

Reviewed by Lillian R. Meacham MD, Priscilla Rieves, MS, RN, CPNP, Charles Sklar MD, Julie Blatt MD, Melissa M. Hudson MD, Winnie Kittiko RN, MS, and Sarah Bottomley MN, RN, CPNP, CPON®.

Illustrated by Devika Bhatia



Healthy living after treatment for childhood cancer

Growth Hormone Deficiency Version 3.0 - 10/08

### Additional health information for childhood cancer survivors is available at <a href="https://www.survivorshipguidelines.org">www.survivorshipguidelines.org</a>

**Note:** Throughout this *Health Links* series, the term "childhood cancer" is used to designate pediatric cancers that may occur during childhood, adolescence, or young adulthood. *Health Links* are designed to provide health information for survivors of pediatric cancer, regardless of whether the cancer occurred during childhood, adolescence, or young adulthood.

#### Disclaimer and Notice of Proprietary Rights

Introduction to Late Effects Guidelines and Health Links: The "Long-Term Follow-Up Guidelines for Survivors of Childhood, Adolescent, and Young Adult Cancers" and accompanying "Health Links" were developed by the Children's Oncology Group as a collaborative effort of the Late Effects Committee and Nursing Discipline and are maintained and updated by the Children's Oncology Group's Long-Term Follow-Up Guidelines Core Committee and its associated Task Forces.

For Informational Purposes Only: The information and contents of each document or series of documents made available from by the Children's Oncology Group relating to late effects of cancer treatment and care or containing the title "Long-Term Follow-Up Guidelines for Survivors of Childhood, Adolescent, and Young Adult Cancers" or the title "Health Link", whether available in print or electronic format (including any digital format, e-mail transmission, or download from the website), shall be known hereinafter as "Informational Content". All Informational Content is for informational purposes only. The Informational Content is not intended to substitute for medical advice, medical care, diagnosis or treatment obtained from a physician or health care provider.

To cancer patients (if children, their parents or legal guardians): Please seek the advice of a physician or other qualified health provider with any questions you may have regarding a medical condition and do not rely on the Informational Content. The Children's Oncology Group is a research organization and does not provide individualized medical care or treatment.

To physicians and other healthcare providers: The Informational Content is not intended to replace your independent clinical judgment, medical advice, or to exclude other legitimate criteria for screening, health counseling, or intervention for specific complications of childhood cancer treatment. Neither is the Informational Content intended to exclude other reasonable alternative follow-up procedures. The Informational Content is provided as a courtesy, but not intended as a sole source of guidance in the evaluation of childhood cancer survivors. The Children's Oncology Group recognizes that specific patient care decisions are the prerogative of the patient, family, and healthcare provider.

No endorsement of any specific tests, products, or procedures is made by Informational Content, the Children's Oncology Group, or affiliated party or member of the Children's Oncology Group.

No Claim to Accuracy or Completeness: While the Children's Oncology Group has made every attempt to assure that the Informational Content is accurate and complete as of the date of publication, no warranty or representation, express or implied, is made as to the accuracy, reliability, completeness, relevance, or timeliness of such Informational Content.

No Liability on Part of Children's Oncology Group and Related Parties/ Agreement to Indennify and Hold Harmless the Children's Oncology Group and Related Parties:

No liability is assumed by the Children's Oncology Group or any affiliated party or member thereof for damage resulting from the use, review, or access of the Informational Content.

You agree to the following terms of indemnification: (i) "Indemnified Parties" include authors and contributors to the Informational Content, all officers, directors, representatives, employees, agents, and members of the Children's Oncology Group and affiliated organizations; (ii) by using, reviewing, or accessing the Informational Content, you agree, at your own expense, to indemnify, defend and hold harmless Indemnified Parties from any and all losses, liabilities, or damages (including attorneys' fees and costs) resulting from any and all claims, causes of action, suits, proceedings, or demands related to or arising out of use, review or access of the Informational Content.

Proprietary Rights: The Informational Content is subject to protection under the copyright law and other intellectual property law in the United States and worldwide. The Children's Oncology Group retains excursive copyright and other right, title, and interest to the Informational Content and claims all intellectual property rights available under law. You hereby agree to help the Children's Oncology Group secure all copyright and intellectual property rights for the benefit of the Children's Oncology Group by taking additional action at a later time, action which could include signing consents and legal documents and limiting dissemination or reproduction of Informational Content.



Hearing Loss Version 3.0 - 10/08

#### Hearing Loss after Treatment for Childhood Cancer

Some chemotherapy drugs, other medications, or radiation needed for treatment of childhood cancer can damage hearing. Hearing loss interferes with daily living. If you received these treatments, it is important to have your hearing checked and to obtain treatment if hearing loss is found.

#### How do the ears work?

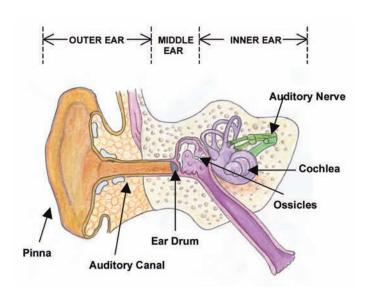
It's easier to understand hearing loss if you understand how the ears work. The ear is made up of three main parts, known as the outer, middle, and inner ear.

#### Outer ear

Sound waves travel through the air and first enter the body through the outer ear. The part of the ear that can be seen outside the body is called the pinna. The pinna collects and funnels sound into the auditory (ear) canal. The auditory canal is like a tunnel. It makes the sound louder and directs it toward the middle ear.

#### Middle Ear

The eardrum separates the outer ear from the middle ear, a chamber that is normally filled with air. Inside the middle ear are three tiny bones (ossicles) that form a chain connecting the eardrum to the opening of the inner ear. Sound waves cause the eardrum to vibrate. These vibrations cause the three tiny bones in the middle ear to move, transmitting the sound to the inner ear.



#### Inner Ear

The inner ear is known as the cochlea, and it is filled with fluid. The cochlea contains thousands of tiny nerve endings, known as sensory hair cells. Sounds travels in waves through the fluid of the inner ear. The sensory hair cells change the sound waves into nerve impulses that are sent to the brain by way of the auditory nerve (also known as



#### Healthy living after treatment for childhood cancer

Hearing Loss Version 3.0 - 10/08

the eighth cranial nerve). In the cochlea, the sensory hair cells are arranged in order of pitch, from low-pitched sounds (such as a man's voice) to very high-pitched sounds (such as a bird's chirping). Each hair cell is sensitive to a specific range of pitches.

#### What are the types of hearing loss?

Hearing loss that occurs in the outer or middle ear is called a **conductive hearing loss**. This means that the hearing loss is due to a problem in transmission of sound from the air to the inner ear. An example of this would be changes in hearing because of fluid collection in the middle ear. Sometimes this happens when people have ear infections. The fluid "muffles" the sound when it is traveling through the middle ear.

Hearing loss that results from damage to the inner ear or auditory nerve is called **sensorineural hearing loss**. An example of this would be damage to the sensory hair cells in the inner ear from chemotherapy. Even though sound waves still move through the inner ear fluid, they can no longer be changed into nerve impulses, so the sound does not reach the brain. Sensory hair cells that process high-pitched sounds are usually damaged first, followed by damage to the sensory hair cells that process lower-pitched sounds.

Hearing loss with both conductive and sensorineural components is called **mixed hearing loss**.

#### What types of cancer therapy increase the risk of hearing loss?

The following cancer treatments can potentially cause hearing loss:

- Chemotherapy from the "platinum" group, such as cisplatin or high doses of carboplatin
- High doses of radiation (30 Gy or 3000 cGy/rads or higher) to the head or brain, especially when the beam is directed at the brainstem or ear
- Surgery involving the brain, ear or auditory (eighth cranial) nerve
- Certain antibiotics (medicines used to treat infections) and diuretics (medicines that help the body get rid of excess water)

#### What are the effects of childhood cancer treatment on hearing?

High doses of radiation to the ear or brain can cause inflammation or ear wax buildup in the outer ear, problems with fluid buildup in the middle ear, or stiffness of the eardrum or middle ear bones. Any of these problems can result in conductive hearing loss. Radiation can also damage the sensory hair cells in the inner ear, causing



#### Healthy living after treatment for childhood cancer

Hearing Loss Version 3.0 - 10/08

sensorineural hearing loss. Damage from radiation may affect one or both ears, depending on the area of radiation treatment. Conductive hearing loss may improve over time, but sensorineural hearing loss is usually permanent.

Platinum chemotherapy can cause damage to sensory hair cells in the inner ear, resulting in sensorineural hearing loss. Most often, the effect is similar in both ears and is permanent.

#### What are the symptoms of hearing loss?

Symptoms of hearing loss may include:

- Ringing or tinkling sounds in the ear
- Difficulty hearing in the presence of background noises
- Not paying attention to sounds (such as voices, environmental noises)
- School problems (see related Health Link: "Educational Issues Following Treatment for Childhood Cancer")
- Some people may have no symptoms at all

#### What monitoring is recommended?

Testing should be done by an experienced audiologist (a professional trained in hearing disorders).

- Hearing is usually evaluated by a series of tests. During an audiogram, the per son wears earphones and listens for sounds of different pitches and different degrees of loudness. Speech audiometry tests the person's ability hear single words and sentences. Tympanometry tests the status of the middle ear and the movement of the eardrum in response to a puff of air.
- People who are not able to have an audiogram (such as those who are too young or who cannot understand the test instructions) can have their hearing tested using Brainstem Auditory Evoked Response (BAER). The person having this test is usually given medicine so that they go to sleep, and then their brainwave responses to various sounds are recorded.

#### How often should hearing be tested?

Everyone who had cancer treatment that can affect the ears (such as cisplatin, high doses of carboplatin, high doses of radiation to the brain) should have their hearing tested at least once following completion of treatment. The need for additional testing depends on the type and dosage of cancer treatments that were used. If



Healthy living after treatment for childhood cancer

Hearing Loss Version 3.0 - 10/08

hearing loss is found, testing should be repeated yearly or as advised by an audiologist. In addition, hearing should be tested anytime a hearing problem is suspected.

#### What can be done if hearing loss is detected?

If hearing loss is detected, it is important to have an evaluation by an audiologist or otologist (doctor who specializes in hearing disorders). Hearing loss can cause problems with a person's ability to communicate and carry out daily activities. Younger children are at higher risk for school, learning, and social difficulties, and problems with language development. It is therefore very important for a person with hearing loss to find the services that will best help to make the most of their ability to communicate well. There are many options available, and these can be used in various combinations, depending on the hearing problem.

**Hearing aids** make sounds louder. Several types are available, depending on the age and size of the person and the extent of hearing loss. Most children under 12 years of age wear a behind-the-ear model to allow for adjustments as the child grows. These are available in a variety of colors – allowing for personalization and assisting with the child's acceptance of the hearing aid. Teenagers and adults may benefit from a smaller, in-the-ear or in-the-canal model. It is very important that the hearing aid batteries are fresh and that the hearing aid is turned to the "on" position when in use.

**Auditory trainers** (also known as "FM trainers") are devices that are particularly useful in the school setting. The person who is speaking (usually the teacher) wears a microphone that transmits sound over FM radio waves. The person with hearing loss wears a receiver that picks up the sound. This device can be worn alone or attached to the hearing aid and allows the person with hearing loss to hear the speaker clearly, even in a noisy environment.

Other assistive devices are also available for people with hearing loss. These include telephone amplifiers and teletypewriters (TTYs – sometimes also referred to as Telephone Devices for the Deaf or TDDs). Specialized appliances designed for people with hearing loss include alarm clocks that vibrate and smoke detectors with flashing lights. Closed captioning for television is widely available. The Internet is also a helpful communication tool for people with hearing loss, providing options such as e-mail, on-line discussions, and access to information via websites. Newer pagers offer text messaging, instant messaging, Internet access, and photo transmission.

**Telecommunication relay services** are available in video and voice/text formats. The video relay service is internet-based and allows a person using signed language



#### Healthy living after treatment for childhood cancer

Hearing Loss Version 3.0 - 10/08

to communicate via a video interpreter, who translates the signed language into voice or text. The voice/text relay service allows a person using a teletypewriter to communicate through an operator, who then relays the message to the hearing person in spoken form.

Cochlear implants may be an option for people with profound hearing loss who are unable to benefit from hearing aids. These electronic devices are surgically placed behind the ear and electrodes are threaded into the inner ear. A microphone and speech processor are then used to transmit sound to the electrodes, stimulating the auditory nerve and allowing sound perception by the brain. After the cochlear implant is installed, auditory training is given for a period of time to teach the individual to recognize and interpret sounds.

Alternate or supplementary communication methods, including speechreading, signed language and cued speech, are available for people with significant hearing loss. Spoken language may also be an option, but usually requires an intensive educational approach with speech therapy. In the United States, healthcare organizations that receive federal funding are required to provide sign language interpreters when requested by a patient.

Community and educational resources in the United States include services through local public school districts or referral agencies (available under the IDEA legislation, PL 105-17), such as intensive speech therapy and auditory trainers for classroom use. Sometimes special accommodations, such as seating in the front of the classroom are all that is needed, but this usually requires that the parent request an Individualized Education Plan (IEP) for the child through the school district (see related Health Link: "Educational Issues Following Treatment for Childhood Cancer"). Many hospitals have a teacher or school liaison that can assist with arranging for the IEP and other specialized services that may be needed. The Americans with Disabilities Act (ADA, PL 101-336) guarantees people with hearing loss equal access to public events, spaces and opportunities, including text telephones and telephone amplifiers in public places, and assistive listening devices in theaters. Some theaters also offer special showings of newly released movies with captioning.

#### What can I do to protect my hearing?

If you have experienced hearing loss, or have received therapy that has the potential to damage your hearing, you should discuss this with your healthcare provider. Be sure to obtain prompt evaluation and treatment for ear infections, swimmer's ear, and earwax impaction. Whenever possible, ask your healthcare provider to consider alternatives to medications that have the potential to cause further hearing loss, including certain



#### Healthy living after treatment for childhood cancer

Hearing Loss Version 3.0 - 10/08

antibiotics (aminoglycosides such as gentamicin), certain diuretics ("loop" diuretics, such as furosemide), salicylates (such as aspirin) and medications for high iron levels. You should also take care to protect your ears from loud noises. In fact, loud noises can cause significant damage to your ears. Examples of items and activities that can be hazardous to your hearing include:

<b>Appliances</b>	Occupations	Recreation	
Power saws	Firefighters	Hunting	
Vacuum cleaners	Construction workers	Boating or water skiing	
	Farmers		
Lawn mowers	Airport workers	Motorcycling or four-wheeling	
Yard trimmers or leaf blowers	Cab, truck, and bus drivers	Stereo headphones	
	Hair stylists (due to constant exposure to loud hair dryers)	Amplifiers	

If you cannot avoid exposure to noise, you should:

- Wear hearing protectors such as ear plugs or ear muffs
- Limit periods of exposure to noise (for example, if you are at a loud concert go to a quieter area for a while to give your ears a break)
- Be aware of the noise in your environment and take control of it when you can.

Written by Wendy Landier, RN, MSN, CPNP, CPON®, Survivorship Clinic, City of Hope National Medical Center, Duarte, CA. Portions adapted from "Noise and Hearing Loss, Do You Know - An Educational Series for Patients and Their Families," St. Jude Children's Research Hospital, Memphis, TN (used with permission).

Reviewed by Kathleen Ruccione RN, MPH, FAAN, CPON®, Debra Friedman MD, Smita Bhatia MD, MPH, Louis S. Constine MD, Melissa M. Hudson MD, and Revonda Mosher RN, MSN, CPNP, CPON®.

Illustrated by Devika Bhatia.



Healthy living after treatment for childhood cancer

Hearing Loss Version 3.0 - 10/08

### Additional health information for childhood cancer survivors is available at <a href="https://www.survivorshipguidelines.org">www.survivorshipguidelines.org</a>

**Note:** Throughout this *Health Links* series, the term "childhood cancer" is used to designate pediatric cancers that may occur during childhood, adolescence, or young adulthood. *Health Links* are designed to provide health information for survivors of pediatric cancer, regardless of whether the cancer occurred during childhood, adolescence, or young adulthood.

#### **Disclaimer and Notice of Proprietary Rights**

Introduction to Late Effects Guidelines and Health Links: The "Long-Term Follow-Up Guidelines for Survivors of Childhood, Adolescent, and Young Adult Cancers" and accompanying "Health Links" were developed by the Children's Oncology Group as a collaborative effort of the Late Effects Committee and Nursing Discipline and are maintained and updated by the Children's Oncology Group's Long-Term Follow-Up Guidelines Core Committee and its associated Task Forces. For Informational Purposes Only: The information and contents of each document or series of documents made available from by the Children's Oncology Group relating to late effects of cancer treatment and care or containing the title "Long-Term Follow-Up Guidelines for Survivors of Childhood, Adolescent, and Young Adult Cancers" or the title "Health Link", whether available in print or electronic format (including any digital format, e-mail transmission, or download from the website), shall be known hereinafter as "Informational Content". All Informational Content is for informational purposes only. The Informational Content is not intended to substitute for medical advice, medical care, diagnosis or treatment obtained from a physician or health care provider.

To cancer patients (if children, their parents or legal guardians): Please seek the advice of a physician or other qualified health provider with any questions you may have regarding a medical condition and do not rely on the Informational Content. The Children's Oncology Group is a research organization and does not provide individualized medical care or treatment.

To physicians and other healthcare providers: The Informational Content is not intended to replace your independent clinical judgment, medical advice, or to exclude other legitimate criteria for screening, health counseling, or intervention for specific complications of childhood cancer treatment. Neither is the Informational Content intended to exclude other reasonable alternative follow-up procedures. The Informational Content is provided as a courtesy, but not intended as a sole source of guidance in the evaluation of childhood cancer survivors. The Children's Oncology Group recognizes that specific patient care decisions are the prerogative of the patient, family, and healthcare provider.

No endorsement of any specific tests, products, or procedures is made by Informational Content, the Children's Oncology Group, or affiliated party or member of the Children's Oncology Group.

No Claim to Accuracy or Completeness: While the Children's Oncology Group has made every attempt to assure that the Informational Content is accurate and complete as of the date of publication, no warranty or representation, express or implied, is made as to the accuracy, reliability, completeness, relevance, or timeliness of such Informational Content.

No Liability on Part of Children's Oncology Group and Related Parties/ Agreement to Indenmify and Hold Harmless the Children's Oncology Group and Related Parties:

No liability is assumed by the Children's Oncology Group or any affiliated party or member thereof for damage resulting from the use, review, or access of the Informational Content.

You agree to the following terms of indemnification: (i) "Indemnified Parties" include authors and contributors to the Informational Content, all officers, directors, representatives, employees, agents, and members of the Children's Oncology Group and affiliated organizations; (ii) by using, reviewing, or accessing the Informational Content, you agree, at your own expense, to indemnify, defend and hold harmless Indemnified Parties from any and all losses, liabilities, or damages (including attorneys' fees and costs) resulting from any and all claims, causes of action, suits, proceedings, or demands related to or arising out of use, review or access of the Informational Content.

**Proprietary Rights:** The Informational Content is subject to protection under the copyright law and other intellectual property law in the United States and worldwide. The Children's Oncology Group retains excursive copyright and other right, title, and interest to the Informational Content and claims all intellectual property rights available under law. You hereby agree to help the Children's Oncology Group secure all copyright and intellectual property rights for the benefit of the Children's Oncology Group by taking additional action at a later time, action which could include signing consents and legal documents and limiting dissemination or reproduction of Informational Content.



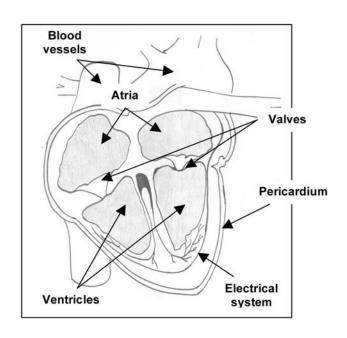
Heart Health Version 3.0 - 10/08

# Keeping Your Heart Healthy after Treatment for Childhood Cancer

Most childhood cancer survivors do not develop heart problems; however, certain types of cancer treatment given during childhood can sometimes result in problems with the heart. Since heart problems may occur many years after cancer treatment, it is important for childhood cancer survivors to be aware of any treatments they may have received that can affect the heart. That way, they can take steps to keep their heart healthy, including regular medical check-ups and tests to monitor heart function. And if a problem develops, it can be detected and treated early.

#### How does the heart work?

The heart is a muscular organ that is at the center of the body's circulatory system. The heart is responsible for pumping blood with oxygen and nutrients to body tissues. There are four chambers (two atria and two ventricles) within the heart that work together to pump blood. Valves direct the flow of blood through the heart chambers and into the blood vessels. The rhythm of heart contraction and rate of the heartbeat are coordinated by nerves that send electrical impulses to different parts of the heart. A thin membrane (pericardium) surrounds and protects the heart and anchors it within the chest.



#### What types of cancer treatments can cause heart problems?

The heart can be affected by certain types of chemotherapy and by radiation therapy.

#### **Anthracycline chemotherapy**

The anthracyclines are a type of chemotherapy used to treat many childhood cancers. This type of chemotherapy can sometimes affect the heart. Commonly used anthracyclines include:

- Doxorubicin (Adriamycin®)
- Daunorubicin (daunomycin, Cerubidine®)



Healthy living after treatment for childhood cancer

Heart Health Version 3.0 - 10/08

- Idarubicin (Idamycin®)
- Mitoxantrone (Novantrone<sup>®</sup>)
- Epirubicin

#### Radiation therapy

Heart problems may also result from radiation therapy to the heart or surrounding tissues. This includes radiation to the following areas:

- Chest or thorax (including mantle, mediastinal, and axillary treatment fields)
- Spine (chest or "thoracic" portion)
- Abdomen
- Total body irradiation (TBI)

#### What heart problems can occur after treatment for childhood cancer?

There are several types of heart problems that may result from cancer treatments:

- The muscle cells of the heart may be damaged so that the heart doesn't contract and relax normally (left ventricular dysfunction, cardiomyopathy).
- The electrical pathways that conduct impulses to control heart rhythm may be scarred or damaged, resulting in abnormally fast, slow, or irregular heart beats (arrhythmias).
- The valves and blood vessels of the heart may be damaged, resulting in stiff or leaky valves (valvular stenosis or insufficiency).
- The protective covering of the heart may become inflamed (pericarditis) or scarred (pericardial fibrosis).
- The blood vessels of the heart may become scarred or blocked (**coronary artery disease**), preventing delivery of oxygen and nutrients to the heart and other tissues.

In severe cases, these problems may result in the death of heart tissue (heart attack or myocardial infarction), a dangerous heart rhythm (arrhythmia), or an inability of the heart to pump blood properly (congestive heart failure).

#### Which types of cancer treatment are associated with which heart problems?

■ Anthracyclines may cause problems with heart muscle function (left ventricular dysfunction, cardiomyopathy) and abnormal heart rhythms (arrhythmias).



#### Healthy living after treatment for childhood cancer

Heart Health Version 3.0 - 10/08

Radiation therapy may result in scarring and stiffening of heart tissues, causing abnormal heart rhythm (arrhythmias) and problems with the heart muscle (cardiomyopathy), heart valves (valvular stenosis or insufficiency), blood vessels (coronary artery disease), and membrane surrounding the heart (pericarditis or pericardial fibrosis).

#### Are there other risk factors for heart problems?

Some other medical conditions may also increase the risk of heart problems from chemotherapy or radiation therapy. These include obesity, high blood pressure, high cholesterol or triglyceride levels in the blood, and diabetes. You may have a higher risk of having heart problems if these conditions run in your family. Heart disease is also more common in women who have gone through menopause, so female survivors who go through an early menopause may be at higher risk. Many health behaviors can add to the risk of heart disease including smoking, having an inactive (sedentary) lifestyle, and eating a diet high in fat.

#### Who is at risk for developing heart problems?

The risk of developing a heart problem after childhood cancer treatment is related to several factors:

- The age of the patient at the time of cancer therapy
- The total dose of anthracycline chemotherapy
- The total dose of chest radiation
- The amount of the heart tissue included in the radiation treatment field
- Treatment with other medications that affect heart function
- The presence of other conditions that affect heart function

Most childhood cancer survivors who were treated with anthracyclines or chest radiation have no heart damage at all. Some survivors have very mild changes in heart size or function that have not gotten worse over time. Only a small number of survivors have developed severe heart problems leading to heart failure or dangerous heart rhythms. Overall, the risk of developing heart problems after childhood cancer therapy is highest in survivors treated with higher doses of anthracyclines or chest radiation, especially those who received both treatments at a young age.

Since we do not understand why some survivors develop heart problems after treatment for childhood cancer and others do not (even when they have gotten the same treatment), it is important for each childhood cancer survivor treated with anthracyclines or chest radiation to continue to have regular medical check-ups so that if a problem with the heart develops, it can be detected and treated early.



Healthy living after treatment for childhood cancer

Heart Health Version 3.0 - 10/08

#### What are the symptoms of heart problems?

- No symptoms may be noted with mild to moderate heart problems. Identification
  of problem may only be noted by cardiac studies such as ECHO, EKG, or MUGA.
- Shortness of breath
- Dizziness
- Lightheadedness, fainting or near-fainting
- Severe fatigue preventing exercise or normal play
- Chest pain that feels like a heavy pressure or fullness and travels to the arm, chin
  or face
- Sweating, nausea, or shortness of breath with chest pain
- Sharp piercing pain in the center or the left side of the chest (often worsens with taking a deep breath)
- Very swollen feet or ankles (so swollen that if a finger is pressed firmly on the area for a few seconds it leaves an indentation)
- Cough and wheezing that doesn't go away
- Periods of heart racing or throbbing
- Periods of irregular heartbeat (feeling of the heart skipping beats)

#### How does exercise affect the heart?

Aerobic exercise (brisk walking, running) is generally safe and actually healthy for the heart. However, some types of exercise are particularly stressful to the heart. These include intensive isometric activities, such as **heavy weight lifting and wrestling**. When a person is squatting to lift a very heavy weight, the heart must work harder because blood pressure increases as a person strains. Using lower amounts of weights to perform limited high repetition weight lifting (lifting a lighter weight repeatedly) is less stressful to the heart and is more likely to be safe. The number of repetitions should be limited to that which can be done with ease.

Survivors treated with anthracyclines or chest radiation therapy should check with their healthcare provider before beginning any exercise program. Intensive isometric exercises should generally be avoided. Those who choose to engage in strenuous or varsity team sports should discuss appropriate guidelines and a plan for ongoing monitoring with their cardiologist.

#### What other conditions or activities can make heart problems worsen?

A heart affected by anthracyclines and chest radiation may not be able to handle the stress of certain conditions that dramatically increase the heart rate, blood pressure, or



# Health Link Healthy living after treatment for childhood cancer

Heart Health Version 3.0 - 10/08

blood volume in the circulatory system. These changes may occur during **pregnancy** or during illnesses with **high fevers**. If your cancer treatment included medicines that can affect heart function, be sure that your healthcare provider is aware, so that steps can be taken to reduce the stress on your heart.

Some drugs can increase stress on the heart, including **cocaine**, **diet pills**, **ephedra**, **mahuang**, **and performance enhancing drugs**. These types of drugs have been associated with worsening of heart function and even death in childhood cancer survivors who received anthracycline chemotherapy.

#### Are there any other special precautions?

Survivors with abnormalities of heart valves (leaky or scarred valves) or those with currently active chronic graft-versus-host disease (cGVHD) following hemotopoietic transplant (HCT) may need to take an antibiotic prior to dental work or other invasive medical procedures (such as those involving the respiratory, gastrointestinal, or urinary tracts) to prevent a serious infection of the heart (endocarditis) that can result from bacteria entering the blood stream during such procedures. If you have been told that you have an abnormal heart valve or if you have active cGVHD, ask your doctor, heart specialist, and/or dentist if you should take antibiotics to prevent endocartitis before dental or other medical procedures.

#### What monitoring is required for potential heart problems?

Anyone treated with anthracycline chemotherapy or chest radiation for childhood cancer should have a yearly check-up with special attention to any symptoms relating to the heart. In addition, an electrocardiogram (ECG, EKG) should be done at the time the survivor enters long-term follow-up (usually about 2 years from completion of therapy). An echocardiogram or MUGA scan is also recommended at the first long-term follow-up visit, then according to the following schedule (or as recommended by your healthcare provider):



#### Schedule for Echocardiogram or MUGA Scans

Age at treatment*	Chest radiation	Total anthracycline dose**	Recommended frequency of ECHO or MUGA***
	Yes	Any	Every year
< 1 year	No	< 200 mg/m²	Every 2 years
		≥ 200 mg/m²	Every year
1 to 4 years old	Yes	Any	Every year
	No	<100 mg/m <sup>2</sup>	Every 5 years
		≥100 to < 300 mg/m <sup>2</sup>	Every 2 years
		≥300 mg/m²	Every year
≥ 5 years old	Yes	<300 mg/m <sup>2</sup>	Every 2 years
		≥ 300 mg/m²	Every year
	No	< 200 mg/m²	Every 5 years
		≥ 200 to < 300 mg/m <sup>2</sup>	Every 2 years
		≥ 300 mg/m²	Every year

<sup>\*</sup> age at first treatment with anthracycline or chest radiation (whichever was given first)

Survivors who received radiation at a dose of 40 Gy (4000 cGy) or higher to the heart or surrounding tissues or radiation at a dose of 30 Gy (3000 cGy) or higher plus anthracycline chemotherapy may be advised to undergo evaluation by a cardiologist for stress testing 5 to 10 years following radiation, with repeat testing as recommended by the cardiologist.

Survivors who received radiation to the heart or surrounding tissues should also have a **blood test to check for other cardiac risk factors** (lipid profile and fasting glucose) every 2 years.



<sup>\*\*</sup> based on total doses of doxorubicin/daunorubicin or the equivalent doses of other anthracyclines

<sup>\*\*\*</sup>MUGA scans may be used for patients who received anthracycline chemotherapy without radiation; <u>Echocardiograms are the preferred test for those who received radiation</u> involving the heart, since the test provides more detailed information regarding structural issues, including valve structures.

Healthy living after treatment for childhood cancer

Heart Health Version 3.0 - 10/08

Additional evaluation by a cardiologist is recommended for female survivors who are pregnant or planning pregnancy and received any of the following therapy:

- Anthracycline chemotherapy at a dose of 300 mg/m² or more
- Radiation at a dose of 30 Gy (3000 cGy) or higher to the heart or surrounding tissues
- Radiation to the heart (at any dose) in combination with anthracycline chemotherapy or high doses of cyclophosphamide (Cytoxan®)

Heart monitoring may be necessary due to the extra strain on the heart during the later stages of pregnancy and during labor and delivery. Suggested monitoring includes an echocardiogram before and periodically during pregnancy, especially during the third trimester, and cardiac monitoring during labor and delivery.

#### How are the heart tests done?

**An electrocardiogram** (ECG, EKG) is a test used to evaluate heart rate and rhythm. Electrodes (small sticky patches) are placed on the chest, arms, and legs. Wires are attached to the electrodes and the electrical impulses of the heart are then recorded.

An **echocardiogram** (heart ultrasound) is used to test the muscle function of the heart and how well the heart pumps. The person lies on a table and has conductive jelly applied to the chest. Then a transducer (device that emits the ultrasound waves) is placed on the chest to obtain different views of the heart. Slight pressure is applied on the transducer and can sometimes cause discomfort. The test results are displayed on videotape and photographed for the doctor to study later. Many measurements are done during this test to help find out if the heart muscle is pumping blood well. The ultrasound test also looks at the valves of the heart to see that they open and close normally. Electrodes are usually placed on the chest to monitor the heart's electrical impulses during the test.

A **MUGA** (multiple-gated acquisition) scan is another way of testing the motion of the heart and how well it pumps blood to the body. During this test, a small amount of radioactive isotope is injected into a vein. The person then lies on a table and a special camera moves above the table to obtain pictures of the heart in motion. Electrodes are also placed on the chest to monitor the heart's electrical impulses during the test.

A **cardiac stress test** measures heart function during periods when the heart is working hard. During this test, the heart and blood pressure are usually monitored while the person walks on a treadmill.



# Health Link Healthy living after treatment for childhood cancer

Heart Health Version 3.0 - 10/08

#### What happens if a problem with the heart is detected?

Your healthcare provider will advise you about the follow-up care you need. Sometimes, a referral to a cardiologist (heart specialist) is needed for additional evaluation and/or treatment with medications.

#### What can be done to prevent heart problems?

With increasing age, the risk of certain types of heart disease (such as heart attacks and hardening of the arteries) also increases. Factors that may increase the risk of heart problems include smoking, being overweight, eating a high fat diet, and not exercising. Medical conditions that increase the risk include diabetes, high blood pressure, and high blood cholesterol. You can reduce your risk of heart problems by:

- Not smoking (or quitting if you currently smoke).
- Staying at a healthy body weight.
- Limiting the fat in your diet to no more than 30% of calories.
- Exercising regularly for at least 30 minutes on most days of the week.

If you have diabetes, high blood pressure, or high blood cholesterol, keep these under good control with diet or medication as recommended by your healthcare provider. Be sure to promptly report any symptoms of heart problems to your healthcare provider.

Written by Debra L. Friedman MD, ACCESS Cancer Survivorship Program, Children's Hospital and Regional Medical Center, Seattle Washington, Melissa M. Hudson MD, After Completion of Therapy (ACT) Clinic, St. Jude Children's Research Hospital, Memphis, TN, and Wendy Landier RN, MSN, CPNP, CPON®, Survivorship Clinic, City of Hope National Medical Center, Duarte, CA

Reviewed by Roberta G. Williams MD, Julie Blatt MD, Sarah Bottomley MN, RN, CPNP, CPON®, and Joan Darling PhD.

Illustrated by Devika Bhatia.



Healthy living after treatment for childhood cancer

Heart Health Version 3.0 - 10/08

### Additional health information for childhood cancer survivors is available at <a href="https://www.survivorshipguidelines.org">www.survivorshipguidelines.org</a>

**Note:** Throughout this *Health Links* series, the term "childhood cancer" is used to designate pediatric cancers that may occur during childhood, adolescence, or young adulthood. *Health Links* are designed to provide health information for survivors of pediatric cancer, regardless of whether the cancer occurred during childhood, adolescence, or young adulthood

#### **Disclaimer and Notice of Proprietary Rights**

Introduction to Late Effects Guidelines and Health Links: The "Long-Term Follow-Up Guidelines for Survivors of Childhood, Adolescent, and Young Adult Cancers" and accompanying "Health Links" were developed by the Children's Oncology Group as a collaborative effort of the Late Effects Committee and Nursing Discipline and are maintained and updated by the Children's Oncology Group's Long-Term Follow-Up Guidelines Core Committee and its associated Task Forces.

For Informational Purposes Only: The information and contents of each document or series of documents made available from by the Children's Oncology Group relating to late effects of cancer treatment and care or containing the title "Long-Term Follow-Up Guidelines for Survivors of Childhood, Adolescent, and Young Adult Cancers" or the title "Health Link", whether available in print or electronic format (including any digital format, e-mail transmission, or download from the website), shall be known hereinafter as "Informational Content". All Informational Content is for informational purposes only. The Informational Content is not intended to substitute for medical advice, medical care, diagnosis or treatment obtained from a physician or health care provider.

To cancer patients (if children, their parents or legal guardians): Please seek the advice of a physician or other qualified health provider with any questions you may have regarding a medical condition and do not rely on the Informational Content. The Children's Oncology Group is a research organization and does not provide individualized medical care or treatment.

To physicians and other healthcare providers: The Informational Content is not intended to replace your independent clinical judgment, medical advice, or to exclude other legitimate criteria for screening, health counseling, or intervention for specific complications of childhood cancer treatment. Neither is the Informational Content intended to exclude other reasonable alternative follow-up procedures. The Informational Content is provided as a courtesy, but not intended as a sole source of guidance in the evaluation of childhood cancer survivors. The Children's Oncology Group recognizes that specific patient care decisions are the prerogative of the patient, family, and healthcare provider.

No endorsement of any specific tests, products, or procedures is made by Informational Content, the Children's Oncology Group, or affiliated party or member of the Children's Oncology Group.

No Claim to Accuracy or Completeness: While the Children's Oncology Group has made every attempt to assure that the Informational Content is accurate and complete as of the date of publication, no warranty or representation, express or implied, is made as to the accuracy, reliability, completeness, relevance, or timeliness of such Informational Content.

No Liability on Part of Children's Oncology Group and Related Parties/ Agreement to Indenmify and Hold Harmless the Children's Oncology Group and Related Parties:

No liability is assumed by the Children's Oncology Group or any affiliated party or member thereof for damage resulting from the use, review, or access of the Informational Content, You agree to the following terms of indemnification: (i) "Indemnified Parties" include authors and contributors to the Informational Content, all officers, directors, representatives, employees, agents, and members of the Children's Oncology Group and affiliated organizations; (ii) by using, reviewing, or accessing the Informational Content, you agree, at your own expense, to indemnify, defend and hold harmless Indemnified Parties from any and all losses, liabilities, or damages (including attorneys' fees and costs) resulting from any and all claims, causes of action, suits, proceedings, or demands related to or arising out of use, review or access of the Informational Content.

**Proprietary Rights:** The Informational Content is subject to protection under the copyright law and other intellectual property law in the United States and worldwide. The Children's Oncology Group retains excursive copyright and other right, title, and interest to the Informational Content and claims all intellectual property rights available under law. You hereby agree to help the Children's Oncology Group secure all copyright and intellectual property rights for the benefit of the Children's Oncology Group by taking additional action at a later time, action which could include signing consents and legal documents and limiting dissemination or reproduction of Informational Content.



Hepatitis Version 3.0 - 10/08

#### **Hepatitis after Childhood Cancer**

Treatment for childhood cancer often requires transfusions of blood and blood products. Unfortunately, some of these life-saving blood products may have contained viruses that can cause hepatitis (infection of the liver). There are two main types of hepatitis that can be transmitted through blood products (hepatitis B and hepatitis C). Before the blood supply was routinely screened for these infections, people who received blood products may have been infected with these viruses. In the United States, routine screening of blood donors for hepatitis B began in 1971. The most accurate screening test for hepatitis C has been in use since 1992. Survivors who received blood products prior to these dates may have been infected with these viruses. (Note: The dates that blood donor screening for hepatitis began in countries outside of the United States may be different.)

Hepatitis B and C can also be spread through other types of blood contact (such as needle-sharing among drug users, tattoos, body piercing, kidney dialysis and organ transplantation). These infections can also be spread through sexual contact, or passed from mother to newborn baby during the birth process, but this is more likely to occur with hepatitis B than with hepatitis C.

#### What is the liver?

The liver is a triangular-shaped organ tucked under the ribcage on the right side of the body. In an average adult, the liver is about the size of a football and weighs about three pounds. It is responsible for filtering out toxins from the blood, aiding with digestion and metabolism, and producing many important substances including blood-clotting proteins.

#### What are the signs and symptoms of hepatitis?

Many people do not have symptoms of hepatitis when first infected. Some people have symptoms similar to the flu, such as fatigue, loss of appetite, nausea, vomiting, or low-grade fever. Some people may have symptoms indicating that the liver is not working well, such as yellow eyes and skin (jaundice), dark urine, severe itching, or pale (clay-colored) stools. In rare cases, people may become seriously ill and develop liver failure.

Hepatitis may completely resolve and cause no further health problems. Unfortunately, many people who become infected with hepatitis B or C during childhood become "chronically" infected. People with chronic hepatitis may have no symptoms and feel



#### Healthy living after treatment for childhood cancer

Hepatitis Version 3.0 - 10/08

well, but they are at risk for scarring (cirrhosis) of the liver and other complications. In rare cases, liver cancer can develop. People with chronic hepatitis infections are also at risk for spreading the infection to others.

#### What are common findings in people with hepatitis?

Most people with chronic hepatitis have no signs or symptoms. Chronic infection over a long time may cause progressive liver damage. Signs of liver damage include enlargement of the liver and spleen, swelling or collection of fluid in the abdomen, yellow color of the eyes and skin (jaundice), and problems with blood clotting.

#### What tests are done to check for hepatitis?

A **blood test** can be done to check for viral hepatitis. A positive antibody test for hepatitis B or C means that the person has been exposed to the virus. Additional testing may then be done to determine if there is an active infection.

#### Who is at risk for hepatitis B and C?

Anyone who received the following blood or serum products are at risk for hepatitis B (if transfused before 1972) and hepatitis C (if transfused before 1993):

- Packed red blood cells
- Whole blood
- White blood cells (granulocytes)
- Platelets
- Fresh frozen plasma
- Cryoprecipitate
- Immunoglobulin preparations (IVIG, VZIG)
- Bone marrow or stem cells from an allogeneic donor (someone other than your self)

#### Other risk factors include:

- Blood clotting factors (such as Factor VIII or Factor IX) made before 1987
- Solid organ transplants (such as kidney, liver, or heart) before 1993
- Long-term kidney dialysis (lasting for at least several months)
- Shooting or snorting drugs
- Body piercing, tattoos
- Sharing razors, nail clippers, or toothbrushes with people who have hepatitis
- Occupational exposure to blood and body fluids



Healthy living after treatment for childhood cancer

Hepatitis Version 3.0 - 10/08

• High-risk sexual behavior (such as having multiple sexual partners, not using a condom, or having anal sex)

#### What follow up is needed for those at risk?

 Anyone who is at risk for hepatitis B or C should have blood tests done to see if they are infected.

#### If you have chronic hepatitis, you should also:

- See a liver specialist for evaluation and possible treatment.
- Tell your healthcare providers about all over-the-counter medications and supplements that you are taking.
- Do not drink alcohol, which can cause further liver damage.
- Avoid over-the-counter pain or fever-reducing medications containing acetaminophen (such as Tylenol® or "aspirin-free" products).
- Have a blood test to see if you have immunity to hepatitis A and B. If you do not have immunity, get immunized against these common infections in order to protect your liver (there is currently no vaccine to protect against hepatitis C).
- Discuss your hepatitis status with your healthcare providers. (If you are pregnant, discuss this with both your obstetrician and the baby's pediatrician).

#### How can the spread of chronic hepatitis be prevented?

Hepatitis B and C are not spread by casual contact, such as hugging or shaking hands. However, **if you have hepatitis B or C**, in order to prevent spreading the infection to others you should:

- Avoid direct contact of your blood and body fluids with others.
- Clean any spilled blood or body fluids with bleach.
- Cover cuts or other open sores.
- Avoid sharing sharp personal objects, such as razors, toothbrushes, nail clippers, ear or body rings, or any object that may come in contact with blood.
- Be sure that new sterile needles are used for body piercing, injections, tattoos, or acupuncture. Never share needles.
- Make sure all close household members and sexual partners are screened for hepatitis B. If they do not have immunity, they should be given the hepatitis B vaccine.
- If you are sexually active, use barrier precautions (such as latex condoms) during intimate sexual contact.



Hepatitis Version 3.0 - 10/08

Healthy living after treatment for childhood cancer

• Talk with your healthcare provider about whether your sexual partner should be tested for hepatitis C.

#### What else can I do to keep my liver healthy?

- Drink plenty of water.
- Eat a well-balanced, high-fiber diet.
- Cut down on fatty, salty, smoked and cured foods.
- Do not take more than the recommended doses of medications.
- Avoid taking unnecessary medications.
- Do not mix drugs and alcohol.
- Do not use illegal street drugs.
- Be careful about using herbs and natural supplements, especially when combined with medications.
- Avoid exposure to chemicals (solvents, aerosol cleaners, insecticides, paint thinners, and other toxins) that can be harmful to the liver. If you must use these substances, wear a mask and gloves and work in a well-ventilated area.

Written by Wendy Landier, RN, MSN, CPNP, CPON®, Survivorship Clinic, City of Hope National Medical Center, Duarte, CA.

Reviewed by Melissa M. Hudson MD, Smita Bhatia MD, MPH, and Lisa Bashore MS, RN, CPNP, CPON®.



Healthy living after treatment for childhood cancer

Hepatitis Version 3.0 - 10/08

### Additional health information for childhood cancer survivors is available at <a href="https://www.survivorshipguidelines.org">www.survivorshipguidelines.org</a>

**Note:** Throughout this *Health Links* series, the term "childhood cancer" is used to designate pediatric cancers that may occur during childhood, adolescence, or young adulthood. *Health Links* are designed to provide health information for survivors of pediatric cancer, regardless of whether the cancer occurred during childhood, adolescence, or young adulthood.

#### **Disclaimer and Notice of Proprietary Rights**

Ilntroduction to Late Effects Guidelines and Health Links: The "Long-Term Follow-Up Guidelines for Survivors of Childhood, Adolescent, and Young Adult Cancers" and accompanying "Health Links" were developed by the Children's Oncology Group as a collaborative effort of the Late Effects Committee and Nursing Discipline and are maintained and updated by the Children's Oncology Group's Long-Term Follow-Up Guidelines Core Committee and its associated Task Forces.

For Informational Purposes Only: The information and contents of each document or series of documents made available from by the Children's Oncology Group relating to late effects of cancer treatment and care or containing the title "Long-Term Follow-Up Guidelines for Survivors of Childhood, Adolescent, and Young Adult Cancers" or the title "Health Link", whether available in print or electronic format (including any digital format, e-mail transmission, or download from the website), shall be known hereinafter as "Informational Content". All Informational Content is for informational purposes only. The Informational Content is not intended to substitute for medical advice, medical care, diagnosis or treatment obtained from a physician or health care provider.

To cancer patients (if children, their parents or legal guardians): Please seek the advice of a physician or other qualified health provider with any questions you may have regarding a medical condition and do not rely on the Informational Content. The Children's Oncology Group is a research organization and does not provide individualized medical care or treatment.

To physicians and other healthcare providers: The Informational Content is not intended to replace your independent clinical judgment, medical advice, or to exclude other legitimate criteria for screening, health counseling, or intervention for specific complications of childhood cancer treatment. Neither is the Informational Content intended to exclude other reasonable alternative follow-up procedures. The Informational Content is provided as a courtesy, but not intended as a sole source of guidance in the evaluation of childhood cancer survivors. The Children's Oncology Group recognizes that specific patient care decisions are the prerogative of the patient, family, and healthcare provider.

No endorsement of any specific tests, products, or procedures is made by Informational Content, the Children's Oncology Group, or affiliated party or member of the Children's Oncology Group.

No Claim to Accuracy or Completeness: While the Children's Oncology Group has made every attempt to assure that the Informational Content is accurate and complete as of the date of publication, no warranty or representation, express or implied, is made as to the accuracy, reliability, completeness, relevance, or timeliness of such Informational Content.

No Liability on Part of Children's Oncology Group and Related Parties/ Agreement to Indenmify and Hold Harmless the Children's Oncology Group and Related Parties:

No liability is assumed by the Children's Oncology Group or any affiliated party or member thereof for damage resulting from the use, review, or access of the Informational Content.

You agree to the following terms of indemnification: (i) "Indemnified Parties" include authors and contributors to the Informational Content, all officers, directors, representatives, employees, agents, and members of the Children's Oncology Group and affiliated organizations; (ii) by using, reviewing, or accessing the Informational Content, you agree, at your own expense, to indemnify, defend and hold harmless Indemnified Parties from any and all losses, liabilities, or damages (including attorneys' fees and costs) resulting from any and all claims, causes of action, suits, proceedings, or demands related to or arising out of use, review or access of the Informational Content.



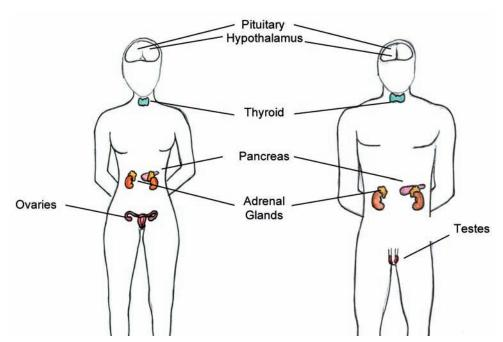
Hyperprolactinemia Version 3.0 - 10/08

### Endocrine Problems after Childhood Cancer: Hyperprolactinemia

Some people who were treated for cancer during childhood may develop endocrine (hormone) problems as a result of changes in the function of a complex system of glands known as the endocrine system.

### What is the endocrine system?

The endocrine system is a group of glands that regulate many body functions including growth, puberty, energy level, urine production, and stress response. Glands of the endocrine system include the pituitary, hypothalamus, thyroid, adrenals, pancreas, ovaries (in females), and testes (in males). The hypothalamus and pituitary are sometimes called the "master glands" because they control many of the other glands in the endocrine system. Unfortunately, some treatments given for childhood cancer can damage the endocrine system, resulting in a variety of problems.



### What are hormones?

Hormones are chemical messengers that carry information from the endocrine glands through the bloodstream to the body's cells. The endocrine system makes many hormones (such as growth hormone, sex hormones, adrenal and thyroid hormones) that work together to maintain specific bodily functions.



Healthy living after treatment for childhood cancer

Hyperprolactinemia Version 3.0 - 10/08

### What is hyperprolactinemia?

Hyperprolactinemia is a condition that occurs when there is too much of the hormone known as prolactin in the body. Prolactin is a hormone made by the pituitary gland.

Prolactin is important in breast development in females during pregnancy and milk production after childbirth. Too much prolactin can cause problems with functioning of the ovaries (in females) or testicles (in males). In females, high levels of prolactin can cause galactorrhea (breast milk production by a person who is not breastfeeding) and irregular or absent menstrual periods. In males, high levels of prolactin can cause galactorrhea and decreased testosterone levels that may result in a diminished sex drive (libido). In preteens and teens, high prolactin levels may interfere with normal pubertal development.

### Risk factors for hyperprolactinemia

The risk of developing hyperprolactinemia after treatment for childhood cancer is quite low. Risk factors for its development include radiation to the pituitary gland in very high doses, the development of a second tumor (usually non-cancerous) in the pituitary region, pregnancy, and certain medications and drugs (such as marijuana and alcohol). Rarely, thyroid failure (a condition in which the thyroid gland fails to secrete enough thyroid hormone) can cause hyperprolactinemia. Correcting the thyroid problem may correct the high prolactin level.

### Recommended screening

All childhood cancer survivors should have a yearly comprehensive health check-up. If hyperprolactinemia is suspected, a prolactin blood test will be done. If a problem is detected, your healthcare provider may order additional tests (such as a CT scan or MRI of the brain) and refer you to an endocrinologist (a doctor who specializes in the treatment of hormone problems) for further evaluation and treatment.

### How is hyperprolactinemia treated?

Endocrinologists may use medications to suppress prolactin production. If a tumor is detected, surgery or radiation is sometimes needed. The length and type of treatment varies for each patient and should be discussed with your doctor.



### Healthy living after treatment for childhood cancer

Hyperprolactinemia Version 3.0 - 10/08

Written by Debra Eshelman, RN, MSN, CPNP, After the Cancer Experience (ACE) Pediatric and Young Adult Survivor Programs, Children's Medical Center of Dallas and the University of Texas Southwestern Medical Center, Dallas, TX.

Reviewed by Lillian R. Meacham MD, Charles Sklar MD, Julie Blatt MD, Melissa M. Hudson MD, Winnie Kittiko RN, MS, and Susan Shaw, RN, MS, PNP.

Illustrated by Devika Bhatia.

### Additional health information for childhood cancer survivors is available at <a href="https://www.survivorshipguidelines.org">www.survivorshipguidelines.org</a>

**Note:** Throughout this *Health Links* series, the term "childhood cancer" is used to designate pediatric cancers that may occur during childhood, adolescence, or young adulthood. *Health Links* are designed to provide health information for survivors of pediatric cancer, regardless of whether the cancer occurred during childhood, adolescence, or young adulthood.

#### **Disclaimer and Notice of Proprietary Rights**

Introduction to Late Effects Guidelines and Health Links: The "Long-Term Follow-Up Guidelines for Survivors of Childhood, Adolescent, and Young Adult Cancers" and accompanying "Health Links" were developed by the Children's Oncology Group as a collaborative effort of the Late Effects Committee and Nursing Discipline and are maintained and updated by the Children's Oncology Group's Long-Term Follow-Up Guidelines Core Committee and its associated Task Forces. For Informational Purposes Only: The information and contents of each document or series of documents made available from by the Children's Oncology Group relating to late effects of cancer treatment and care or containing the title "Long-Term Follow-Up Guidelines for Survivors of Childhood, Adolescent, and Young Adult Cancers" or the title "Health Link", whether available in print or electronic format (including any digital format, e-mail transmission, or download from the website), shall be known hereinafter as "Informational Content". All Informational Content is for informational purposes only. The Informational Content is not intended to substitute for medical advice, medical care, diagnosis or treatment obtained from a physician or health care provider

To cancer patients (if children, their parents or legal guardians): Please seek the advice of a physician or other qualified health provider with any questions you may have regarding a medical condition and do not rely on the Informational Content. The Children's Oncology Group is a research organization and does not provide individualized medical care or treatment.

To physicians and other healthcare providers: The Informational Content is not intended to replace your independent clinical judgment, medical advice, or to exclude other legitimate criteria for screening, health counseling, or intervention for specific complications of childhood cancer treatment. Neither is the Informational Content intended to exclude other reasonable alternative follow-up procedures. The Informational Content is provided as a courtesy, but not intended as a sole source of guidance in the evaluation of childhood cancer survivors. The Children's Oncology Group recognizes that specific patient care decisions are the prerogative of the patient, family, and healthcare provider

No endorsement of any specific tests, products, or procedures is made by Informational Content, the Children's Oncology Group, or affiliated party or member of the Children's Oncology Group.

No Claim to Accuracy or Completeness: While the Children's Oncology Group has made every attempt to assure that the Informational Content is accurate and complete as of the date of publication, no warranty or representation, express or implied, is made as to the accuracy, reliability, completeness, relevance, or timeliness of such Informational Content. No Liability on Part of Children's Oncology Group and Related Parties/ Agreement to Indemnify and Hold Harmless the Children's Oncology Group and Related Parties:

No liability is assumed by the Children's Oncology Group or any affiliated party or member thereof for damage resulting from the use, review, or access of the Informational Content. You agree to the following terms of indemnification: (i) "Indemnified Parties" include authors and contributors to the Informational Content, all officers, directors, representatives, employees, agents, and members of the Children's Oncology Group and affiliated organizations; (ii) by using, reviewing, or accessing the Informational Content, you agree, at your own expense, to indemnify, defend and hold harmless Indemnified Parties from any and all losses, liabilities, or damages (including attorneys' fees and costs) resulting from any and all claims, causes of action, suits, proceedings, or demands related to or arising out of use, review or access of the Informational Content.



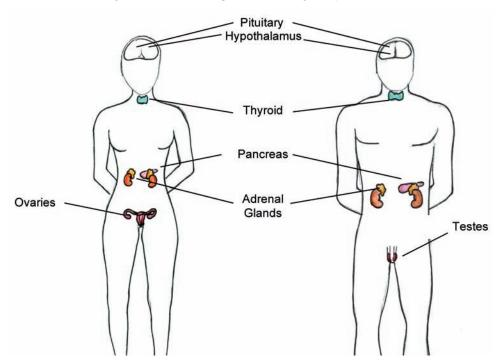
Hypopituitarism Version 3.0 - 10/08

## Endocrine Problems after Childhood Cancer: Hypopituitarism

Some people who were treated for cancer during childhood may develop endocrine (hormone) problems as a result of changes in the function of a complex system of glands known as the endocrine system.

### What is the endocrine system?

The endocrine system is a group of glands that regulate many body functions including growth, puberty, energy level, urine production, and stress response. Glands of the endocrine system include the pituitary, hypothalamus, thyroid, adrenals, pancreas, ovaries (in females), and testes (in males). The hypothalamus and pituitary are sometimes called the "master glands" because they control many of the other glands in the endocrine system. Unfortunately, some treatments given for childhood cancer can damage the endocrine system, resulting in a variety of problems.



#### What are hormones?

Hormones are chemical messengers that carry information from the endocrine glands through the bloodstream to the body's cells. The endocrine system makes many hormones (such as growth hormone, sex hormones, adrenal and thyroid hormones) that work together to maintain specific bodily functions.



Healthy living after treatment for childhood cancer

Hypopituitarism Version 3.0 - 10/08

### What is hypopituitarism?

Hypopituitarism is the decrease or lack of one or more of the pituitary hormones. The lack of three or more of the pituitary hormones is referred to as panhypopituitarism. Pituitary hormones include:

- **Growth hormone (GH)** stimulates the growth of bone and other body tissues, and also affects how the body uses fat, makes muscle, strengthens bones, and generally influences overall health throughout life
- Adrenocorticotropic hormone (ACTH) stimulates the adrenal gland to produce cortisol
- Thyroid stimulating hormone (TSH) stimulates the thyroid gland to produce thyroid hormones
- Reproductive hormones (gonadotropins), including luteinizing hormone (LH) and follicle stimulating hormone (FSH) – stimulate the testes and ovaries to make sex hormones
- Antidiuretic hormone (ADH) helps to control the balance of water in the body by controlling urine output
- Prolactin controls milk production in women who are breastfeeding

### What causes hypopituitarism?

#### Risk factors related to childhood cancer treatment include:

- Radiation to the brain, especially in doses of 40 Gy (4000 cGy/rads) or higher
- Surgical removal of the pituitary gland

**Other risk factors** for pituitary problems include infections, severe head trauma, or the lack of development of the pituitary from birth.

### What are the symptoms of hypopituitarism?

The symptoms depend on the specific hormones that are lacking. One or more of the following hormones may be affected:

### Adrenocorticotropic hormone (ACTH) deficiency:

The adrenal glands (located on top of the kidneys) are stimulated by ACTH to produce cortisol. If the pituitary gland doesn't make enough ACTH, then cortisol will not be made. Cortisol helps keep the body's blood sugar at a normal level and helps the body deal with physical stress, such as fever or injury. For more information about ACTH deficiency, see the related Health Link: Central Adrenal Insufficiency.



Healthy living after treatment for childhood cancer

Hypopituitarism Version 3.0 - 10/08

### Growth hormone (GH) deficiency:

Growth hormone affects the growth of body tissues and bone as well as fat, muscle, and sugar metabolism. For more information about growth hormone problems, see the related Health Link: Growth Hormone Deficiency.

### Gonadotropin (FSH, LH) deficiency:

LH and FSH control the production of male and female hormones. In males LH and FSH stimulate the testicles to make testosterone, and in females LH and FSH stimulate the ovaries to make estrogen and progesterone, resulting in development of sexual characteristics during puberty. If the body doesn't have enough LH and FSH during puberty, there can be problems with pubertal development. For more information about male and female hormonal issues, see the related *Health Links: Male Health Issues after Childhood Cancer Treatment and Female Health Issues after Childhood Cancer Treatment.* 

### Thyroid Stimulating Hormone (TSH) deficiency:

TSH stimulates the thyroid gland to release thyroxin, which is important for brain development, growth, and metabolism. People with too little thyroxin may develop the following symptoms: tiredness, sleeping too much, weight gain, slow growth, poor appetite, cold intolerance, dry skin, constipation, or coarse, dry thin hair. For more information about thyroid problems, see the related *Health Link: Thyroid Problems after Childhood Cancer*.

### What screening is recommended?

All cancer survivors should have a yearly physical examination including measurement of height and weight, assessment of their progression through puberty, and assessment of overall well-being. If a hormone problem, such as hypopituitarism is suspected, further tests may be done and a referral may be made to an endocrinologist (doctor who specializes in hormone problems).

Written by Debra Eshelman, RN, MSN, CPNP, After the Cancer Experience (ACE) Pediatric and Young Adult Survivor Programs, Children's Medical Center of Dallas and the University of Texas Southwestern Medical Center, Dallas, TX.

Reviewed by Lillian R. Meacham MD, Charles Sklar MD, Julie Blatt MD, Melissa M. Hudson MD, Winnie Kittiko, RN, MS, and Susan Shaw, RN, MS, PNP.

Illustrated by Devika Bhatia.



Healthy living after treatment for childhood cancer

Hypopituitarism Version 3.0 - 10/08

### Additional health information for childhood cancer survivors is available at <a href="https://www.survivorshipguidelines.org">www.survivorshipguidelines.org</a>

**Note:** Throughout this *Health Links* series, the term "childhood cancer" is used to designate pediatric cancers that may occur during childhood, adolescence, or young adulthood. *Health Links* are designed to provide health information for survivors of pediatric cancer, regardless of whether the cancer occurred during childhood, adolescence, or young adulthood.

#### **Disclaimer and Notice of Proprietary Rights**

Introduction to Late Effects Guidelines and Health Links: The "Long-Term Follow-Up Guidelines for Survivors of Childhood, Adolescent, and Young Adult Cancers" and accompanying "Health Links" were developed by the Children's Oncology Group as a collaborative effort of the Late Effects Committee and Nursing Discipline and are maintained and updated by the Children's Oncology Group's Long-Term Follow-Up Guidelines Core Committee and its associated Task Forces.

For Informational Purposes Only: The information and contents of each document or series of documents made available from by the Children's Oncology Group relating to late effects of cancer treatment and care or containing the title "Long-Term Follow-Up Guidelines for Survivors of Childhood, Adolescent, and Young Adult Cancers" or the title "Health Link", whether available in print or electronic format (including any digital format, e-mail transmission, or download from the website), shall be known hereinafter as "Informational Content". All Informational Content is for informational purposes only. The Informational Content is not intended to substitute for medical advice, medical care, diagnosis or treatment obtained from a physician or health care provider.

To cancer patients (if children, their parents or legal guardians): Please seek the advice of a physician or other qualified health provider with any questions you may have regarding a medical condition and do not rely on the Informational Content. The Children's Oncology Group is a research organization and does not provide individualized medical care or treatment.

To physicians and other healthcare providers: The Informational Content is not intended to replace your independent clinical judgment, medical advice, or to exclude other legitimate criteria for screening, health counseling, or intervention for specific complications of childhood cancer treatment. Neither is the Informational Content intended to exclude other reasonable alternative follow-up procedures. The Informational Content is provided as a courtesy, but not intended as a sole source of guidance in the evaluation of childhood cancer survivors. The Children's Oncology Group recognizes that specific patient care decisions are the prerogative of the patient, family, and healthcare provider.

No endorsement of any specific tests, products, or procedures is made by Informational Content, the Children's Oncology Group, or affiliated party or member of the Children's Oncology Group.

No Claim to Accuracy or Completeness: While the Children's Oncology Group has made every attempt to assure that the Informational Content is accurate and complete as of the date of publication, no warranty or representation, express or implied, is made as to the accuracy, reliability, completeness, relevance, or timeliness of such Informational Content.

No Liability on Part of Children's Oncology Group and Related Parties/ Agreement to Indenmify and Hold Harmless the Children's Oncology Group and Related Parties:

No liability is assumed by the Children's Oncology Group or any affiliated party or member thereof for damage resulting from the use, review, or access of the Informational Content.

You agree to the following terms of indemnification: (i) "Indemnified Parties" include authors and contributors to the Informational Content, all officers, directors, representatives, employees, agents, and members of the Children's Oncology Group and affiliated organizations; (ii) by using, reviewing, or accessing the Informational Content, you agree, at your own expense, to indemnify, defend and hold harmless Indemnified Parties from any and all losses, liabilities, or damages (including attorneys' fees and costs) resulting from any and all claims, causes of action, suits, proceedings, or demands related to or arising out of use, review or access of the Informational Content.



Healthy living after treatment for childhood cancer

Intro to LTFU Version 3.0 - 10/08

## Introduction to Long-Term Follow-Up after Treatment for Childhood, Adolescent, or Young Adult Cancer

**Congratulations!** You have "graduated" to long-term follow-up. **You can now think of yourself as a cancer survivor, not as a cancer patient!** In long-term follow-up, the goal is to help you stay as healthy as possible—to stay well and to do well in school or at work.

Even though you are a cancer survivor, it is still important that you continue to have regular medical care. In some cases, your care may continue at the same hospital or clinic where you received your treatment, but you may be seen by different doctors and nurses in a special Long-Term Follow-Up Program. In other cases, you may receive care from a healthcare provider working in partnership with your treatment center, or from a provider who is closer to your home. No matter where you receive your care, it is important that you learn what you need to know about your treatment and the follow-up care that you need so that you can stay in the very best health possible.

### Your cancer treatment summary

When you graduate to long-term follow-up, it is important that you get a record of the cancer treatment that you received. This record, known as a **Summary of Cancer Treatment**, should contain the following information:

- Name of the disease that you had, the date when you were diagnosed, and the site/stage of the disease
  - Date(s) and description(s) of any relapses
  - Name, address, and phone number of hospital(s) or clinic(s) where you received your care
  - Name, address, and phone numbers of your cancer doctor (oncologist) and other health team members responsible for your care
  - Date that your cancer treatment was completed
- Names of all the chemotherapy medicines that you received and specific information about certain chemotherapy drugs as follows:
  - Total doses of anthracycline chemotherapy (such as doxorubicin or daunorubicin)
  - For cytarabine and methotrexate: How they were given (such as by mouth or into the vein), and if into the vein, whether you received "high dose" (1000 mg/m² or more in any single dose) or "standard dose" therapy
  - For carboplatin: Whether or not the dose was myeloablative (given during preparation for a bone marrow, cord blood, or stem cell transplant)



### Healthy living after treatment for childhood cancer

Intro to LTFU Version 3.0 - 10/08

- Total doses of other chemotherapy agents and how they were given should be included, if available
- Radiation therapy summary, including
  - Part(s) of body that received radiation (radiation site or field)
  - Total radiation dose (including any boost doses) to each field
- Name and dates of any surgeries that you had
- Whether or not you received a hematopoietic cell transplant (bone marrow, cord blood, or stem cell transplant), and if so, whether or not you developed chronic Graft-versus-Host Disease (cGVHD)
- Names of **any other cancer treatment(s)** that you received (such as radioiodine therapy or bioimmunotherapy)
- Names and dates of any significant complication(s), and treatments received for the complication(s)

Keep a copy of your cancer treatment summary in a safe place, and give a copy to each of your healthcare providers.

### Your follow-up schedule

Most cancer survivors need long-term follow-up visits about once a year. During these visits, it is important to talk about your progress and check for problems that can happen after treatment for cancer. Talk with your healthcare provider about your individual situation and determine a schedule for the follow-up care that best meets your needs.

#### **Between visits**

Once you "graduate" to long-term follow-up care, you will usually need to identify a local healthcare provider that you can visit or call if you are injured or sick. Make an appointment for a check-up with this healthcare provider so that they can get to know you before an illness arises. If a problem comes up that may be related to your cancer treatment, your local healthcare provider can discuss this with your long-term follow-up team.

### Late effects after treatment for childhood, adolescent, or young adult cancer

Problems that happen after treatment for cancer are known as "late effects." Fortunately, most long-term survivors don't have serious late effects, but it is important to catch any problems early. You may have already learned about some of the possible late effects that can happen after treatment for cancer. Some of the more common ones are reviewed here.



Healthy living after treatment for childhood cancer

Intro to LTFU Version 3.0 - 10/08

#### Growth

Treatment for cancer during childhood, especially radiation to the brain or spine, can sometimes slow or stunt growth. Yearly measurements help to predict whether you will reach a normal height. If you are "at risk" for being short as an adult, your healthcare provider may also recommend other specialized tests and treatments.

#### Heart

A small percentage of survivors treated with chest radiation or certain chemotherapy drugs known as "anthracyclines" (such as doxorubicin or daunomycin) have problems with the heart. This is most likely to happen in people who received higher doses of these medicines, and in those who received their treatment before their heart finished growing. Your healthcare provider may recommended tests to check your heart function, and may arrange for a cardiologist (heart specialist) to see you if the tests show any sign of these problems.

### **Fertility**

Radiation to the pelvis and certain anticancer drugs can affect sexual development and reproduction. Some survivors may be at risk for delayed puberty, infertility (inability to have children), or early menopause. Check-ups and certain blood tests can help determine if you have any of these problems. These issues are important, and if you have any concerns, you should be sure to discuss them with your healthcare provider. If there is a problem, arrangements may be made for you to see a specialist.

### Thyroid

Head or neck radiation can sometimes cause the thyroid gland to stop working properly. This gland helps regulate growth, weight, and the balance of body chemicals. Blood tests can be done to check thyroid hormone levels. Low thyroid levels are easily treated with oral medication.

### Second Cancers

Some chemotherapy drugs and radiation can increase the risk of a second (different) cancer. Some survivors may have genetic changes that put them at risk for second cancers. Tobacco, excessive sun exposure, and other chemicals and behaviors can also increase this risk. Talk with your healthcare provider about ways to lower your risk and to detect common cancers at an early stage.



Healthy living after treatment for childhood cancer

Intro to LTFU Version 3.0 - 10/08

#### School and Work

Problems with schoolwork or jobs can occur as a result of some types of cancer treatment. Psychologists can work with your local school system to make sure that any special needs are met. Also, financial assistance for education and job training may be available through government programs. Social workers can help to explain these programs.

### Moving toward the future

Thinking about developing late effects after surviving cancer can be anxiety provoking. But it is quite possible that you will NOT develop any serious complications. And if you do, it is best to catch them early, so that you can begin treatment right away. So don't let anxiety get in the way of taking the very best care of your health.

Being treated for cancer at a young age is always a difficult experience. Having survived that experience, you have learned many things. Most likely, you are a stronger person than you were before you were diagnosed with cancer. As you move forward into your future, use those strengths to your advantage. Make healthy choices. Keep your follow-up appointments. And always remember that YOU are the most important member of your healthcare team!

Written by Wendy Landier, RN, MSN, CPNP, CPON®, Survivorship Clinic, City of Hope National Medical Center, Duarte, California. Portions adapted from "Introduction to the After Completion of Therapy Clinic," St. Jude Children's Hospital, Memphis, TN, used with permission.

Reviewed by Melissa M. Hudson MD, Smita Bhatia MD, MPH, and Scott Hawkins LMSW.



Healthy living after treatment for childhood cancer

Intro to LTFU Version 3.0 - 10/08

### Additional health information for childhood cancer survivors is available at <a href="https://www.survivorshipguidelines.org">www.survivorshipguidelines.org</a>

**Note:** Throughout this *Health Links* series, the term "childhood cancer" is used to designate pediatric cancers that may occur during childhood, adolescence, or young adulthood. *Health Links* are designed to provide health information for survivors of pediatric cancer, regardless of whether the cancer occurred during childhood, adolescence, or young adulthood

#### **Disclaimer and Notice of Proprietary Rights**

Introduction to Late Effects Guidelines and Health Links: The "Long-Term Follow-Up Guidelines for Survivors of Childhood, Adolescent, and Young Adult Cancers" and accompanying "Health Links" were developed by the Children's Oncology Group as a collaborative effort of the Late Effects Committee and Nursing Discipline and are maintained and updated by the Children's Oncology Group's Long-Term Follow-Up Guidelines Core Committee and its associated Task Forces. For Informational Purposes Only: The information and contents of each document or series of documents made available from by the Children's Oncology Group relating to late effects of cancer treatment and care or containing the title "Long-Term Follow-Up Guidelines for Survivors of Childhood, Adolescent, and Young Adult Cancers" or the title "Health Link", whether available in print or electronic format (including any digital format, e-mail transmission, or download from the website), shall be known hereinafter as "Informational Content". All Informational Content is for informational purposes only. The Informational Content is not intended to substitute for medical advice, medical care, diagnosis or treatment obtained from a physician or health care provider.

To cancer patients (if children, their parents or legal guardians): Please seek the advice of a physician or other qualified health provider with any questions you may have regarding a medical condition and do not rely on the Informational Content. The Children's Oncology Group is a research organization and does not provide individualized medical care or treatment.

To physicians and other healthcare providers: The Informational Content is not intended to replace your independent clinical judgment, medical advice, or to exclude other legitimate criteria for screening, health counseling, or intervention for specific complications of childhood cancer treatment. Neither is the Informational Content intended to exclude other reasonable alternative follow-up procedures. The Informational Content is provided as a courtesy, but not intended as a sole source of guidance in the evaluation of childhood cancer survivors. The Children's Oncology Group recognizes that specific patient care decisions are the prerogative of the patient, family, and healthcare provider.

No endorsement of any specific tests, products, or procedures is made by Informational Content, the Children's Oncology Group, or affiliated party or member of the Children's Oncology Group.

No Claim to Accuracy or Completeness: While the Children's Oncology Group has made every attempt to assure that the Informational Content is accurate and complete as of the date of publication, no warranty or representation, express or implied, is made as to the accuracy, reliability, completeness, relevance, or timeliness of such Informational Content.

No Liability on Part of Children's Oncology Group and Related Parties/ Agreement to Indenmify and Hold Harmless the Children's Oncology Group and Related Parties:

No liability is assumed by the Children's Oncology Group or any affiliated party or member thereof for damage resulting from the use, review, or access of the Informational Content, You agree to the following terms of indemnification: (i) "Indemnified Parties" include authors and contributors to the Informational Content, all officers, directors, representatives, employees, agents, and members of the Children's Oncology Group and affiliated organizations; (ii) by using, reviewing, or accessing the Informational Content, you agree, at your own expense, to indemnify, defend and hold harmless Indemnified Parties from any and all losses, liabilities, or damages (including attorneys' fees and costs) resulting from any and all claims, causes of action, suits, proceedings, or demands related to or arising out of use, review or access of the Informational Content.



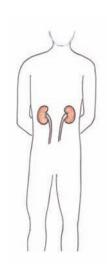
Kidney Health Version 3.0 - 10/08

### Kidney Health after Childhood Cancer

The kidneys are vital organs responsible for filtering out waste products from the blood, controlling blood pressure, and stimulating red blood cell production. Treatment for childhood cancer can sometimes damage the kidneys. It is important to understand how the kidneys function so that you can keep your kidneys as healthy as possible.

### How do the kidneys work?

The kidneys are two bean-shaped organs, each approximately the size of an adult fist, located below the ribcage near the middle of the back. The kidneys filter about 200 quarts of blood each day, removing harmful waste products and excess water, and returning important elements (such as calcium, sodium and potassium) to the blood. Filtering occurs in tiny units inside the kidneys, known as nephrons. Each kidney has approximately one million nephrons. After the blood is filtered by the nephrons, the excess water and waste products become urine. The urine flows from the kidneys to the bladder through tubes called ureters. The bladder then stores the urine until it is full, at which time the waste is emptied from the body through the urethra.



### How is kidney function measured?

Kidney function is measured in percentages. Two normal kidneys account for 100% of kidney function. A single kidney provides about 50% of kidney function. One can lead a normal life with one kidney as long as the single kidney remains healthy. When kidney function drops to less than 50% of normal, the risk of health problems increases. Serious health problems are more frequent when kidney function drops to below 20%. Dialysis or transplant is necessary if kidney function falls to 15% or below.

### What treatments for childhood cancer can cause kidney problems?

Certain treatments used for childhood cancer can sometimes cause kidney problems. There may also be other risk factors present that can increase the chance of kidney problems. If you have any of the following risk factors, you should take extra care to keep your kidneys healthy:

### Radiation involving the kidneys, including:

- Kidney (renal or flank) radiation
- Abdominal radiation
- Total body irradiation (TBI)



Healthy living after treatment for childhood cancer

Kidney Health Version 3.0 - 10/08

**Certain medications** that can cause kidney damage, including:

- Cisplatin
- Carboplatin
- Methotrexate
- Ifosfamide
- Certain antibiotics used to treat bacterial and fungal infections, such as tobramycin, gentamicin, and amphotericin
- Certain medications used to treat graft-versus-host disease, such as cyclosporine and FK-506 (tacrolimus)

Other risk factors that may increase the chance of kidney problems include:

- **Nephrectomy** (surgical removal of a kidney) see the related *Health Link "Single Kidney Health"*
- Medical conditions that may affect the kidney, such as high blood pressure, diabetes, or a tumor involving the kidney
- **History of urinary tract problems**, such as frequent urinary tract infections, back-flow of urine into the kidney (reflux), or other urinary tract abnormalities
- **Cystectomy** (removal of the bladder) this increases the risk of chronic urinary tract infections and other kidney problems

### What are the signs and symptoms of a kidney problem?

- Swelling, especially of the feet and ankles (edema)
- Low red blood count (anemia)
- High blood pressure (hypertension)
- People who have signs of serious kidney problems, such as edema, low red blood count, and hypertension, may also have other symptoms, including fatigue, nausea and vomiting, drowsiness, itchy skin, or headaches.

### What follow up is recommended?

- Have a medical check-up at least yearly. This should include a blood pressure check and urinalysis.
- Have a blood test for kidney function (BUN and creatinine) and electrolytes (blood salts and minerals) at your first long-term follow-up visit (at least 2 years after completing cancer treatment). If problems are detected, follow your health care provider's recommendations. People with low levels of blood salts and minerals may need to take supplements (prescribed by a healthcare provider). This can be important for long-term health. For example, persistently low levels of blood magnesium can lead to heart problems.



# Health Link Healthy living after treatment for childhood cancer

Kidney Health Version 3.0 - 10/08

• If you have had a **cystectomy** (bladder removal), you should also have an **evaluation by a urologist** (urinary tract specialist) **at least once a year**.

### What can I do to keep my kidneys healthy?

- **Drink plenty of water**, especially when playing sports, while out in the sun, and during hot weather.
- Call your healthcare provider immediately if you have symptoms of a urinary tract infection (burning when you urinate, urinating more frequently than usual, and/or feeling an urgent sensation to urinate).
- Use non-steroidal anti-inflammatory drugs with caution. These include pain or fever medicines (over-the-counter and by prescription) that contain aspirin, ibuprofen, acetaminophen or naproxen. These medications have been known to cause kidney damage (analgesic nephropathy), especially when taken in excessive doses or when two or more of these medications are combined with caffeine or codeine and taken over long periods of time. If you require long-term medications for management of pain, be sure to discuss the alternatives with your healthcare provider, and to choose medications that are not harmful to your kidneys.

Written by Anne Mauck, RN, MSN, CPNP, Division of Pediatric Hematology Oncology, Virginia Commonwealth University Health System, Richmond, Virginia.

Reviewed by Dr E. Clifton Russell, Dr. Nancy L. Dunn, Dr. Gita Massey, Dr. Vimal Chadha, Elizabeth Hall CPNP, Kevin Oeffinger, MD, Wendy Landier CPNP, Daniel Green, MD, Melissa M. Hudson MD, Smita Bhatia, MD, MPH, Catherine L. Woodman MD, and Josee Pacifico RN, BSc (N).

Illustrated by Devika Bhatia.



Healthy living after treatment for childhood cancer

Kidney Health Version 3.0 - 10/08

### Additional health information for childhood cancer survivors is available at <a href="https://www.survivorshipguidelines.org">www.survivorshipguidelines.org</a>

**Note:** Throughout this *Health Links* series, the term "childhood cancer" is used to designate pediatric cancers that may occur during childhood, adolescence, or young adulthood. *Health Links* are designed to provide health information for survivors of pediatric cancer, regardless of whether the cancer occurred during childhood, adolescence, or young adulthood.

#### **Disclaimer and Notice of Proprietary Rights**

Introduction to Late Effects Guidelines and Health Links: The "Long-Term Follow-Up Guidelines for Survivors of Childhood, Adolescent, and Young Adult Cancers" and accompanying "Health Links" were developed by the Children's Oncology Group as a collaborative effort of the Late Effects Committee and Nursing Discipline and are maintained and updated by the Children's Oncology Group's Long-Term Follow-Up Guidelines Core Committee and its associated Task Forces.

For Informational Purposes Only: The information and contents of each document or series of documents made available from by the Children's Oncology Group relating to late effects of cancer treatment and care or containing the title "Long-Term Follow-Up Guidelines for Survivors of Childhood, Adolescent, and Young Adult Cancers" or the title "Health Link", whether available in print or electronic format (including any digital format, e-mail transmission, or download from the website), shall be known hereinafter as "Informational Content". All Informational Content is for informational purposes only. The Informational Content is not intended to substitute for medical advice, medical care, diagnosis or treatment obtained from a physician or health care provider.

To cancer patients (if children, their parents or legal guardians): Please seek the advice of a physician or other qualified health provider with any questions you may have regarding a medical condition and do not rely on the Informational Content. The Children's Oncology Group is a research organization and does not provide individualized medical care or treatment.

To physicians and other healthcare providers: The Informational Content is not intended to replace your independent clinical judgment, medical advice, or to exclude other legitimate criteria for screening, health counseling, or intervention for specific complications of childhood cancer treatment. Neither is the Informational Content intended to exclude other reasonable alternative follow-up procedures. The Informational Content is provided as a courtesy, but not intended as a sole source of guidance in the evaluation of childhood cancer survivors. The Children's Oncology Group recognizes that specific patient care decisions are the prerogative of the patient, family, and healthcare provider.

No endorsement of any specific tests, products, or procedures is made by Informational Content, the Children's Oncology Group, or affiliated party or member of the Children's Oncology Group.

No Claim to Accuracy or Completeness: While the Children's Oncology Group has made every attempt to assure that the Informational Content is accurate and complete as of the date of publication, no warranty or representation, express or implied, is made as to the accuracy, reliability, completeness, relevance, or timeliness of such Informational Content.

No Liability on Part of Children's Oncology Group and Related Parties/ Agreement to Indenmify and Hold Harmless the Children's Oncology Group and Related Parties:

No liability is assumed by the Children's Oncology Group or any affiliated party or member thereof for damage resulting from the use, review, or access of the Informational Content.

You agree to the following terms of indemnification: (i) "Indemnified Parties" include authors and contributors to the Informational Content, all officers, directors, representatives, employees, agents, and members of the Children's Oncology Group and affiliated organizations; (ii) by using, reviewing, or accessing the Informational Content, you agree, at your own expense, to indemnify, defend and hold harmless Indemnified Parties from any and all losses, liabilities, or damages (including attorneys' fees and costs) resulting from any and all claims, causes of action, suits, proceedings, or demands related to or arising out of use, review or access of the Informational Content.



Healthy living after treatment for childhood cancer

Limb Sparing Procedures Version 3.0 - 10/08

### **Limb Sparing Procedures**

### What is a "limb sparing procedure"?

A limb sparing procedure is a surgical operation that replaces a diseased bone and reconstructs a functional limb by using a metal implant, a bone graft from another person (allograft), or a combination bone graft and metal implant (allo-prosthetic composite).

### What are the potential late effects after a limb sparing procedure?

- Nonunion For people who had reconstruction with a bone graft, nonunion (non-healing) of the bones is a possible late complication.
   In the allograft procedure, the portion of bone removed due to tumor is replaced with donated bone. Nonunion occurs when one or both ends of the replaced bone do not heal, making fracture more likely, especially if the area is stressed. Surgery for additional bone grafting may be necessary.
- Limb-length discrepancy Bones are constantly growing during childhood and adolescence, until adult height is reached. Each bone has a growth plate (area where growth activity occurs). Often, bone cancers are located near the growth plate, requiring removal of this area during the limb sparing procedure. Since the reconstructed section of bone cannot grow, a difference (discrepancy) in limb-length may occur over time. Surgeries or other procedures may be necessary to allow for growth.
- Prosthetic loosening Sometimes the implanted joint can loosen or wear out, especially in people who are active. These complications may require further surgery to tighten or replace part or all of the implant. Any loosening of the implant should be reported to your orthopedic surgeon.
- Contractures After a limb sparing procedure, muscles, tendons and ligaments sometimes stiffen or shrink, forming contractures (permanent tightening of the joint). This is more likely to occur in people who are not physically active. Periodic follow-up with a physical and/or occupational therapist helps prevent contractures from forming.
- Additional surgery may be needed for revision of prosthesis as a person grows in height.
- **Obesity** may result if the person becomes physically inactive.
- Chronic pain and/or infection some people may develop persistent problems with pain and/or infection.



Limb Sparing Procedures Version 3.0 - 10/08

Healthy living after treatment for childhood cancer

### What is the recommended follow-up care after a limb sparing procedure?

- Follow-up visits are usually done by the orthopedic surgeon (bone specialist)
   every 6 months until the person is fully grown, then every year. The follow-up
   intervals may lengthen as time progresses.
- X-rays are usually done at least yearly.
- **Life-long follow-up** by an orthopedic surgeon is recommended.
- Limitation of certain physical activities is sometimes necessary.

### What can you do to promote health after limb sparing surgery?

- Physical and occupational therapy are important for successful rehabilitation after limb sparing surgery. Both passive and active range-of-motion exercises help maintain the best limb function.
- If there is pain, **swelling**, **redness** or any **other signs of infection** at the surgical site, or if you develop **fever**, contact your **healthcare provider promptly**.
- Due to a life-long risk of infection in individuals with allograft prostheses, antibiotics might be needed prior to dental procedures (including teeth cleaning), and for other invasive medical procedures such as those involving the respiratory, gastrointestinal, or urinary tracts. Infection can result if bacteria enter the bloodstream during these procedures and become attached to the internal metal components (screws, plates, rods, joints) of the endoprosthesis. The need for antibiotics should be discussed with your orthopedic surgeon and your dentist.
- Some metal implants may pose a **problem when going through security screening**, such as at the airport. It is good idea to **carry a medical letter** indicating that you received treatment for bone cancer and have a metal implant.

Written by Asako Komiya, RN, MSN, PNP, Division of Pediatrics, City of Hope National Medical Center, Duarte, CA.

Reviewed by J. Dominic Femino MD, Neyssa Marina MD, Winnie Kittiko RN, MS, Catherine L. Woodman MD, Melissa M. Hudson MD, and Revonda Mosher RN, MSN, CPNP, CPON®.

Illustrated by Devika Bhatia



Healthy living after treatment for childhood cancer

Limb Sparing Procedures Version 3.0 - 10/08

### Additional health information for childhood cancer survivors is available at <a href="https://www.survivorshipguidelines.org">www.survivorshipguidelines.org</a>

**Note:** Throughout this *Health Links* series, the term "childhood cancer" is used to designate pediatric cancers that may occur during childhood, adolescence, or young adulthood. *Health Links* are designed to provide health information for survivors of pediatric cancer, regardless of whether the cancer occurred during childhood, adolescence, or young adulthood.

#### **Disclaimer and Notice of Proprietary Rights**

Introduction to Late Effects Guidelines and Health Links: The "Long-Term Follow-Up Guidelines for Survivors of Childhood, Adolescent, and Young Adult Cancers" and accompanying "Health Links" were developed by the Children's Oncology Group as a collaborative effort of the Late Effects Committee and Nursing Discipline and are maintained and updated by the Children's Oncology Group's Long-Term Follow-Up Guidelines Core Committee and its associated Task Forces. For Informational Purposes Only: The information and contents of each document or series of documents made available from by the Children's Oncology Group relating to late effects of cancer treatment and care or containing the title "Long-Term Follow-Up Guidelines for Survivors of Childhood, Adolescent, and Young Adult Cancers" or the title "Health Link", whether available in print or electronic format (including any digital format, e-mail transmission, or download from the website), shall be known hereinafter as "Informational Content". All Informational Content is for informational purposes only. The Informational Content is not intended to substitute for medical advice, medical care, diagnosis or treatment obtained from a physician or health care provider.

To cancer patients (if children, their parents or legal guardians): Please seek the advice of a physician or other qualified health provider with any questions you may have regarding a medical condition and do not rely on the Informational Content. The Children's Oncology Group is a research organization and does not provide individualized medical care or treatment.

To physicians and other healthcare providers: The Informational Content is not intended to replace your independent clinical judgment, medical advice, or to exclude other legitimate criteria for screening, health counseling, or intervention for specific complications of childhood cancer treatment. Neither is the Informational Content intended to exclude other reasonable alternative follow-up procedures. The Informational Content is provided as a courtesy, but not intended as a sole source of guidance in the evaluation of childhood cancer survivors. The Children's Oncology Group recognizes that specific patient care decisions are the prerogative of the patient, family, and healthcare provider.

No endorsement of any specific tests, products, or procedures is made by Informational Content, the Children's Oncology Group, or affiliated party or member of the Children's Oncology Group.

No Claim to Accuracy or Completeness: While the Children's Oncology Group has made every attempt to assure that the Informational Content is accurate and complete as of the date of publication, no warranty or representation, express or implied, is made as to the accuracy, reliability, completeness, relevance, or timeliness of such Informational Content. No Liability on Part of Children's Oncology Group and Related Parties: Agreement to Indenmify and Hold Harmless the Children's Oncology Group and Related Parties: No liability is assumed by the Children's Oncology Group or any affiliated party or member thereof for damage resulting from the use, review, or access of the Informational Content. You agree to the following terms of indemnification: (i) "Indemnified Parties" include authors and contributors to the Informational Content, all officers, directors, representatives, employees, agents, and members of the Children's Oncology Group and affiliated organizations; (ii) by using, reviewing, or accessing the Informational Content, you agree, at your own expense, to indemnify, defend and hold harmless Indemnified Parties from any and all losses, liabilities, or damages (including attorneys' fees and costs) resulting from any and all claims, causes of action, suits, proceedings, or demands related to or arising out of use, review or access of the Informational Content.



Liver Health Version 3.0 - 10/08

### Liver Health after Childhood Cancer

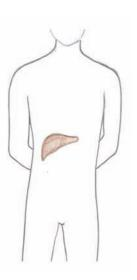
Treatment for childhood cancer can sometimes damage the liver. It is important to know about how the liver functions so that you can keep your liver as healthy as possible.

### What is the liver?

The liver is a triangular-shaped organ tucked under the ribcage on the right side of the body. In an average adult, the liver is about the size of a football and weighs about three pounds. The liver is responsible for filtering out toxins from the blood, aiding with digestion and metabolism, and producing many important substances, including blood-clotting proteins.

### What are the signs and symptoms of liver damage?

Many people with liver damage have no symptoms at all. Some people may develop jaundice (yellowish eyes and skin), dark urine, pale (clay-colored) stools, severe itching, easy bruising or bleeding, chronic fatigue, nausea, loss of appetite, or other symptoms. The liver sometimes enlarges (hepatomegaly), and as liver damage increases, the liver may become hard (fibrosis) and scarred (cirrhosis). Eventually, there can be accumulation of fluid in the abdomen (ascites), swelling of the spleen (splenomegaly), or bleeding into the esophagus or stomach. Very rarely, liver cancer may develop.



#### Who is at risk?

People who had high doses of radiation (30 Gy or 3000 cGy/rads or higher) to the following areas may be at risk for liver problems:

- Upper abdomen or whole abdomen
- Liver

The following chemotherapy drugs also have the potential to cause liver damage, although the most likely time for this to happen is during treatment or shortly after treatment ends. It is very uncommon for these medicines to cause liver problems years after treatment:

- Methotrexate
- Mercaptopurine
- Thioguanine



Healthy living after treatment for childhood cancer

Liver Health Version 3.0 - 10/08

Other risk factors include:

- Medical conditions that involve the liver, such as a liver tumor or surgical removal of a large portion of the liver
- Pre-existing liver problems
- Excessive alcohol use
- Chronic liver infection (hepatitis)
  - see related Health Link: "Hepatitis after Childhood Cancer"
- History of multiple transfusions
- Chronic graft-versus-host disease (as a result of bone marrow, cord blood, or stem cell transplant)

#### What tests are done to monitor the liver?

The following blood tests are used to monitor the liver.

- Liver enzyme tests monitor levels of specialized proteins that are normally present inside liver cells. If liver cells are damaged, these proteins can leak out, causing high blood levels of liver enzymes. The most common liver enzyme tests are:
  - Alanine aminotransferase (ALT), sometimes also called SGPT
  - Aspartate aminotransferase (AST), sometimes also called SGOT
- Liver function tests are indicators of how well the liver is working. Common liver function tests include:
  - Bilirubin (a waste product formed during the breakdown of red blood cells)
  - Albumin (a major blood protein that is produced by the liver)
  - Prothrombin Time (PT), a measure of blood clotting
- Tests for liver infection, including specific tests for viral hepatitis A, B, and C
- Test to check for iron overload (ferritin) related to multiple transfusions

### What follow up is needed for those at risk?

A blood test to evaluate the liver (including ALT, AST, and bilirubin) should be done when the survivor enters into long-term follow-up. Those who have undergone bone marrow, cord blood, or stem cell transplant should also have a blood test to check for iron overload (ferritin). The liver should also be checked for enlargement by a healthcare professional during yearly physical examinations. If problems are identified, additional tests and a referral to a liver specialist may be recommended. People at risk for hepatitis may need further testing (see related Health Link, "Hepatitis after Childhood Cancer").



Healthy living after treatment for childhood cancer

Liver Health Version 3.0 - 10/08

### What can I do to keep my liver healthy?

- If you do not have immunity to hepatitis A and B, get immunized against these common infections in order to protect your liver (there is currently no vaccine to protect against hepatitis C). You can find out if you have immunity to hepatitis A and B by having a blood test (Hepatitis A IgG antibody and Hepatitis B surface antibody).
- If you drink alcohol, do so in moderation.
- Drink plenty of water.
- Eat a well-balanced, high-fiber diet. Cut down on fatty, salty, smoked and cured foods.
- Do not take more than the recommended doses of medications.
- Avoid taking unnecessary medications.
- Do not mix drugs and alcohol.
- Do not use illegal street drugs.
- Check with your healthcare provider before starting any new over-the-counter medications or herbs and supplements to be sure that they do not have harmful effects on the liver.
- If you are sexually active, use barrier protection (such as latex condoms) during intimate sexual contact to prevent infection by viruses that can damage the liver.
- Avoid exposure to chemicals (solvents, aerosol cleaners, insecticides, paint thinners, and other toxins) that can be harmful to the liver. If you must use these substances, wear a mask and gloves and work in a well-ventilated area.

Written by Wendy Landier, RN, MSN, CPNP, CPON®, Survivorship Clinic, City of Hope National Medical Center, Duarte, CA.

Reviewed by Melissa M. Hudson MD, Smita Bhatia MD, MPH, and Billie Buchert RN, BSN.

Illustrated by Devika Bhatia.



Healthy living after treatment for childhood cancer

Liver Health Version 3.0 - 10/08

### Additional health information for childhood cancer survivors is available at <a href="https://www.survivorshipguidelines.org">www.survivorshipguidelines.org</a>

**Note:** Throughout this *Health Links* series, the term "childhood cancer" is used to designate pediatric cancers that may occur during childhood, adolescence, or young adulthood. *Health Links* are designed to provide health information for survivors of pediatric cancer, regardless of whether the cancer occurred during childhood, adolescence, or young adulthood.

#### **Disclaimer and Notice of Proprietary Rights**

Introduction to Late Effects Guidelines and Health Links: The "Long-Term Follow-Up Guidelines for Survivors of Childhood, Adolescent, and Young Adult Cancers" and accompanying "Health Links" were developed by the Children's Oncology Group as a collaborative effort of the Late Effects Committee and Nursing Discipline and are maintained and updated by the Children's Oncology Group's Long-Term Follow-Up Guidelines Core Committee and its associated Task Forces. For Informational Purposes Only: The information and contents of each document or series of documents made available from by the Children's Oncology Group relating to late effects of cancer treatment and care or containing the title "Long-Term Follow-Up Guidelines for Survivors of Childhood, Adolescent, and Young Adult Cancers" or the title "Health Link", whether available in print or electronic format (including any digital format, e-mail transmission, or download from the website), shall be known hereinafter as "Informational Content". All Informational Content is for informational purposes only. The Informational Content is not intended to substitute for medical advice, medical care, diagnosis or treatment obtained from a physician or health care provider.

To cancer patients (if children, their parents or legal guardians): Please seek the advice of a physician or other qualified health provider with any questions you may have regarding a medical condition and do not rely on the Informational Content. The Children's Oncology Group is a research organization and does not provide individualized medical care or treatment.

To physicians and other healthcare providers: The Informational Content is not intended to replace your independent clinical judgment, medical advice, or to exclude other legitimate criteria for screening, health counseling, or intervention for specific complications of childhood cancer treatment. Neither is the Informational Content intended to exclude other reasonable alternative follow-up procedures. The Informational Content is provided as a courtesy, but not intended as a sole source of guidance in the evaluation of childhood cancer survivors. The Children's Oncology Group recognizes that specific patient care decisions are the prerogative of the patient, family, and healthcare provider.

No endorsement of any specific tests, products, or procedures is made by Informational Content, the Children's Oncology Group, or affiliated party or member of the Children's Oncology Group.

No Claim to Accuracy or Completeness: While the Children's Oncology Group has made every attempt to assure that the Informational Content is accurate and complete as of the date of publication, no warranty or representation, express or implied, is made as to the accuracy, reliability, completeness, relevance, or timeliness of such Informational Content.

No Liability on Part of Children's Oncology Group and Related Parties/ Agreement to Indenmify and Hold Harmless the Children's Oncology Group and Related Parties:

No liability is assumed by the Children's Oncology Group or any affiliated party or member thereof for damage resulting from the use, review, or access of the Informational Content.

You agree to the following terms of indemnification: (i) "Indemnified Parties" include authors and contributors to the Informational Content, all officers, directors, representatives, employees, agents, and members of the Children's Oncology Group and affiliated organizations; (ii) by using, reviewing, or accessing the Informational Content, you agree, at your own expense, to indemnify, defend and hold harmless Indemnified Parties from any and all losses, liabilities, or damages (including attorneys' fees and costs) resulting from any and all claims, causes of action, suits, proceedings, or demands related to or arising out of use, review or access of the Informational Content.



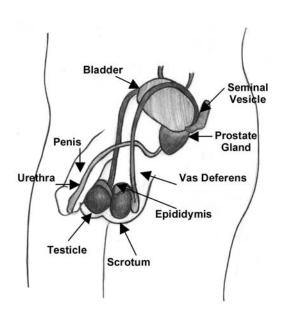
Healthy living after treatment for childhood cancer

## Male Health Issues after Treatment for Childhood Cancer

The effects of childhood cancer therapy on male reproductive function depend on many factors, including the boy's age at the time of cancer therapy, the specific type and location of the cancer, and the treatment that was given. It is important to understand how the male reproductive system functions and how it may be affected by therapy given to treat cancer during childhood.

### The male reproductive system

The male reproductive system contains many structures and is controlled by the pituitary gland in the brain. The testicles are located in the scrotum (the loose pouch of skin that hangs behind the penis). The testicles are made up of Leydig cells (cells that produce the male hormone - testosterone) and germ cells (cells that produce sperm). When a boy enters puberty, the pituitary gland in the brain releases two hormones (FSH and LH) that signal the testicles to begin producing sperm and testosterone. As puberty progresses, testosterone causes deepening of the voice, enlargement of the penis and testicles, growth of facial and body hair, and muscular development of the body.



### How does cancer therapy affect the male reproductive system?

Cancer therapy can cause **infertility** (the inability to initiate a pregnancy). Infertility can occur following treatment with certain types of **chemotherapy**, **radiation** to the brain or testicles, or **surgery** involving the male reproductive system.

Another possible effect of cancer therapy is **testosterone deficiency**, also known as "hypogonadism" or "Leydig cell failure." When this occurs, the testicles are unable to produce enough of the male hormone, testosterone. If this happens to a young boy, he will not be able to go into puberty without the help of hormones prescribed by a doctor. If it develops after puberty, a man will need testosterone therapy to maintain muscular development, bone and muscle strength, proper distribution of body fat, sex drive, and the ability to have erections.



Healthy living after treatment for childhood cancer

Male Health Issues Version 3.0 - 10/08

### What are the causes of male reproductive problems after childhood cancer treatment?

Chemotherapy of the "alkylator" type (such as cyclophosphamide, nitrogen mustard and procarbazine) may cause infertility. The total dose of alkylating chemotherapy used during cancer treatment is important in determining the likelihood of damage to sperm-producing cells. The higher the total dose, the more potential for developing infertility. Very high doses can occasionally cause testosterone deficiency. If alkylating chemotherapy was used in combination with radiation, the risk of infertility is increased, and the possibility of testosterone deficiency also exists.

### Radiation therapy can affect testicular function in two ways:

- Radiation aimed directly at or near the testicles. The sperm-producing cells (germ cells) are very sensitive to the effects of radiation therapy. Most males who receive radiation to the testicles at doses of 3 to 6 Gy (300 to 600 cGy/rads) or higher will be infertile. The testosterone producing cells are more resistant to the effects of radiation and chemotherapy, but if testicular radiation was given in doses of 20 Gy (2000 cGy/rads) or higher, the Leydig cells may stop functioning, resulting in testosterone deficiency (in addition to infertility).
- Radiation to the pituitary gland in the brain. Brain radiation can result in damage to the pituitary gland, leading to low levels of the hormones (FSH and LH) needed to signal the testicles to make sperm and testosterone. Males with low levels of these hormones will need to take testosterone for the rest of their lives. However, it is sometimes possible for these men to regain fertility with the use of specialized hormone treatments. Men who have infertility as a result of brain radiation and wish to achieve fertility should see a fertility specialist.

**Surgery** that involves removal of <u>both</u> testicles (bilateral orchiectomy) will result in infertility and testosterone deficiency. Pelvic surgery, such as retroperitoneal lymph node dissection (RPLD), or spinal surgery sometimes results in nerve damage that may prevent the ejaculation of sperm. Removal of the prostate or bladder may result in difficulties achieving an erection and/or ejaculation. In these situations, sperm production may be unaffected and fertility may still be possible by using specialized techniques, such as sperm harvesting and artificial insemination. If fertility is desired, consultation with a fertility specialist is recommended.



Healthy living after treatment for childhood cancer

Male Health Issues Version 3.0 - 10/08

### What types of cancer therapy increase the risk of problems with the male reproductive system?

- Chemotherapy the class of drugs called "alkylators" can cause infertility when given in high doses. Very high doses may occasionally cause testosterone deficiency. Examples of these drugs are: Alkylating agents:
  - Busulfan
  - Carmustine (BCNU)
  - Chlorambucil
  - Cyclophosphamide (Cytoxan\*)
  - Ifosfamide
  - Lomustine (CCNU)
  - Mechlorethamine (nitrogen mustard)
  - Melphalan
  - Procarbazine
  - Thiotepa

Heavy metals:

- Carboplatin
- Cisplatin

Non-classical alkylators:

- Dacarbazine (DTIC)
- Temozolomide
- Radiation therapy to any of the following areas may cause infertility.
  - Testicles
  - Pelvis (including iliac/inguinal/femoral, bladder, prostate, total nodal, and "inverted Y" fields)
  - TBI (total body irradiation)
  - Head/brain (cranial) if dose was 40 Gy (4000 cGy/rads) or higher

In addition to causing infertility, high doses of radiation to the testicles or pelvis (usually 20 Gy or higher) or brain (usually 40 Gy or higher) may also cause testosterone deficiency.

- Surgeries that may cause infertility or disrupt normal sexual functioning include:
  - Removal of both testicles (this surgery will <u>always</u> result in infertility)
  - Retroperitoneal lymph node dissection (RPLD)
  - Removal of tumor in the retroperitoneal area
  - Cystectomy (removal of the bladder)



Healthy living after treatment for childhood cancer

Male Health Issues Version 3.0 - 10/08

- Prostatectomy (removal of the prostate)
- Spinal surgery
- Removal of tumor near the spinal cord

In addition, removal of both testicles will result in infertility and testosterone deficiency.

### What monitoring is recommended?

Males whose treatment places them at risk for problems with the reproductive system should have a yearly check-up that includes careful evaluation of their hormone and puberty status. Blood may be tested for hormone levels (FSH, LH, and testosterone). If any problems are detected, a referral to an endocrinologist (hormone specialist), urologist (specialist in the male reproductive organs) and/or fertility specialist may be recommended. Boys who have had both testicles removed should have regualr check-ups with an endocrinologist starting at about age 11.

### What can be done for testosterone deficiency?

Males with low testosterone levels should receive testosterone replacement therapy. Testosterone is available in several forms, including skin patches, injections, and topical gel. Your endocrinologist will determine which form of therapy is best for you.

#### How will I know if I am infertile?

Infertility is not related to sexual function. Some men with infertility may notice a decrease in the size or firmness of the testicles, but in others, there are no physical indications of infertility.

Males who had surgical removal of both testicles will not be able to make sperm, and infertility will be permanent. In other males, the only certain way to check for sperm production is to have a semen analysis performed. This test checks the appearance, movement and concentration of sperm in the semen. A semen analysis that shows **azoospermia** (no sperm in the semen sample) on more than one sample is an indicator of infertility.

Sterility following radiation is likely permanent. However, recovery of sperm production may occur months or years after the completion of chemotherapy in some men. For others, chemotherapy damage may be permanent. It is not possible to determine if sperm production will resume, especially if chemotherapy ended only a few years prior to the semen analysis. For this reason, always assume that you can make someone pregnant unless you are absolutely sure that you cannot!!



Healthy living after treatment for childhood cancer

Male Health Issues Version 3.0 - 10/08

### When should I get a semen analysis?

Any sexually mature male who is concerned about fertility should have a semen analysis performed. Most hospitals with adult services will be able to perform a semen analysis. Not all insurance companies cover the cost of this analysis, so you should check with your insurance company to be sure, or check with the hospital or clinic regarding the costs of this procedure. If the semen analysis results are within normal limits, natural conception can occur.

### What if the sperm count is low?

If the results show no sperm (azoospermia) or very low sperm counts (oligospermia), the test should be repeated several times. Sperm recovery following chemotherapy may take as long as 10 years, so if you have had chemotherapy that may cause low sperm counts, it may be important to check periodically over several years. Also, men's sperm counts vary considerably from day to day, so sub-normal test results may improve if additional samples are checked after waiting a month or two. Sperm production and quality may continue to improve as more time passes from the chemotherapy treatment.

Men who have low sperm counts cannot rely on this to prevent pregnancy. Pregnancy can occur with low sperm counts. **Some method of birth control must be used if pregnancy is not desired.** 

If pregnancy is desired, men with low sperm counts may benefit from assisted reproductive techniques such as Intra-Cytoplasmic Sperm Injection (ICSI), a form of *in vitro* fertilization. A consultation with an infertility specialist is helpful in order to obtain further information regarding these options.

### What are my options if there are no sperm in the semen analysis?

If semen analysis shows no sperm (azoospermia), and children are desired, a consultation with a doctor who specializes in male infertility should be obtained. Medical advancements dealing with male infertility are being made. Recently, surgeons have been able to locate areas of active sperm production in the testes of men who have no sperm on semen analysis. Surgical harvesting of the sperm has resulted in pregnancies with techniques devised for men with absent or very low sperm counts. *Occasionally, azoospermia may be unrelated to chemotherapy altogether, and treatment for another disorder may be indicated.* 



### Healthy living after treatment for childhood cancer

Male Health Issues Version 3.0 - 10/08

Other good options for males who produce no sperm include donor insemination or adoption. Donor insemination (DI) uses sperm from another male, either from a known or anonymous donor. DI results in pregnancy with a child that is biologically related only to the mother. Additional options may include adoption of a biologically unrelated child or child-free living.

### How do I use the sperm cryopreserved before treatment started?

Options for using banked sperm depend on the amount and quality of material saved. Men who banked sperm prior to cancer treatment will need to work with a doctor specializing in reproductive medicine, so that the cryopreserved (frozen) sperm can be used in an optimal manner.

### What if only one testicle was surgically removed?

Although fertility and testosterone production are not usually affected if only one testicle was surgically removed, you should take precautions to protect the remaining testicle from injury by always wearing an athletic supporter with a protective cup when participating in any activities that may potentially cause injury to the groin area (such as contact sports, baseball, etc.). If your remaining testicle was treated with radiation, or if you received chemotherapy that can affect testicular function, the effects of these treatments are the same as discussed above.

### What are the risks if pregnancy occurs after childhood cancer treatment?

Fortunately, in most cases, there is no increased risk of cancer or birth defects in children born to childhood cancer survivors. In rare cases, if the type of cancer in childhood was a genetic (inherited) type, then there may be a risk of passing that type of cancer on to a child. You should check with your oncologist if you are not sure whether the type of cancer you had was genetic.

Written by Marcia Leonard, RN PNP, Long Term Follow Up Clinic, Department of Pediatric Hematology-Oncology, University of Michigan Medical Center, Ann Arbor, Ml.

Reviewed by Charles Sklar MD, Julie Blatt MD, Daniel Green MD, Smita Bhatia MD, MPH, Wendy Landier CPNP, and Missy Layfield.

Illustrated by Devika Bhatia.



Healthy living after treatment for childhood cancer

Male Health Issues Version 3.0 - 10/08

### Additional health information for childhood cancer survivors is available at <a href="https://www.survivorshipquidelines.org">www.survivorshipquidelines.org</a>

**Note:** Throughout this *Health Links* series, the term "childhood cancer" is used to designate pediatric cancers that may occur during childhood, adolescence, or young adulthood. *Health Links* are designed to provide health information for survivors of pediatric cancer, regardless of whether the cancer occurred during childhood, adolescence, or young adulthood.

#### **Disclaimer and Notice of Proprietary Rights**

Introduction to Late Effects Guidelines and Health Links: The "Long-Term Follow-Up Guidelines for Survivors of Childhood, Adolescent, and Young Adult Cancers" and accompanying "Health Links" were developed by the Children's Oncology Group as a collaborative effort of the Late Effects Committee and Nursing Discipline and are maintained and updated by the Children's Oncology Group's Long-Term Follow-Up Guidelines Core Committee and its associated Task Forces.

For Informational Purposes Only: The information and contents of each document or series of documents made available from by the Children's Oncology Group relating to late effects of cancer treatment and care or containing the title "Long-Term Follow-Up Guidelines for Survivors of Childhood, Adolescent, and Young Adult Cancers" or the title "Health Link", whether available in print or electronic format (including any digital format, e-mail transmission, or download from the website), shall be known hereinafter as "Informational Content". All Informational Content is for informational purposes only. The Informational Content is not intended to substitute for medical advice, medical care, diagnosis or treatment obtained from a physician or health care provider.

To cancer patients (if children, their parents or legal guardians): Please seek the advice of a physician or other qualified health provider with any questions you may have regarding a medical condition and do not rely on the Informational Content. The Children's Oncology Group is a research organization and does not provide individualized medical care or treatment.

To physicians and other healthcare providers: The Informational Content is not intended to replace your independent clinical judgment, medical advice, or to exclude other legitimate criteria for screening, health counseling, or intervention for specific complications of childhood cancer treatment. Neither is the Informational Content intended to exclude other reasonable alternative follow-up procedures. The Informational Content is provided as a courtesy, but not intended as a sole source of guidance in the evaluation of childhood cancer survivors. The Children's Oncology Group recognizes that specific patient care decisions are the prerogative of the patient, family, and healthcare provider.

No endorsement of any specific tests, products, or procedures is made by Informational Content, the Children's Oncology Group, or affiliated party or member of the Children's Oncology Group.

No Claim to Accuracy or Completeness: While the Children's Oncology Group has made every attempt to assure that the Informational Content is accurate and complete as of the date of publication, no warranty or representation, express or implied, is made as to the accuracy, reliability, completeness, relevance, or timeliness of such Informational Content.

No Liability on Part of Children's Oncology Group and Related Parties/ Agreement to Indenmify and Hold Harmless the Children's Oncology Group and Related Parties:

No liability is assumed by the Children's Oncology Group or any affiliated party or member thereof for damage resulting from the use, review, or access of the Informational Content.

You agree to the following terms of indemnification: (i) "Indemnified Parties" include authors and contributors to the Informational Content, all officers, directors, representatives, employees, agents, and members of the Children's Oncology Group and affiliated organizations; (ii) by using, reviewing, or accessing the Informational Content, you agree, at your own expense, to indemnify, defend and hold harmless Indemnified Parties from any and all losses, liabilities, or damages (including attorneys' fees and costs) resulting from any and all claims, causes of action, suits, proceedings, or demands related to or arising out of use, review or access of the Informational Content.



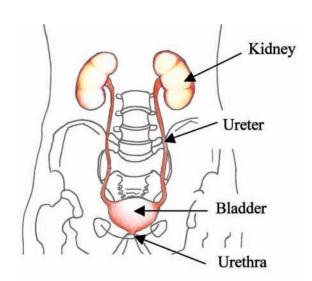
Neurogenic Bladder Version 3.0 - 10/08

## Neurogenic Bladder following Treatment for Childhood Cancer

Certain types of cancer and certain cancer treatments can cause damage to the urinary bladder. The information in this Health Link will help you to recognize the signs and symptoms of a neurogenic bladder.

### What is the urinary bladder?

The **urinary bladder** is a hollow organ that stores urine. It is located behind the pubic bone. The **kidneys** filter the blood and make urine, which enters the bladder through two tubes called "**ureters**". Urine leaves the bladder through another tube, the **urethra**. In women, the urethra is a short tube that opens just in front of the vagina. In men, it is longer, and passes through the prostate gland and then the penis.



### What is a neurogenic bladder?

A neurogenic bladder is **abnormal function of the bladder** caused by damage to the nerves that control the bladder's ability to fill, store and empty urine. Abnormal bladder function can cause the bladder to be underactive (not emptying completely) or overactive (emptying too frequently or quickly). People with neurogenic bladders also have a higher risk of urinary tract infections (UTIs) and kidney damage.

### What are the symptoms of a neurogenic bladder?

There may be a **sudden urge to urinate** or the **need to urinate frequently**. There may also be dribbling during urination, straining in order to urinate, or the inability to urinate.

### Who is at risk of a neurogenic bladder?

People who have had **tumors involving the bladder**, **prostate**, **pelvis**, or **spine** are at risk of developing neurogenic bladder. Also, people who had **surgery** or **radiation** in these areas may be at risk.

### How is a neurogenic bladder diagnosed?

If a neurogenic bladder is suspected, an evaluation should be done by a **urologist**. A urologist is a physician who specializes in disorders of the urinary tract. The urologist



Healthy living after treatment for childhood cancer

Neurogenic Bladder Version 3.0 - 10/08

will order tests to determine how well the bladder is able to store and empty urine, such as a voiding cystourethrogram (VCUG) or bladder cystometry.

### What can I do if I have a neurogenic bladder?

Treatment of neurogenic bladder is based on your individual needs. Medications may be useful for an overactive bladder or for a bladder that fails to store urine properly. Surgery to enlarge the size of the bladder may be needed if the medications are not successful.

Removal of urine by insertion of a small, clean tube in the urethra several times a day (intermittent catheterization) may be necessary if you cannot completely empty your bladder. This helps prevent high pressure in the bladder that interferes with flow of urine from the ureters and kidneys.

### When should I call my healthcare provider?

Call your healthcare provider if you are **awakened more than usual during the night to urinate, if leakage of urine occurs**, any time **fever or pain** is present, or if **blood is seen in the urine**.

Written by Patricia Shearer MD, MS, Pediatric Hematology/Oncology, Ochsner Clinic, New Orleans, Louisiana; Michael Ritchey, MD, Pediatric Urology Associates, Phoenix, Arizona; Fernando A. Ferrer, MD, Department of Surgery, Connecticut Children's Medical Center, Hartford, Connecticut; and Sheri L. Spunt, MD, Hematology/Oncology, St. Jude Children's Research Hospital, Memphis, Tennessee.

Reviewed by Jill Meredith RN, BSN, OCN®, Wendy Landier RN, MSN, CPNP, CPON®, and Joan Darling PhD.

Illlustrated by Devika Bhatia



Healthy living after treatment for childhood cancer

Neurogenic Bladder Version 3.0 - 10/08

### Additional health information for childhood cancer survivors is available at <a href="https://www.survivorshipquidelines.org">www.survivorshipquidelines.org</a>

**Note:** Throughout this *Health Links* series, the term "childhood cancer" is used to designate pediatric cancers that may occur during childhood, adolescence, or young adulthood. *Health Links* are designed to provide health information for survivors of pediatric cancer, regardless of whether the cancer occurred during childhood, adolescence, or young adulthood.

#### **Disclaimer and Notice of Proprietary Rights**

Introduction to Late Effects Guidelines and Health Links: The "Long-Term Follow-Up Guidelines for Survivors of Childhood, Adolescent, and Young Adult Cancers" and accompanying "Health Links" were developed by the Children's Oncology Group as a collaborative effort of the Late Effects Committee and Nursing Discipline and are maintained and updated by the Children's Oncology Group's Long-Term Follow-Up Guidelines Core Committee and its associated Task Forces.

For Informational Purposes Only: The information and contents of each document or series of documents made available from by the Children's Oncology Group relating to late effects of cancer treatment and care or containing the title "Long-Term Follow-Up Guidelines for Survivors of Childhood, Adolescent, and Young Adult Cancers" or the title "Health Link", whether available in print or electronic format (including any digital format, e-mail transmission, or download from the website), shall be known hereinafter as "Informational Content". All Informational Content is for informational purposes only. The Informational Content is not intended to substitute for medical advice, medical care, diagnosis or treatment obtained from a physician or health care provider.

To cancer patients (if children, their parents or legal guardians): Please seek the advice of a physician or other qualified health provider with any questions you may have regarding a medical condition and do not rely on the Informational Content. The Children's Oncology Group is a research organization and does not provide individualized medical care or treatment.

To physicians and other healthcare providers: The Informational Content is not intended to replace your independent clinical judgment, medical advice, or to exclude other legitimate criteria for screening, health counseling, or intervention for specific complications of childhood cancer treatment. Neither is the Informational Content intended to exclude other reasonable alternative follow-up procedures. The Informational Content is provided as a courtesy, but not intended as a sole source of guidance in the evaluation of childhood cancer survivors. The Children's Oncology Group recognizes that specific patient care decisions are the prerogative of the patient, family, and healthcare provider.

No endorsement of any specific tests, products, or procedures is made by Informational Content, the Children's Oncology Group, or affiliated party or member of the Children's Oncology Group.

No Claim to Accuracy or Completeness: While the Children's Oncology Group has made every attempt to assure that the Informational Content is accurate and complete as of the date of publication, no warranty or representation, express or implied, is made as to the accuracy, reliability, completeness, relevance, or timeliness of such Informational Content.

No Liability on Part of Children's Oncology Group and Related Parties/ Agreement to Indenmify and Hold Harmless the Children's Oncology Group and Related Parties:

No liability is assumed by the Children's Oncology Group or any affiliated party or member thereof for damage resulting from the use, review, or access of the Informational Content, You agree to the following terms of indemnification: (i) "Indemnified Parties" include authors and contributors to the Informational Content, all officers, directors, representatives, employees, agents, and members of the Children's Oncology Group and affiliated organizations; (ii) by using, reviewing, or accessing the Informational Content, you agree, at your own expense, to indemnify, defend and hold harmless Indemnified Parties from any and all losses, liabilities, or damages (including attorneys' fees and costs) resulting from any and all claims, causes of action, suits, proceedings, or demands related to or arising out of use, review or access of the Informational Content.





Osteonecrosis Version 3.0 - 10/08

### **Osteonecrosis**

### What is osteonecrosis?

Osteonecrosis is a disorder resulting from a temporary or permanent loss of blood supply to the bone. Blood carries essential nutrients and oxygen to the bones. When the blood supply is disrupted, the bone tissues (osteo) begin to break down (necrosis). This can weaken the bone and eventually result in its collapse. If this occurs near a joint, it can lead to the collapse of the joint surface, resulting in pain and inflammation (arthritis). Osteonecrosis is also referred to as avascular necrosis or "AVN", "aseptic necrosis", and "ischemic bone necrosis".

Osteonecrosis can occur in any bone, but most commonly affects the ends (epiphysis) of long bones such as the thigh bone (femur), causing hip and knee problems. Other common sites include the bones of the upper arms, shoulders, and ankles. Osteonecrosis can occur in a single bone, but more commonly occurs in several bones at one time (multifocal osteonecrosis).

Osteonecrosis can sometimes be disabling, depending on what part of the bone is affected, how large an area is involved, and how well the bone rebuilds itself. Normal bone continuously breaks down and rebuilds itself. This process keeps the bones strong. Osteonecrosis is the result of bone tissues breaking down faster than the body can repair them. If the disorder progresses, it can lead to pain and arthritis.

### What causes osteonecrosis?

Osteonecrosis is caused by interruption of the blood supply to the bone. If blood vessels are blocked with fat, become too thick or too small, or get too weak, they may not be able to provide the amount of blood necessary for the bone tissue to survive.

#### What are the risk factors for osteonecrosis?

Corticosteroids (such as prednisone and dexamethasone) given during cancer treatment can affect the bone and blood vessels, resulting in osteonecrosis. People who have undergone hematopoietic cell transplant (bone marrow, cord blood, or stem cell transplant) are also at risk for developing osteonecrosis. Other factors that increase the risk of osteonecrosis in people who received corticosteroid therapy or hematopoietic cell transplant (HCT) include treatment with high doses of radiation to weight bearing bones, treatment with older radiation approaches (before 1970), being older than 10 at the time of treatment, having sickle cell disease, receiving total body irradiation (TBI),



### Healthy living after treatment for childhood cancer

Osteonecrosis Version 3.0 - 10/08

undergoing an allogeneic transplant (from someone other than yourself), and having prolonged treatment with corticosteroids for chronic graft-versus-host disease following HCT. Osteonecrosis is most likely to occur during the time that cancer is being treated, but it can also sometimes happen after completion of cancer therapy.

### Steroids and osteonecrosis

Corticosteroids (such as prednisone and dexamethasone) are commonly used for treatment of many cancers, such as leukemia and lymphoma. Dexamethasone is also sometimes used for treatment of nausea and vomiting associated with chemotherapy and to control brain swelling. There is no clear explanation as to how corticosteroids cause osteonecrosis, but it is believed that they may interfere with the body's ability to break down fatty substances. These substances can clog the blood vessels, causing them to narrow. This reduces the amount of blood that gets into the bone.

### What are the symptoms of osteonecrosis?

People in the early stages of osteonecrosis may not have any symptoms. However, as the disorder progresses, most people will experience some joint pain. At first, the person may only experience pain when bearing weight on the affected bone or joint. As the disorder progresses, symptoms may be present even at rest. Pain may develop gradually and its intensity can range from mild to severe.

If osteonecrosis progresses and the bone and surrounding joint surfaces collapse, the pain can increase considerably and may become severe enough to limit movement in the affected joint. The period of time between the first symptoms of osteonecrosis and the loss of joint function is different for each person and ranges from several months to years.

### How is osteonecrosis diagnosed?

An **x-ray** is usually the first test to be done when osteonecrosis is suspected. It can help distinguish osteonecrosis from other causes of bone pain, such as fracture. In the early stages of osteonecrosis, an x-ray may appear normal, so other tests may need to be done to establish the diagnosis. Once the diagnosis has been made, and in the later stages of osteonecrosis, x-rays are useful in monitoring the course of the condition. **MRI** is one of the most useful tools in diagnosing osteonecrosis because it can detect osteonecrosis in the earliest stages, when symptoms are not yet present. **Bone scans** are sometimes used to diagnose osteonecrosis. They are useful because one scan can show all the areas in the body affected by osteonecrosis. However, bone scans do not



## Healthy living after treatment for childhood cancer

Osteonecrosis Version 3.0 - 10/08

detect osteonecrosis at the earliest stages. A **CT scan** provides a three-dimensional image of the bone and can be useful in determining the extent of bone damage. **Surgical procedures** such as a bone biopsy can conclusively diagnose osteonecrosis, but are not commonly done.

### How is osteonecrosis treated?

The goals of treatment for <u>osteonecrosis</u> are to improve the person's use of the affected joint, reduce pain, stop bone damage, and ensure joint survival. Treatment can be conservative or surgical. In order to decide the best treatment for a patient, the following factors are considered:

- The person's age
- The stage of the disorder (early or late)
- The location and the amount of bone affected (small or large)
- The status of cancer and cancer treatment

### Conservative treatment

- Medication to reduce pain
- Reduced weight bearing to slow the damage and promote natural healing.
   Crutches may be recommended to limit weight or pressure on the affected joint.
- Range of motion exercises to keep the joints flexible. This is also important to maintain movement and increase circulation in the joints. This can promote healing and may relieve pain. Physical therapists can teach the correct exercises.
- Electrical stimulation to induce bone growth

Conservative treatments may be used alone or in combination, but they may not provide lasting improvement. Some people may require surgery to permanently repair or replace the joint.

## Surgical Treatment

- Core decompression is a surgery that removes the inner layer of bone. This may reduce pressure within the bone and create an open area for new blood vessels to grow. Sometimes a piece of healthy bone with good blood vessels (bone graft) is put in this area to speed up the process. This procedure works best in the early stages of osteonecrosis and should help relieve pain and promote healing.
- Osteotomy is a surgery that involves taking out a piece of bone, usually a wedge, to reposition the bone so that the tissue lacking blood supply (avascular area) bears less weight than an adjacent healthy area.



Healthy living after treatment for childhood cancer

Osteonecrosis Version 3.0 - 10/08

• **Arthroplasty** – is also referred to as joint replacement. The affected bone is removed and replaced with an artificial joint. This treatment may be needed in the late stages of osteonecrosis and when a joint is destroyed.

## **Health Promoting Behaviors/Interventions**

- Avoid activities that put a lot of stress on your joints. Activities that stress the
  joints include running, jumping, football, soccer, volleyball, basketball and similar
  sports. Activities that are good for joints with osteonecrosis are swimming and
  bicycling.
- Be consistent with recommended exercises.
- Rest joints when they hurt.
- Let your healthcare provider or physical therapist know if there are any changes in your symptoms.
- Take pain or anti-inflammatory medications as prescribed.

### Resources:

- National Institute of Arthritis and Musculoskeletal and Skin Diseases
  National Institutes of Health, 1 AMS Circle, Bethesda, MD 20892-3675
  Phone: 301-495-4484 or 877-226-4267 (toll free), TTY: 301-565-2966
  Fax: 301-718-6366. Web: <a href="https://www.niams.nih.gov/hi/topics/osteonecrosis/index.htm">www.niams.nih.gov/hi/topics/osteonecrosis/index.htm</a>
- American Academy of Orthopaedic Surgeons
   P.O. Box 2058, Des Plaines, IL 60017
   Phone: 800-824-2663 (toll free). Web: <a href="https://www.aaos.org">www.aaos.org</a>

Adapted by Katherine Myint-Hpu, MSN, MPH, PNP, Georgetown University Hospital, Washington, D.C., from "Health Topics: Questions and Answers about Avascular Necrosis" by the National Institute of Arthritis and Musculoskeletal and Skin Diseases, January 2001, and "Avascular Necrosis – Do You Know" by St. Jude Children's Research Hospital, used with permission.

Reviewed by Neyssa Marina MD, Joan Darling PhD, Melissa M. Hudson MD, Smita Bhatia MD, MPH, and Sarah Bottomley MN, RN, CPNP, CPON®.



Healthy living after treatment for childhood cancer

Osteonecrosis Version 3.0 - 10/08

## Additional health information for childhood cancer survivors is available at <a href="https://www.survivorshipguidelines.org">www.survivorshipguidelines.org</a>

**Note:** Throughout this *Health Links* series, the term "childhood cancer" is used to designate pediatric cancers that may occur during childhood, adolescence, or young adulthood. *Health Links* are designed to provide health information for survivors of pediatric cancer, regardless of whether the cancer occurred during childhood, adolescence, or young adulthood.

#### **Disclaimer and Notice of Proprietary Rights**

Introduction to Late Effects Guidelines and Health Links: The "Long-Term Follow-Up Guidelines for Survivors of Childhood, Adolescent, and Young Adult Cancers" and accompanying "Health Links" were developed by the Children's Oncology Group as a collaborative effort of the Late Effects Committee and Nursing Discipline and are maintained and updated by the Children's Oncology Group's Long-Term Follow-Up Guidelines Core Committee and its associated Task Forces.

For Informational Purposes Only: The information and contents of each document or series of documents made available from by the Children's Oncology Group relating to late effects of cancer treatment and care or containing the title "Long-Term Follow-Up Guidelines for Survivors of Childhood, Adolescent, and Young Adult Cancers" or the title "Health Link", whether available in print or electronic format (including any digital format, e-mail transmission, or download from the website), shall be known hereinafter as "Informational Content". All Informational Content is for informational purposes only. The Informational Content is not intended to substitute for medical advice, medical care, diagnosis or treatment obtained from a physician or health care provider.

To cancer patients (if children, their parents or legal guardians): Please seek the advice of a physician or other qualified health provider with any questions you may have regarding a medical condition and do not rely on the Informational Content. The Children's Oncology Group is a research organization and does not provide individualized medical care or treatment.

To physicians and other healthcare providers: The Informational Content is not intended to replace your independent clinical judgment, medical advice, or to exclude other legitimate criteria for screening, health counseling, or intervention for specific complications of childhood cancer treatment. Neither is the Informational Content intended to exclude other reasonable alternative follow-up procedures. The Informational Content is provided as a courtesy, but not intended as a sole source of guidance in the evaluation of childhood cancer survivors. The Children's Oncology Group recognizes that specific patient care decisions are the prerogative of the patient, family, and healthcare provider.

No endorsement of any specific tests, products, or procedures is made by Informational Content, the Children's Oncology Group, or affiliated party or member of the Children's Oncology Group.

No Claim to Accuracy or Completeness: While the Children's Oncology Group has made every attempt to assure that the Informational Content is accurate and complete as of the date of publication, no warranty or representation, express or implied, is made as to the accuracy, reliability, completeness, relevance, or timeliness of such Informational Content.

No Liability on Part of Children's Oncology Group and Related Parties/ Agreement to Indenmify and Hold Harmless the Children's Oncology Group and Related Parties:

No liability is assumed by the Children's Oncology Group or any affiliated party or member thereof for damage resulting from the use, review, or access of the Informational Content, You agree to the following terms of indemnification: (i) "Indemnified Parties" include authors and contributors to the Informational Content, all officers, directors, representatives, employees, agents, and members of the Children's Oncology Group and affiliated organizations; (ii) by using, reviewing, or accessing the Informational Content, you agree, at your own expense, to indemnify, defend and hold harmless Indemnified Parties from any and all losses, liabilities, or damages (including attorneys' fees and costs) resulting from any and all claims, causes of action, suits, proceedings, or demands related to or arising out of use, review or access of the Informational Content.



Osteoradionecrosis Version 3.0 - 10/08

## Osteoradionecrosis after Childhood Cancer

#### What is osteoradionecrosis?

Osteoradionecrosis (ORN) is a problem with bone healing that can occur in people who received high doses of radiation, particularly to the jaw. This complication can occur after dental surgery or extraction of teeth. High doses of radiation can decrease the bone's blood supply. If this happens, the bone gets less oxygen than it needs, resulting in the death (necrosis) of bone tissue. The most commonly affected bone is the jawbone (mandible).

## Who is at risk for osteoradionecrosis?

Survivors who received high doses of radiation to the jaw area (40 Gy or 4000 cGy/rads or higher) are at risk for this complication. Radiation fields that often include the jawbone are as follows:

- Cranial (head/brain)
- Nasopharyngeal (area above the roof of the mouth)
- Oropharyngeal (mouth and throat)
- Neck or spine ("cervical" portion)
- Supraclavicular (area above the collarbones)
- Mantle or mini-mantle (neck/underarm/chest areas)

It is important to obtain your medical records so that you know exactly how much radiation you received and where the radiation was directed. For example, survivors exposed to radiation doses of 50 Gy or higher to the jawbone have the highest risk for the development of ORN.

### When does osteoradionecrosis occur?

Although it is uncommon, ORN most often occurs when a survivor undergoes a dental procedure (such as pulling of tooth) or other surgery involving the jawbone.

### What are the symptoms of osteoradionecrosis?

Symptoms of ORN may occur months to years after radiation. Common symptoms include mouth pain, jaw swelling and difficulty opening the mouth fully (trismus).

### How is osteoradionecrosis diagnosed?

ORN can be diagnosed by physical examination and imaging studies (x-ray, CT scan and/or MRI). Sometimes, a surgeon may need to take a sample (biopsy) of the problem



Healthy living after treatment for childhood cancer

Osteoradionecrosis Version 3.0 - 10/08

area in order to make a definite diagnosis. Radiation therapy records should be reviewed to determine the location and dose of radiation that was given.

### How is osteoradionecrosis treated?

Treatment of ORN is mainly through control of uncomfortable symptoms. Salt-water rinses and light scrubbing of affected tissues may be helpful. Antibiotics may help if a wound becomes infected. Hyperbaric oxygen therapy (oxygen delivered in a pressurized chamber) is sometimes used to increase the amount of oxygen given to the affected tissues and improve the chance of healing.

### Is there anything I can do to prevent osteoradionecrosis?

People who received radiotherapy involving the jaw should:

- Tell their dentist that they received radiation. The dentist will then be able to get details about the radiation treatment before doing any tooth extractions that could lead to ORN.
- Have regular dental care and take good care of their teeth and gums, since the
  risk for cavities is higher in people who received large doses of radiation. The
  dentist may order daily fluoride treatments to reduce the risk of cavities and the
  need for extracting teeth in the future. (See related Health Link: "Dental Health")

#### Resources:

 The Oral Cancer Foundation 3419 Via Lido #205, Newport Beach, CA 92663 Phone (949)-646-8000, Fax (949)-496-3331 Web: www.oralcancerfoundation.org

 The American College of Oral and Maxillofacial Surgeons 1710 Route 29, Galway, NY 12074 Phone (518)-882-6729, Toll Free (800)-522-6676 Fax (518)-882-6730

Web: www.acoms.org

Written by Arnold Paulino MD, Division of Radiation Oncology, Methodist Hospital, Houston, Texas.

Reviewed by Jacqueline Casillas MD, Wendy Landier CPNP, and Joan Darling PhD.



Healthy living after treatment for childhood cancer

Osteoradionecrosis Version 3.0 - 10/08

## Additional health information for childhood cancer survivors is available at <a href="https://www.survivorshipquidelines.org">www.survivorshipquidelines.org</a>

**Note:** Throughout this *Health Links* series, the term "childhood cancer" is used to designate pediatric cancers that may occur during childhood, adolescence, or young adulthood. *Health Links* are designed to provide health information for survivors of pediatric cancer, regardless of whether the cancer occurred during childhood, adolescence, or young adulthood.

#### **Disclaimer and Notice of Proprietary Rights**

Introduction to Late Effects Guidelines and Health Links: The "Long-Term Follow-Up Guidelines for Survivors of Childhood, Adolescent, and Young Adult Cancers" and accompanying "Health Links" were developed by the Children's Oncology Group as a collaborative effort of the Late Effects Committee and Nursing Discipline and are maintained and updated by the Children's Oncology Group's Long-Term Follow-Up Guidelines Core Committee and its associated Task Forces.

For Informational Purposes Only: The information and contents of each document or series of documents made available from by the Children's Oncology Group relating to late effects of cancer treatment and care or containing the title "Long-Term Follow-Up Guidelines for Survivors of Childhood, Adolescent, and Young Adult Cancers" or the title "Health Link", whether available in print or electronic format (including any digital format, e-mail transmission, or download from the website), shall be known hereinafter as "Informational Content". All Informational Content is for informational purposes only. The Informational Content is not intended to substitute for medical advice, medical care, diagnosis or treatment obtained from a physician or health care provider.

To cancer patients (if children, their parents or legal guardians): Please seek the advice of a physician or other qualified health provider with any questions you may have regarding a medical condition and do not rely on the Informational Content. The Children's Oncology Group is a research organization and does not provide individualized medical care or treatment.

To physicians and other healthcare providers: The Informational Content is not intended to replace your independent clinical judgment, medical advice, or to exclude other legitimate criteria for screening, health counseling, or intervention for specific complications of childhood cancer treatment. Neither is the Informational Content intended to exclude other reasonable alternative follow-up procedures. The Informational Content is provided as a courtesy, but not intended as a sole source of guidance in the evaluation of childhood cancer survivors. The Children's Oncology Group recognizes that specific patient care decisions are the prerogative of the patient, family, and healthcare provider.

No endorsement of any specific tests, products, or procedures is made by Informational Content, the Children's Oncology Group, or affiliated party or member of the Children's Oncology Group.

No Claim to Accuracy or Completeness: While the Children's Oncology Group has made every attempt to assure that the Informational Content is accurate and complete as of the date of publication, no warranty or representation, express or implied, is made as to the accuracy, reliability, completeness, relevance, or timeliness of such Informational Content.

No Liability on Part of Children's Oncology Group and Related Parties/ Agreement to Indenmify and Hold Harmless the Children's Oncology Group and Related Parties:

No liability is assumed by the Children's Oncology Group or any affiliated party or member thereof for damage resulting from the use, review, or access of the Informational Content.

You agree to the following terms of indemnification: (i) "Indemnified Parties" include authors and contributors to the Informational Content, all officers, directors, representatives, employees, agents, and members of the Children's Oncology Group and affiliated organizations; (ii) by using, reviewing, or accessing the Informational Content, you agree, at your own expense, to indemnify, defend and hold harmless Indemnified Parties from any and all losses, liabilities, or damages (including attorneys' fees and costs) resulting from any and all claims, causes of action, suits, proceedings, or demands related to or arising out of use, review or access of the Informational Content.



Peripheral Neuropathy Version 3.0 - 10/08

## **Peripheral Neuropathy**

## What is peripheral neuropathy?

Peripheral neuropathy, or damage to the peripheral nerves (nerves outside the brain or spinal cord), is a potential side effect of chemotherapy drugs and may cause the hands or feet to hurt, tingle, and feel numb or weak. Though the discomfort is felt in a muscle or joint, the real damage is to the nerves that control the muscles. Nerves are made up of special cells that carry messages to and from the brain and spinal cord. Damage to the nerve is often caused by a breakdown of the myelin sheath, the coating around nerve fibers that acts as an electrical insulator. There may also be direct damage to the nerve cells from pressure or trauma (for example from a tumor or surgery). Symptoms usually start during treatment and persist, and are not late in onset. Symptoms often improve once treatment has stopped, but for some survivors symptoms may persist for months or years.

## **Symptoms:**

- Burning, tingling, or prickling sensation usually in the hands or feet
- Numbness or sensitivity to pain or temperature
- Extreme sensitivity to touch
- Sharp shooting pain
- Poor balance or coordination
- Loss of reflexes
- Muscle weakness
- Noticeable changes in the way you walk

Muscle weakness may begin around the arch of the foot and in the palm of the hand. It may be difficult to grip things or to perform certain tasks or activities such as writing, buttoning clothes, or tying shoes. The muscles that pull the foot up may weaken and the reflexes may be lost, causing the front part of the foot to fall flat to the floor. This may result in poor balance or coordination, especially when tired. There may be a tendency to drag the feet or lift them high to prevent the feet from dragging.

#### Who is at risk?

People who have received any of the following chemotherapy drugs may be at risk:

- Vincristine
- Vinblastine
- Cisplatin
- Carboplatin



Healthy living after treatment for childhood cancer

Peripheral Neuropathy Version 3.0 - 10/08

People at highest risk for peripheral neuropathy are those who have received higher doses of these drugs or combinations of these drugs. Other risk factors include surgery, severe weight loss, and diabetes or a pre-existing nerve disease. Prolonged pressure on nerves from artificial limbs, wheelchairs, or crutches can also contribute to nerve damage.

#### **Treatment**

#### Rehabilitation services

Since there is no treatment that can cure or reverse nerve damage, treatment is directed toward symptom management. Physical therapy is often helpful in providing exercises to improve strength, balance, and coordination. Occupational therapy can provide help to improve hand/eye coordination and other skills needed for daily life.

#### **Orthotic devices**

Support for feet or ankles can be improved with orthotic devices. Arch supports or splints help prevent the arch from flattening and help improve walking. Splints called ankle-foot-orthoses (AFOs) may be recommended to prevent the ankle from moving too much from side to side and to support the foot when walking.

## Pain management

Your healthcare provider may prescribe medication to control the pain, tingling, and burning sensation. The type of medication depends on the frequency and severity of pain. It is also important to know that some medications will have side effects of their own. Elastic stockings, warm packs, or exercise may also help with the discomfort. These measures will not replace medication but may decrease the need for them. They may also assist in improving mobility and independence.

### Additional recommendations:

- Avoid shoes that are too tight or too loose Just as shoes that are too tight can cause throbbing, rubbing, and cramping, shoes that are too loose can worsen pain and may not provide enough support for already wobbly feet. Well-fitting sneakers or shoes that provide support but are also flexible are best.
- Be sensitive to temperature Many people report that neuropathy feels worse in hot weather or when feet are heavily covered which may prevent adequate air circulation.
- **Keep feet uncovered in bed** Bed sheets resting on toes can cause discomfort due to friction between the sheet and toes.



## Healthy living after treatment for childhood cancer

Peripheral Neuropathy Version 3.0 - 10/08

- Massage Massaging your hands or feet, or having someone else massage them
  can be extremely soothing and relaxing and can increase circulation and boost
  endorphins (chemicals produced in the body that help control pain).
- Cool soaks Cool water soaks to painful hands or feet can sometimes dull pain enough to fall asleep or until pain medication has time to work.

### For additional information, contact:

**Neuropathy Association**, 60 East 42nd Street, Suite 942, New York, NY 10165-0999 Website: <a href="https://www.neuropathy.org">www.neuropathy.org</a> Phone: 212 692-0662

Written by Susan Shannon, RN, MSN, CPNP, CPON®, "STAR" Late Effects Program, Miller Children's Hospital, Long Beach, CA.

Reviewed by Thanh Le, MD, Joetta Deswarte-Wallace RN, MSN, Neyssa Marina MD, Debra Friedman MD, and Josee Pacifico RN, BSc (N).

## Additional health information for childhood cancer survivors is available at <a href="https://www.survivorshipquidelines.org">www.survivorshipquidelines.org</a>

**Note:** Throughout this *Health Links* series, the term "childhood cancer" is used to designate pediatric cancers that may occur during childhood, adolescence, or young adulthood. *Health Links* are designed to provide health information for survivors of pediatric cancer, regardless of whether the cancer occurred during childhood, adolescence, or young adulthood.

#### **Disclaimer and Notice of Proprietary Rights**

Introduction to Late Effects Guidelines and Health Links: The "Long-Term Follow-Up Guidelines for Survivors of Childhood, Adolescent, and Young Adult Cancers" and accompanying "Health Links" were developed by the Children's Oncology Group as a collaborative effort of the Late Effects Committee and Nursing Discipline and are maintained and updated by the Children's Oncology Group's Long-Term Follow-Up Guidelines Core Committee and its associated Task Forces. For Informational Purposes Only. The information and contents of each document or series of documents made available from by the Children's Oncology Group relating to late effects of cancer treatment and care or containing the title "Long-Term Follow-Up Guidelines for Survivors of Childhood, Adolescent, and Young Adult Cancers" or the title "Health Link", whether available in print or electronic format (including any digital format, e-mail transmission, or download from the website), shall be known hereinafter as "Informational Content". All Informational Content is for informational purposes only. The Informational Content is not intended to substitute for medical advice, medical care, diagnosis or treatment obtained from a physician or health care provider.

To cancer patients (if children, their parents or legal guardians): Please seek the advice of a physician or other qualified health provider with any questions you may have regarding a medical condition and do not rely on the Informational Content. The Children's Oncology Group is a research organization and does not provide individualized medical care or treatment.

To physicians and other healthcare providers: The Informational Content is not intended to replace your independent clinical judgment, medical advice, or to exclude other legitimate criteria for screening, health counseling, or intervention for specific complications of childhood cancer treatment. Neither is the Informational Content intended to exclude other reasonable alternative follow-up procedures. The Informational Content is provided as a courtesy, but not intended as a sole source of guidance in the evaluation of childhood cancer survivors. The Children's Oncology Group recognizes that specific patient care decisions are the prerogative of the patient, family, and healthcare provider.

No endorsement of any specific tests, products, or procedures is made by Informational Content, the Children's Oncology Group, or affiliated party or member of the Children's Oncology Group.

No Claim to Accuracy or Completeness: While the Children's Oncology Group has made every attempt to assure that the Informational Content is accurate and complete as of the date of publication, no warranty or representation, express or implied, is made as to the accuracy, reliability, completeness, relevance, or timeliness of such Informational Content.

No Liability on Part of Children's Oncology Group and Related Parties/ Agreement to Indemnify and Hold Harmless the Children's Oncology Group and Related Parties:

No liability is assumed by the Children's Oncology Group or any affiliated party or member thereof for damage resulting from the use, review, or access of the Informational Content.

You agree to the following terms of indemnification: (i) "Indemnified Parties" include authors and contributors to the Informational Content, all officers, directors, representatives, employees, agents, and members of the Children's Oncology Group and affiliated organizations; (ii) by using, reviewing, or accessing the Informational Content, you agree, at your own expense, to indemnify, defend and hold harmless Indemnified Parties from any and all losses, liabilities, or damages (including attorneys' fees and costs) resulting from any and all claims, causes of action, suits, proceedings, or demands related to or arising out of use, review or access of the Informational Content.



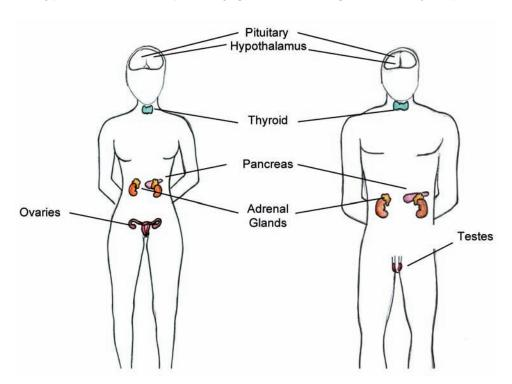
Precocious Puberty Version 3.0 - 10/08

# Endocrine Problems after Childhood Cancer: Precocious Puberty

Children treated for cancer may develop problems as a result of damage to the complex system of glands known as the endocrine system.

## What is the endocrine system?

The endocrine system is a group of glands that regulate body functions including growth, puberty, energy level, urine production, and stress response. Glands of the endocrine system include the pituitary, hypothalamus, thyroid, adrenal, pancreas, ovaries (in females), and testes (in males). The hypothalamus and pituitary are sometimes called the "master glands" because they control many of the other glands in the endocrine system. Unfortunately, some treatments given for childhood cancer can damage the hypothalamus and pituitary gland, resulting in a variety of problems.



#### What are hormones?

Hormones are chemical messengers that carry information from the endocrine glands through the bloodstream. The endocrine system makes many hormones (such as growth hormone, sex hormones, adrenal and thyroid hormones) that maintain specific bodily functions.



Precocious Puberty Version 3.0 - 10/08

## What is the normal age for puberty to begin?

Puberty normally begins between the ages of 8 and 13 in girls, and 9 and 14 in boys. The timing of puberty is influenced by a person's genetic background, and the onset of puberty at a young age may run in families. Most girls begin to develop breasts and then pubic hair at around age 10 or 11. Menstrual periods usually start at around 12 to 13 years of age, but may occur earlier or later and still be normal. Boys usually begin to develop enlargement of the testicles and then pubic hair between 11 and 12 years of age.

## What is precocious puberty?

Precocious puberty means having signs of puberty (such as pubic hair or breast growth) at an age younger than is normally expected. Most doctors agree that a girl has precocious puberty if she develops sexual traits earlier than age 8, and a boy has precocious puberty if he develops sexual traits prior to age 9.

The early release of hormones that causes precocious puberty also causes a growth spurt, with rapid bone growth. Early bone maturation results in less time for growth, so the child with precocious puberty will have a final adult height that is actually much shorter than normal.

## What are the risk factors for developing precocious puberty?

Risk factors include:

- Radiation to the head or brain, especially doses of 18 Gy (1800 cGy/rads) or higher, including the following fields:
  - Head/brain (cranial)
  - Nasopharyngeal (area above the roof of the mouth)
  - Eye or eye socket (orbit)
  - Ear or infratemporal region (midfacial area behind the cheekbones)
- Female gender
- Younger age at the time of cancer treatment

Early puberty is also more common in overweight children.

## Why does precocious puberty happen?

The hypothalamus and pituitary gland may be damaged after radiation treatments. The damage causes them to signal the ovaries (in girls) or testicles (in boys) to make female or male hormones at an earlier time. In other cases, signs of puberty occur early



Healthy living after treatment for childhood cancer

Precocious Puberty Version 3.0 - 10/08

because of abnormalities in the ovaries, testicles or adrenal glands. Tests are done to learn if the cause of precocious puberty is in the brain or in another part of the body.

## What screening is recommended?

All childhood cancer survivors should have a physical examination at least once a year, including measurement of height and weight, and evaluation of pubertal progress. If there are signs of accelerated growth or early puberty, a blood test to check sex hormones produced in the brain (FSH - follicle stimulating hormone; LH - luteinizing hormone), testes (testosterone) or ovaries (estradiol) may be done. Sometimes, an x-ray that measures the developmental age or maturation of bone (bone age) may also be done.

## **How is precocious puberty treated?**

If a problem is detected, a referral should be made to an endocrinologist (doctor who specializes in hormone problems). Medications may be used to temporarily stop puberty and to decrease the rate of bone maturation. It is also important to evaluate and manage the psychological effects of beginning puberty too early. Although children with precocious puberty may have a mature physical appearance, their thoughts, emotions and behaviors are still that of their actual (chronological) age.

Written by Debra Eshelman, RN, MSN, CPNP, After the Cancer Experience (ACE) Pediatric and Young Adult Survivor Programs, Children's Medical Center of Dallas and the University of Texas Southwestern Medical Center, Dallas, TX.

Reviewed by Lillian R. Meacham MD, Priscilla Rieves, MS, RN, CPNP, Charles Sklar MD, Julie Blatt MD, Peggy Kulm RN, MA, and Marcia Leonard RN, PNP.

Illustrated by Devika Bhatia.



Healthy living after treatment for childhood cancer

Precocious Puberty Version 3.0 - 10/08

## Additional health information for childhood cancer survivors is available at <a href="https://www.survivorshipguidelines.org">www.survivorshipguidelines.org</a>

**Note:** Throughout this *Health Links* series, the term "childhood cancer" is used to designate pediatric cancers that may occur during childhood, adolescence, or young adulthood. *Health Links* are designed to provide health information for survivors of pediatric cancer, regardless of whether the cancer occurred during childhood, adolescence, or young adulthood.

#### **Disclaimer and Notice of Proprietary Rights**

Ilntroduction to Late Effects Guidelines and Health Links: The "Long-Term Follow-Up Guidelines for Survivors of Childhood, Adolescent, and Young Adult Cancers" and accompanying "Health Links" were developed by the Children's Oncology Group as a collaborative effort of the Late Effects Committee and Nursing Discipline and are maintained and updated by the Children's Oncology Group's Long-Term Follow-Up Guidelines Core Committee and its associated Task Forces.

For Informational Purposes Only: The information and contents of each document or series of documents made available from by the Children's Oncology Group relating to late effects of cancer treatment and care or containing the title "Long-Term Follow-Up Guidelines for Survivors of Childhood, Adolescent, and Young Adult Cancers" or the title "Health Link", whether available in print or electronic format (including any digital format, e-mail transmission, or download from the website), shall be known hereinafter as "Informational Content". All Informational Content is for informational purposes only. The Informational Content is not intended to substitute for medical advice, medical care, diagnosis or treatment obtained from a physician or health care provider.

To cancer patients (if children, their parents or legal guardians): Please seek the advice of a physician or other qualified health provider with any questions you may have regarding a medical condition and do not rely on the Informational Content. The Children's Oncology Group is a research organization and does not provide individualized medical care or treatment.

To physicians and other healthcare providers: The Informational Content is not intended to replace your independent clinical judgment, medical advice, or to exclude other legitimate criteria for screening, health counseling, or intervention for specific complications of childhood cancer treatment. Neither is the Informational Content intended to exclude other reasonable alternative follow-up procedures. The Informational Content is provided as a courtesy, but not intended as a sole source of guidance in the evaluation of childhood cancer survivors. The Children's Oncology Group recognizes that specific patient care decisions are the prerogative of the patient, family, and healthcare provider.

No endorsement of any specific tests, products, or procedures is made by Informational Content, the Children's Oncology Group, or affiliated party or member of the Children's Oncology Group.

No Claim to Accuracy or Completeness: While the Children's Oncology Group has made every attempt to assure that the Informational Content is accurate and complete as of the date of publication, no warranty or representation, express or implied, is made as to the accuracy, reliability, completeness, relevance, or timeliness of such Informational Content.

No Liability on Part of Children's Oncology Group and Related Parties/ Agreement to Indenmify and Hold Harmless the Children's Oncology Group and Related Parties:

No liability is assumed by the Children's Oncology Group or any affiliated party or member thereof for damage resulting from the use, review, or access of the Informational Content.

You agree to the following terms of indemnification: (i) "Indemnified Parties" include authors and contributors to the Informational Content, all officers, directors, representatives, employees, agents, and members of the Children's Oncology Group and affiliated organizations; (ii) by using, reviewing, or accessing the Informational Content, you agree, at your own expense, to indemnify, defend and hold harmless Indemnified Parties from any and all losses, liabilities, or damages (including attorneys' fees and costs) resulting from any and all claims, causes of action, suits, proceedings, or demands related to or arising out of use, review or access of the Informational Content.



Healthy living after treatment for childhood cancer

Pulmonary Health Version 3.0 - 10/08

## **Pulmonary Health**

The lungs are very important organs that supply oxygen to the body. Sometimes, treatments given for childhood cancer can cause lung damage. If you received any treatments that may cause lung problems, it is important to learn about the lungs, and what you can do to keep them as healthy as possible.

## How the lungs function

The lungs transfer oxygen from the air to the blood, where it is circulated to the body tissues. The lungs also remove carbon dioxide, a waste product made by the body's cells. In order for oxygen to reach the blood, it must move through tiny air sacs (alveoli) in the lungs and into tiny blood vessels (capillaries) that surround each air sac. When the air sacs become damaged or scarred, there is less area for oxygen to enter the bloodstream, and less oxygen reaches the blood. The person may then need to breathe faster in order to get enough oxygen. This can make the person feel short of breath. Other lung problems can be caused by inflammation (swelling) of the air passages in the lungs or increased mucous production as a result of irritation or infection. Symptoms can include cough, wheezing, chest pain, and shortness of breath.



## Am I at risk for lung problems?

If you received any of the following treatments during your cancer therapy, you may be at risk for developing lung problems:

- Bleomycin (See the "Bleomycin Alert" Health Link for more information)
- Carmustine (also known as BCNU)
- Lomustine (also known as CCNU)
- Busulfan
- Radiation to the chest
- Total body irradiation (TBI)
- Surgery to the chest or lung (this does NOT include surgery for placement of a central line, such as a Hickman, Broviac, Port-a-Cath or Mediport)
- Bone marrow transplant or stem cell transplant from a donor other than yourself (allogeneic transplant), if you then developed chronic graft-versus-host disease (chronic GVHD)



## Healthy living after treatment for childhood cancer

Pulmonary Health Version 3.0 - 10/08

Certain chemotherapy drugs known as anthracyclines, such as daunorubicin (Daunomycin®), doxorubicin (Adriamycin®), and idarubicin (Idamycin®) can damage the heart and may contribute to lung problems, especially if given in combination with bleomycin, BCNU, CCNU, and radiation treatment.

Other factors that may increase your risk are:

- Younger age at the time of cancer treatment
- A history of lung infections, asthma or other lung problems
- Tobacco use or exposure to second hand smoke

## What problems can develop?

Problems can include scarring of the lungs (pulmonary fibrosis), repeated lung infections (such as chronic bronchitis, bronchiectasis, or recurrent pneumonia), inflammation of the lung tissues and small airways within the lungs (bronchiolitis obliterans), and rupture of the tiny air sacs in the lungs or thickening and blockage of air passages within the lungs (restrictive/obstructive lung disease).

## What are the symptoms of lung damage?

Symptoms may include shortness of breath, frequent coughing and/or wheezing, chest pain, and frequent lung infections, such as bronchitis or pneumonia. Becoming easily fatigued or short of breath during mild exercise (exercise intolerance) is sometimes an early symptom of lung damage.

## What monitoring is recommended?

- A yearly medical check-up is recommended.
- A chest x-ray and pulmonary function tests (including DLCO and spirometry)
  may show lung problems that are not apparent during a check-up. For this
  reason, it is helpful to have these tests done at least once (at least two years
  after completing cancer treatment) to find out if there are any problems. Your
  healthcare provider can decide if further testing is needed based on these results.

## Are there any special precautions I should take?

If you have had any of the treatments listed above you should:

- Get the pneumococcal (pneumonia) vaccine.
- Get yearly influenza (flu) vaccines.
- Avoid SCUBA diving, unless you have had a complete check-up and have been advised by a pulmonologist (lung specialist) that diving is safe.



Healthy living after treatment for childhood cancer

Pulmonary Health Version 3.0 - 10/08

## What can I do to prevent lung problems?

- If you don't smoke, DON'T START.
- If you smoke, QUIT! **Quitting is the most important thing you can do** to keep your lungs and you healthy.
- Avoid second-hand smoke.
- Get regular physical exercise.
- Avoid breathing toxic fumes from chemicals, solvents, and paints.
- Follow all safety rules in your workplace, such as the use of protective ventilators in some work environments. Report any unsafe working conditions to the Occupational Safety and Health Administration (OSHA).

## Where can a smoker find help in order to quit?

Your most important resources for quitting smoking are your family, friends and your healthcare provider. Listed below are some additional sources of education and support:

### **Telephone Resources:**

If you don't have access to the Internet, you can call the following organizations to request educational materials (usually free) about how to guit smoking:

American Cancer Society: 1-800-ACS-2345
American Heart Association: 1-800-AHA-USA1
American Lung Association: 1-800-LUNG-USA
National Cancer Institute: 1-877-44U-QUIT

#### On-Line Resources:

If you have access to the Internet, you may find the following websites helpful:

### www.surgeongeneral.gov/tobacco/

Very specific tips for getting ready to quit and how to handle the first week. Also has information on myths that can keep you from quitting.

### www.cdc.gov/tobacco/

The Center for Disease Control's Tobacco Information and Prevention Source (TIPS) includes guides for quitting the tobacco habit.

### www.lungsusa.org/ffs

The American Lung Association's free on-line "Freedom From Smoking" program.

### www.smokefree.org

On-line assistance from the National Institutes of Health to help you quit smoking.



# Health Link Healthy living after treatment for childhood cancer

Pulmonary Health Version 3.0 - 10/08

## Where can I find more information about how to keep my lungs healthy?

More information about the lungs, and how to keep them healthy, is available at:

## www.nhlbi.nih.gov/health/public/lung/

The National Heart, Lung and Blood Institute's web site containing general information for patients and families.

## www.nlhep.org/

The National Lung Health Education Program has information for patients about how to keep lungs healthy.

Written by Charlene Maxen RN, CNP, CPON® and Sarah Friebert MD, Division of Hematology/Oncology, Childrens Hospital Medical Center of Akron, Akron, Ohio.

Reviewed by Melissa M. Hudson MD, Debra Friedman MD, John R. Mussman, Neyssa Marina MD, Wendy Landier, RN, MSN, CPNP, Kevin Oeffinger MD, and Johanne Soucy RN, B.SC.N.

Illustrated by Devika Bhatia.



Healthy living after treatment for childhood cancer

Pulmonary Health Version 3.0 - 10/08

## Additional health information for childhood cancer survivors is available at <a href="https://www.survivorshipguidelines.org">www.survivorshipguidelines.org</a>

**Note:** Throughout this *Health Links* series, the term "childhood cancer" is used to designate pediatric cancers that may occur during childhood, adolescence, or young adulthood. *Health Links* are designed to provide health information for survivors of pediatric cancer, regardless of whether the cancer occurred during childhood, adolescence, or young adulthood

#### **Disclaimer and Notice of Proprietary Rights**

Introduction to Late Effects Guidelines and Health Links: The "Long-Term Follow-Up Guidelines for Survivors of Childhood, Adolescent, and Young Adult Cancers" and accompanying "Health Links" were developed by the Children's Oncology Group as a collaborative effort of the Late Effects Committee and Nursing Discipline and are maintained and updated by the Children's Oncology Group's Long-Term Follow-Up Guidelines Core Committee and its associated Task Forces. For Informational Purposes Only: The information and contents of each document or series of documents made available from by the Children's Oncology Group relating to late effects of cancer treatment and care or containing the title "Long-Term Follow-Up Guidelines for Survivors of Childhood, Adolescent, and Young Adult Cancers" or the title "Health Link", whether available in print or electronic format (including any digital format, e-mail transmission, or download from the website), shall be known hereinafter as "Informational Content". All Informational Content is for informational purposes only. The Informational Content is not intended to substitute for medical advice, medical care, diagnosis or treatment obtained from a physician or health care provider.

To cancer patients (if children, their parents or legal guardians): Please seek the advice of a physician or other qualified health provider with any questions you may have regarding a medical condition and do not rely on the Informational Content. The Children's Oncology Group is a research organization and does not provide individualized medical care or treatment.

To physicians and other healthcare providers: The Informational Content is not intended to replace your independent clinical judgment, medical advice, or to exclude other legitimate criteria for screening, health counseling, or intervention for specific complications of childhood cancer treatment. Neither is the Informational Content intended to exclude other reasonable alternative follow-up procedures. The Informational Content is provided as a courtesy, but not intended as a sole source of guidance in the evaluation of childhood cancer survivors. The Children's Oncology Group recognizes that specific patient care decisions are the prerogative of the patient, family, and healthcare provider.

No endorsement of any specific tests, products, or procedures is made by Informational Content, the Children's Oncology Group, or affiliated party or member of the Children's Oncology Group.

No Claim to Accuracy or Completeness: While the Children's Oncology Group has made every attempt to assure that the Informational Content is accurate and complete as of the date of publication, no warranty or representation, express or implied, is made as to the accuracy, reliability, completeness, relevance, or timeliness of such Informational Content.

No Liability on Part of Children's Oncology Group and Related Parties/ Agreement to Indenmify and Hold Harmless the Children's Oncology Group and Related Parties:

No liability is assumed by the Children's Oncology Group or any affiliated party or member thereof for damage resulting from the use, review, or access of the Informational Content.

You agree to the following terms of indemnification: (i) "Indemnified Parties" include authors and contributors to the Informational Content, all officers, directors, representatives, employees, agents, and members of the Children's Oncology Group and affiliated organizations; (ii) by using, reviewing, or accessing the Informational Content, you agree, at your own expense, to indemnify, defend and hold harmless Indemnified Parties from any and all losses, liabilities, or damages (including attorneys' fees and costs) resulting from any and all claims, causes of action, suits, proceedings, or demands related to or arising out of use, review or access of the Informational Content.



Raynaud's Phenomenon Version 3.0 - 10/08

## Raynaud's Phenomenon

## What is Raynaud's Phenomenon?

Raynaud's is a condition that may cause some areas of your body to feel numb and cool in response to cold temperatures or stress. The condition is a disorder that causes occasional narrowing of blood vessels, limiting blood flow for brief periods of time. This is called a vasospasm. During periods of vasospasm, the skin is deprived of oxygen, and may become pale and then turn a bluish color. As the blood vessels relax and blood flow resumes, the skin may become red. The hands and feet are most commonly affected, but Raynaud's may also involve the nose, lips, cheeks, and earlobes.

## **Symptoms**

- Changes in skin color (often from white to blue to red)
- Changes in skin temperature (affected areas feel cooler)
- Numbness or prickly feeling in the fingers (not thumbs) and toes
- Occasional episodes of pain (described as throbbing) and swelling

## What happens during an attack?

For most people, cold temperature or stress triggers an attack. Typically, when the body is exposed to cold, the hands and feet lose heat rapidly. In order to conserve heat, the body reduces blood flow near the skin surface and moves it deeper in the body. For people with Raynaud's, this normal response is exaggerated by sudden spasms of the small blood vessels that supply blood to the fingers and toes. This greatly reduces the blood supply to the hands and feet, causing changes in the skin color and temperature. The first sign is often pallor (or whiteness), in response to the spasm. The skin may then appear blue (cyanotic) and feel numb or cold, because of a lack of oxygen-rich blood. Finally, the skin may turn red and become swollen, as the small blood vessels relax and dilate, and blood flow returns. Commonly, throbbing and tingling may occur in the fingers and toes as the attack ends. Raynaud's attacks can last from seconds to hours.

#### Who is at risk?

Childhood cancer survivors who received treatment with vinblastine or vincristine sometimes develop Raynaud's.

#### **Prevention**

Raynaud's is usually a chronic condition that you may need to manage for life. Some people may see improvement slowly over several years. Prevention of attacks is key:



Healthy living after treatment for childhood cancer

Raynaud's Phenomenon Version 3.0 - 10/08

- Dress warmly when outdoors.
- Take precautions indoors. Wear socks. Avoid drafts such as when opening the refrigerator or freezer. Wear mittens when handling cold items. Use the air conditioner sparingly. Use insulated drinking glasses.
- Avoid putting unprotected hands in cold water.
- Do not use tobacco or illegal drugs as such as cocaine. Nicotine and cocaine constrict blood vessels and causes the skin temperature to drop, which may lead to an attack.
- Exercise. Regular exercise can enhance circulation and help control stress.
- **Control stress**. Since stress is often a trigger for Raynaud's attacks, managing stress may help make the attacks shorter and less frequent.

### **Treatment**

Treatment is directed at reducing the number and severity of attacks in order to prevent tissue damage. People with Raynaud's should follow all of the above recommendations for preventing attacks. In addition, if attacks are triggered by exposure to cold, placing the affected body part in warm water may help to stop symptoms. Other treatment methods include medications and biofeedback.

#### Medications

Medications that help to dilate blood vessels and promote circulation are sometimes prescribed for management of severe symptoms.

Certain prescription medications can sometimes make symptoms worse. These include birth control pills and some heart and blood pressure medicines. If you are taking any of these medications and are having symptoms of Raynaud's, consult with your healthcare provider regarding possible alternatives.

Certain over-the-counter cold or diet pills can make symptoms worse and should be avoided. These include drugs that contain **pseudoephedrine** (such as Actifed®, Chlor-Trimeton®, and Sudafed®).

### **Biofeedback**

Using your mind to control stress and body temperature may help to decrease the severity and frequency of attacks. This may include guided imagery and/or deep breathing exercises. A psychologist may be helpful in designing a biofeedback program that meets your needs.



Healthy living after treatment for childhood cancer

Raynaud's Phenomenon Version 3.0 - 10/08

Written by Susan Shannon, RN, MSN, CPNP, CPON®, "STAR" Late Effects Program, Miller Children's Hospital, Long Beach, CA.

Reviewed by Thanh Le MD, Joetta Deswarte-Wallace RN, MSN, Neyssa Marina MD, Debra Friedman MD, Melissa M. Hudson MD, Rebecca D. Pentz PhD, John R. Mussman, and Josee Pacifico RN, BSc (N).

## Additional health information for childhood cancer survivors is available at <a href="https://www.survivorshipguidelines.org">www.survivorshipguidelines.org</a>

**Note:** Throughout this *Health Links* series, the term "childhood cancer" is used to designate pediatric cancers that may occur during childhood, adolescence, or young adulthood. *Health Links* are designed to provide health information for survivors of pediatric cancer, regardless of whether the cancer occurred during childhood, adolescence, or young adulthood.

#### **Disclaimer and Notice of Proprietary Rights**

Introduction to Late Effects Guidelines and Health Links: The "Long-Term Follow-Up Guidelines for Survivors of Childhood, Adolescent, and Young Adult Cancers" and accompanying "Health Links" were developed by the Children's Oncology Group as a collaborative effort of the Late Effects Committee and Nursing Discipline and are maintained and updated by the Children's Oncology Group's Long-Term Follow-Up Guidelines Core Committee and its associated Task Forces.

For Informational Purposes Only: The information and contents of each document or series of documents made available from by the Children's Oncology Group relating to late effects of cancer treatment and care or containing the title "Long-Term Follow-Up Guidelines for Survivors of Childhood, Adolescent, and Young Adult Cancers" or the title "Health Link", whether available in print or electronic format (including any digital format, e-mail transmission, or download from the website), shall be known hereinafter as "Informational Content". All Informational Content is for informational purposes only. The Informational Content is not intended to substitute for medical advice, medical care, diagnosis or treatment obtained from a physician or health care provider.

To cancer patients (if children, their parents or legal guardians): Please seek the advice of a physician or other qualified health provider with any questions you may have regarding a medical condition and do not rely on the Informational Content. The Children's Oncology Group is a research organization and does not provide individualized medical care or treatment

To physicians and other healthcare providers: The Informational Content is not intended to replace your independent clinical judgment, medical advice, or to exclude other legitimate criteria for screening, health counseling, or intervention for specific complications of childhood cancer treatment. Neither is the Informational Content intended to exclude other reasonable alternative follow-up procedures. The Informational Content is provided as a courtesy, but not intended as a sole source of guidance in the evaluation of childhood cancer survivors. The Children's Oncology Group recognizes that specific patient care decisions are the prerogative of the patient, family, and healthcare provider.

No endorsement of any specific tests, products, or procedures is made by Informational Content, the Children's Oncology Group, or affiliated party or member of the Children's Oncology Group.

No Claim to Accuracy or Completeness: While the Children's Oncology Group has made every attempt to assure that the Informational Content is accurate and complete as of the date of publication, no warranty or representation, express or implied, is made as to the accuracy, reliability, completeness, relevance, or timeliness of such Informational Content. No Liability on Part of Children's Oncology Group and Related Parties/ Agreement to Indemnify and Hold Harmless the Children's Oncology Group and Related Parties:

No liability is assumed by the Children's Oncology Group or any affiliated party or member thereof for damage resulting from the use, review, or access of the Informational Content. You agree to the following terms of indemnification: (i) "Indemnified Parties" include authors and contributors to the Informational Content, all officers, directors, representatives, employees, agents, and members of the Children's Oncology Group and affiliated organizations; (ii) by using, reviewing, or accessing the Informational Content, you agree, at your own expense, to indemnify, defend and hold harmless Indemnified Parties from any and all claims, causes of action, suits, proceedings, or demands related to or arising out of use, review or access of the Informational Content.



Reducing Risk of Cancers Version 3.0 - 10/08

Healthy living after treatment for childhood cancer

## Reducing the Risk of Second Cancers

Learning about the risk of developing a second cancer can be frustrating and anxiety provoking. After your battle with childhood cancer, the last thing you want to be reminded about is the risk of developing a second cancer during adulthood. For a variety of reasons, the risk of cancer increases for everyone as they age. Several studies have shown that as childhood cancer survivors become older, they have a slightly higher risk of developing (a second) cancer compared to people their same age in the general population. Things that can contribute to this risk are the person's age during cancer therapy, their specific treatment, and their genetic and family history.

### Who is at risk for second cancer?

- People who received certain chemotherapy drugs. Some treatments for childhood cancer increase the risk of second cancers. Rarely, people can develop acute myeloid leukemia after treatment. Secondary leukemia usually occurs, if at all, within the first 10 years following treatment of the original cancer. The risk of developing a secondary leukemia is increased for people who were treated with high doses of alkylating agents (such as cyclophosphamide or nitrogen mustard), epipodophyllotoxins (such as etoposide or teniposide), and anthracycline chemotherapy drugs (such as doxorubicin or daunorubicin), and for those who received a hematopoietic cell transplant (HCT).
- People who received radiation therapy, especially at a young age. Radiation therapy given for childhood cancer increases the risk of developing a secondary solid tumor as a person ages. The most common sites include the skin, breast, central nervous system (the brain and spine), thyroid gland, and bones. In contrast to secondary leukemias, secondary solid tumors most commonly appear 10 or more years after treatment. The risk of developing a secondary solid tumor is increased when radiation is delivered at high doses and over large fields to children at a young age.
- People who have a history of cancer in their family. Some cancer patients have inherited gene changes (mutations) that increase the chances of getting a second cancer. But overall, these inherited changes are relatively uncommon and account for less than 10 percent of patients with cancer. Doctors suspect the presence of a cancer gene when a family history shows multiple cancers among young people in every generation, or when cancer occurs in both sides of paired organs (such as the eyes, breasts, kidneys, etc.) If you have any questions or think that cancer may "run in your family" you should talk to your healthcare provider. A review of your family medical history will tell whether genetic counseling or testing is needed.



Healthy living after treatment for childhood cancer

Reducing Risk of Cancers Version 3.0 - 10/08

## What if you are in a high-risk group?

You can find out if you are at high risk for developing a second cancer by going over your cancer treatment and family history with your healthcare provider or a cancer specialist. In some cases, early or more frequent screening may be recommended to increase the likelihood that second cancers are detected early, when they are most effectively treated. Be sure to get all screening tests that are recommended for you.

## What monitoring is recommended?

By practicing health maintenance behaviors, you can improve your awareness of changes in your body and increase the likelihood that problems will be detected at earlier stages. All childhood cancer survivors should have a yearly comprehensive health check-up. You should also have any cancer screening evaluations appropriate for you based on your age, sex, and treatment history. Knowing the details of your previous medical history, including exposures to chemotherapy, radiation, and surgery, is vital to your future health. This information should be available to you or your healthcare provider from the hospital or clinic where you received your cancer therapy. Developing a relationship with a primary care provider who knows your cancer treatment history, risks of late complications, and recommended screening evaluations will improve the chances of catching problems at earlier, more treatable stages.

## What symptoms should I be alert for?

Be sure to report any new or persistent symptoms to your healthcare provider promptly.

Types of symptoms that you should report include:

- Easy bruising or bleeding
- Paleness of the skin
- Excessive fatigue
- Bone pain
- Changes in moles
- Sores that do not heal
- Lumps
- Difficulty swallowing
- Changes in bowel habits
- Persistent abdominal pain
- Blood in the stools
- Blood in the urine



Healthy living after treatment for childhood cancer

Reducing Risk of Cancers Version 3.0 - 10/08

- Painful urination or defecation
- Persistent cough or hoarseness
- Shortness of breath
- Bloody sputum
- Discolored areas or sores in the mouth that do not heal
- Persistent headaches
- Vision changes
- Persistent early morning vomiting.

## What can I do to lower the risk of getting a second cancer?

Avoid cancer-promoting habits. Survivors should not smoke or chew tobacco and should avoid exposure to secondhand smoke when at all possible. Because skin cancers are one of the most common second cancers after childhood cancer, especially for those treated with radiation therapy, you should take extra care to protect your skin from sun exposure. This includes regularly using sunscreen with sun protection factor (SPF) of 15 or more, wearing protective clothing, avoiding outdoor activities from 10 am to 2 pm when the sun's rays are most intense, and not tanning.

**Drink alcohol only in moderation**. Heavy drinkers, especially those who use tobacco, have a high risk of cancer of the mouth, throat, and esophagus. The risk of breast cancer may be increased in women who drink alcohol. Limiting the use of alcohol can reduce these cancer risks and decrease the chances of other alcohol-related problems, such as liver disease.

**Eat right**. A high intake of dietary fat has been linked to the risk of several common adult cancers. People who eat high-fat diets have a greater risk of getting colon cancer; this may also be true for breast and prostate cancers. High-fat diets are also associated with obesity, heart disease, and other health problems. To reduce all of these risks, daily fat intake should be limited to 30% or less of your total calories.

Dietary fiber is found in whole grains, several types of vegetables, and certain fruits. Fiber reduces the time it takes for wastes to pass through the intestinal tract. High-fiber foods also tend to be low in fat.

Eating cruciferous vegetables also helps reduce cancer risk. Cruciferous vegetables include cabbage, brussel sprouts, broccoli, and cauliflower. Eating these vegetables is thought to protect against cancer by blocking the effects of cancer-causing chemicals in other foods. Cruciferous vegetables are also high in fiber and low in fat. These foods should be included frequently in the diet.

Some chemicals used to preserve foods are cancer-promoting (carcinogenic) in large



Healthy living after treatment for childhood cancer

Reducing Risk of Cancers Version 3.0 - 10/08

quantities. Diets high in salt-cured and pickled foods and lunchmeats that contain preservatives like nitrites can increase the risk of cancer in the stomach and esophagus. Some of these foods, especially lunchmeats, are also high in fat. Foods of this kind should be eaten rarely and in small portions.

Diets rich in vitamins C and A have been shown to reduce cancer risk in animal studies. People whose diets are rich in vitamin C appear less likely to get cancer, especially cancer of the stomach and esophagus. The best way to get these nutrients is to eat lots of fresh fruits and vegetables. Citrus fruits, melons, cruciferous vegetables, and greens are high in vitamin C. Good sources of vitamin A are dark green and deep yellow vegetables and certain fruits. If your diet is low in vitamins, a vitamin supplement may help, but avoid extra high doses, since these can cause serious side effects.

Start today by taking time to review your health habits, and practice healthy behaviors that will help keep your risk of second cancers to a minimum.

Written by Melissa M. Hudson MD and Allison Hester, RN, MSN, CPNP, After Completion of Therapy (ACT) Clinic, St. Jude Children's Research Hospital, Memphis, TN. Portions adapted from CCSS Newsletter, Fall 1999 and Winter 2001, used with permission.

Reviewed by Smita Bhatia MD, MPH, Debra Friedman MD, Fran Wiley RN, MN, and Jill Meredith RN, BSN, OCN®.



Healthy living after treatment for childhood cancer

Reducing Risk of Cancers Version 3.0 - 10/08

## Additional health information for childhood cancer survivors is available at <a href="https://www.survivorshipguidelines.org">www.survivorshipguidelines.org</a>

**Note:** Throughout this *Health Links* series, the term "childhood cancer" is used to designate pediatric cancers that may occur during childhood, adolescence, or young adulthood. *Health Links* are designed to provide health information for survivors of pediatric cancer, regardless of whether the cancer occurred during childhood, adolescence, or young adulthood.

#### **Disclaimer and Notice of Proprietary Rights**

Introduction to Late Effects Guidelines and Health Links: The "Long-Term Follow-Up Guidelines for Survivors of Childhood, Adolescent, and Young Adult Cancers" and accompanying "Health Links" were developed by the Children's Oncology Group as a collaborative effort of the Late Effects Committee and Nursing Discipline and are maintained and updated by the Children's Oncology Group's Long-Term Follow-Up Guidelines Core Committee and its associated Task Forces.

For Informational Purposes Only: The information and contents of each document or series of documents made available from by the Children's Oncology Group relating to late effects of cancer treatment and care or containing the title "Long-Term Follow-Up Guidelines for Survivors of Childhood, Adolescent, and Young Adult Cancers" or the title "Health Link", whether available in print or electronic format (including any digital format, e-mail transmission, or download from the website), shall be known hereinafter as "Informational Content". All Informational Content is for informational purposes only. The Informational Content is not intended to substitute for medical advice, medical care, diagnosis or treatment obtained from a physician or health care provider.

To cancer patients (if children, their parents or legal guardians): Please seek the advice of a physician or other qualified health provider with any questions you may have regarding a medical condition and do not rely on the Informational Content. The Children's Oncology Group is a research organization and does not provide individualized medical care or treatment.

To physicians and other healthcare providers: The Informational Content is not intended to replace your independent clinical judgment, medical advice, or to exclude other legitimate criteria for screening, health counseling, or intervention for specific complications of childhood cancer treatment. Neither is the Informational Content intended to exclude other reasonable alternative follow-up procedures. The Informational Content is provided as a courtesy, but not intended as a sole source of guidance in the evaluation of childhood cancer survivors. The Children's Oncology Group recognizes that specific patient care decisions are the prerogative of the patient, family, and healthcare provider.

No endorsement of any specific tests, products, or procedures is made by Informational Content, the Children's Oncology Group, or affiliated party or member of the Children's Oncology Group.

No Claim to Accuracy or Completeness: While the Children's Oncology Group has made every attempt to assure that the Informational Content is accurate and complete as of the date of publication, no warranty or representation, express or implied, is made as to the accuracy, reliability, completeness, relevance, or timeliness of such Informational Content.

No Liability on Part of Children's Oncology Group and Related Parties/ Agreement to Indenmify and Hold Harmless the Children's Oncology Group and Related Parties:

No liability is assumed by the Children's Oncology Group or any affiliated party or member thereof for damage resulting from the use, review, or access of the Informational Content, You agree to the following terms of indemnification: (i) "Indemnified Parties" include authors and contributors to the Informational Content, all officers, directors, representatives, employees, agents, and members of the Children's Oncology Group and affiliated organizations; (ii) by using, reviewing, or accessing the Informational Content, you agree, at your own expense, to indemnify, defend and hold harmless Indemnified Parties from any and all losses, liabilities, or damages (including attorneys' fees and costs) resulting from any and all claims, causes of action, suits, proceedings, or demands related to or arising out of use, review or access of the Informational Content.



Scoliosis and Kyphosis Version 3.0 - 10/08

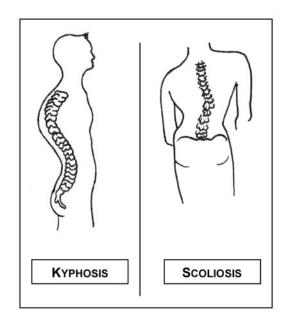
# Scoliosis and Kyphosis after Treatment for Childhood Cancer

The spine, or "backbone" is actually a group of bones stacked in a straight line down the middle of the back, held together with muscles and ligaments. Treatment for childhood cancer can sometimes result in abnormal curvatures of the spine, known as scoliosis and kyphosis.

### What is scoliosis?

Scoliosis is a sideways rotation of the spine. Instead of appearing as a straight line when viewed from the back, the spine appears curved, like the letter "S" or the letter "C". Signs of scoliosis may include:

- Uneven shoulder blades
- Uneven hips
- Uneven waist
- "Leaning" of the back to one side
- Head not centered above pelvis
- One leg longer than the other



## What is kyphosis?

Kyphosis is an abnormal rounding of the upper part of the back. When viewed from the side, it may appear as if the person is slouching or has a "hump" on the back.

### What causes scoliosis?

Scoliosis occurs in many young people, especially teenagers, and is most often "idiopathic," meaning that the cause is not known. However, people who have received radiation, to the chest, abdomen, or spine, especially when combined with surgery, are at increased risk for uneven development of the muscles, bones, and soft tissues of the back, resulting in scoliosis.

### What are the risk factors for scoliosis after treatment for childhood cancer?

People at risk include those who had:

 Radiation to the trunk (including any area from the shoulders down to the pelvis), especially if:



## Healthy living after treatment for childhood cancer

Scoliosis and Kyphosis Version 3.0 - 10/08

- The dose was 20 Gy (2000 cGy/rads) or higher.
- The radiation treatment area was to one half of the chest or abdomen.
- There was also surgery to the chest, abdomen, or spine.
- A tumor in or near the spine

## What causes kyphosis?

Kyphosis sometimes develops from stretching of the spinal ligaments, causing the natural curve of the spine to increase. Kyphosis can also be caused by uneven development of the back muscles and ligaments as a result of radiation.

## What are the risk factors for kyphosis after treatment for childhood cancer?

People at risk include those who had:

- Radiation to the chest or upper abdomen, especially in doses of 20 Gy (2000 cGy/rads) or higher
- Spinal radiation at a dose of 30 Gy (3000 cGy/rads) or higher
- A tumor in or near the spine

## How is the diagnosis made?

Signs of scoliosis or kyphosis may be detected on physical examination. X-rays of the spine confirm the diagnosis. Scoliosis is diagnosed when there is at least a 10-degree lateral (side-to-side) curve on the x-ray. Kyphosis is diagnosed when there is at least a 50-degree curve on the x-ray.

#### What treatment is needed?

Treatment for kyphosis and scoliosis is usually done in stages. The first stage is usually "observation." During this stage, the curve is closely monitored, especially during periods of rapid growth, such as during puberty. If the curve does not get worse, observation may be all that is necessary.

If the curve progresses, the next step is usually bracing (a plastic body brace worn under the clothing). The goal of bracing is to halt progression or help correct the abnormal spinal curvature.

The final treatment step is surgery. This is done in cases of serious curves that are not manageable with observation or bracing alone.



Healthy living after treatment for childhood cancer

Scoliosis and Kyphosis Version 3.0 - 10/08

## What monitoring is required?

If scoliosis or kyphosis is suspected, a x-ray of the spine should be obtained. If the curve is more than 10 degree for scoliosis or more than 50 degrees for kyphosis, a referral is usually made to an orthopedic (bone) specialist.

Written by Wendy Landier, RN, MSN, CPNP, CPON®, Survivorship Clinic, City of Hope National Medical Center, Duarte, CA.

Reviewed by Melissa M. Hudson MD, Debra Friedman MD, Smita Bhatia MD, MPH, Louis S. Constine, MD, and Johanne Soucy RN, B.SC.N.

Illustrated by Devika Bhatia.

## Additional health information for childhood cancer survivors is available at <a href="https://www.survivorshipguidelines.org">www.survivorshipguidelines.org</a>

**Note:** Throughout this *Health Links* series, the term "childhood cancer" is used to designate pediatric cancers that may occur during childhood, adolescence, or young adulthood. *Health Links* are designed to provide health information for survivors of pediatric cancer, regardless of whether the cancer occurred during childhood, adolescence, or young adulthood.

#### **Disclaimer and Notice of Proprietary Rights**

Introduction to Late Effects Guidelines and Health Links: The "Long-Term Follow-Up Guidelines for Survivors of Childhood, Adolescent, and Young Adult Cancers" and accompanying "Health Links" were developed by the Children's Oncology Group as a collaborative effort of the Late Effects Committee and Nursing Discipline and are maintained and updated by the Children's Oncology Group's Long-Term Follow-Up Guidelines Core Committee and its associated Task Forces.

For Informational Purposes Only: The information and contents of each document or series of documents made available from by the Children's Oncology Group relating to late effects of cancer treatment and care or containing the title "Long-Term Follow-Up Guidelines for Survivors of Childhood, Adolescent, and Young Adult Cancers" or the title "Health Link", whether available in print or electronic format (including any digital format, e-mail transmission, or download from the website), shall be known hereinafter as "Informational Content". All Informational Content is for informational purposes only. The Informational Content is not intended to substitute for medical advice, medical care, diagnosis or treatment obtained from a physician or health care provider.

To cancer patients (if children, their parents or legal guardians): Please seek the advice of a physician or other qualified health provider with any questions you may have regarding a medical condition and do not rely on the Informational Content. The Children's Oncology Group is a research organization and does not provide individualized medical care or treatment.

To physicians and other healthcare providers: The Informational Content is not intended to replace your independent clinical judgment, medical advice, or to exclude other legitimate criteria for screening, health counseling, or intervention for specific complications of childhood cancer treatment. Neither is the Informational Content intended to exclude other reasonable alternative follow-up procedures. The Informational Content is provided as a courtesy, but not intended as a sole source of guidance in the evaluation of childhood cancer survivors. The Children's Oncology Group recognizes that specific patient care decisions are the prerogative of the patient, family, and healthcare provider.

No endorsement of any specific tests, products, or procedures is made by Informational Content, the Children's Oncology Group, or affiliated party or member of the Children's Oncology Group.

No Claim to Accuracy or Completeness: While the Children's Oncology Group has made every attempt to assure that the Informational Content is accurate and complete as of the date of publication, no warranty or representation, express or implied, is made as to the accuracy, reliability, completeness, relevance, or timeliness of such Informational Content.

No Liability on Part of Children's Oncology Group and Related Parties/ Agreement to Indenmify and Hold Harmless the Children's Oncology Group and Related Parties:

No liability is assumed by the Children's Oncology Group or any affiliated party or member thereof for damage resulting from the use, review, or access of the Informational Content.

You agree to the following terms of indemnification: (i) "Indemnified Parties" include authors and contributors to the Informational Content, all officers, directors, representatives, employees, agents, and members of the Children's Oncology Group and affiliated organizations; (ii) by using, reviewing, or accessing the Informational Content, you agree, at your own expense, to indemnify, defend and hold harmless Indemnified Parties from any and all losses, liabilities, or damages (including attorneys' fees and costs) resulting from any and all claims, causes of action, suits, proceedings, or demands related to or arising out of use, review or access of the Informational Content.



Single Kidney Health Version 3.0 - 10/08

## **Keeping Your Single Kidney Healthy**

The kidneys are vital organs responsible for filtering out waste products from the blood, controlling blood pressure, and stimulating red blood cell production. Treatment for child-hood cancer sometimes requires removal of one kidney (nephrectomy). Although you can live a healthy life with only one kidney, it is important that you take steps to protect your remaining kidney in order to keep it as healthy as possible.

## What follow up is recommended?

- Have a medical check-up at least yearly. This should include a blood pressure check and urinalysis.
- Have a blood test for kidney function (BUN, creatinine) and electrolytes (blood salts and minerals) at your first long-term follow-up visit (at least 2 years after completing cancer treatment). If problems are detected, follow your health care provider's recommendations.
- If you have high blood pressure, protein in the urine, or other signs of worsening kidney problems, you should have an evaluation by a nephrologist (kidney specialist).

## What can I do to keep my kidney healthy?

- **Drink plenty of water**, especially when playing sports, while out in the sun, and during hot weather.
- Call your healthcare provider immediately if you have symptoms of a urinary tract infection (burning when you urinate, urinating more frequently than usual, and/or feeling an urgent sensation to urinate).
- Check with your healthcare provider or pharmacist before taking any new medicines (prescription, over-the-counter, or herbal). Be sure that your healthcare provider or pharmacist is aware that you have a single kidney.
- Use non-steroidal anti-inflammatory drugs with caution. These include pain or fever medicines (over-the-counter and by prescription) that contain aspirin, ibuprofen, acetaminophen or naproxen. These medications have been known to cause kidney damage (analgesic nephropathy), especially when taken in excessive doses or when two or more of these medications are combined with caffeine or codeine and taken over long periods of time. If you require long-term medications for management of pain, be sure to discuss the alternatives with your healthcare provider, and to choose medications that are not harmful to your kidney.



## Healthy living after treatment for childhood cancer

Single Kidney Health Version 3.0 - 10/08

- Some healthcare providers recommend that people with only one kidney should avoid contact sports or use a kidney guard if participating in contact sports. We urge you to discuss your kidney status with your healthcare provider before making decisions about participation in sports and recreational activities.
- The most common cause of kidney injury is due to accidents, most often involving automobiles, bicycles (especially handlebar injuries), and falls. Because of this, it is important to use seatbelts properly when riding in a vehicle (lap belts should be worn across the hips, not around the waist), and to use common sense when bicycling (avoid racing and stunt riding), in order to prevent kidney injury whenever possible. If you are involved in an accident and a kidney injury is suspected, seek immediate medical evaluation.

## Are there any other risk factors for kidney problems?

Certain treatments for childhood cancer can sometimes cause kidney problems. These include radiation to the kidney, chemotherapy that can affect the kidney (cisplatin, carboplatin, methotrexate and/or ifosfamide), or other medications that can affect the kidney (certain antibiotics or medications used for treatment of graft-versus-host disease). In addition, other risk factors that may increase the chance of kidney problems include medical conditions, such as high blood pressure or diabetes, urinary tract problems such as frequent urinary infections or back-flow of urine into the kidney (reflux), or bladder removal (cystectomy). If you have any of these risk factors, please read the related Health Link, "Kidney Health."

Written by Wendy Landier, RN, MSN, CPNP, CPON®, Survivorship Clinic, City of Hope National Medical Center, Duarte, California.

Reviewed by Smita Bhatia MD, MPH, Daniel Green MD, Rebecca L. Pentz PhD, Melissa M. Hudson MD, Kevin Oeffinger MD, Michael L. Ritchey MD, and Josee Pacifico RN, BSc (N).



Healthy living after treatment for childhood cancer

Single Kidney Health Version 3.0 - 10/08

## Additional health information for childhood cancer survivors is available at <a href="https://www.survivorshipguidelines.org">www.survivorshipguidelines.org</a>

**Note:** Throughout this *Health Links* series, the term "childhood cancer" is used to designate pediatric cancers that may occur during childhood, adolescence, or young adulthood. *Health Links* are designed to provide health information for survivors of pediatric cancer, regardless of whether the cancer occurred during childhood, adolescence, or young adulthood.

#### **Disclaimer and Notice of Proprietary Rights**

Introduction to Late Effects Guidelines and Health Links: The "Long-Term Follow-Up Guidelines for Survivors of Childhood, Adolescent, and Young Adult Cancers" and accompanying "Health Links" were developed by the Children's Oncology Group as a collaborative effort of the Late Effects Committee and Nussing Discipline and are maintained and updated by the Children's Oncology Group's Long-Term Follow-Up Guidelines Core Committee and its associated Task Forces. For Informational Purposes Only: The information and contents of each document or series of documents made available from by the Children's Oncology Group relating to late effects of cancer treatment and care or containing the title "Long-Term Follow-Up Guidelines for Survivors of Childhood, Adolescent, and Young Adult Cancers" or the title "Health Link", whether available in print or electronic format (including any digital format, e-mail transmission, or download from the website), shall be known hereinafter as "Informational Content". All Informational Content is for informational purposes only. The Informational Content is not intended to substitute for medical advice, medical care, diagnosis or treatment obtained from a physician or health care provider.

To cancer patients (if children, their parents or legal guardians): Please seek the advice of a physician or other qualified health provider with any questions you may have regarding a medical condition and do not rely on the Informational Content. The Children's Oncology Group is a research organization and does not provide individualized medical care or treatment.

To physicians and other healthcare providers: The Informational Content is not intended to replace your independent clinical judgment, medical advice, or to exclude other legitimate criteria for screening, health counseling, or intervention for specific complications of childhood cancer treatment. Neither is the Informational Content intended to exclude other reasonable alternative follow-up procedures. The Informational Content is provided as a courtesy, but not intended as a sole source of guidance in the evaluation of childhood cancer survivors. The Children's Oncology Group recognizes that specific patient care decisions are the prerogative of the patient, family, and healthcare provider.

No endorsement of any specific tests, products, or procedures is made by Informational Content, the Children's Oncology Group, or affiliated party or member of the Children's Oncology Group.

No Claim to Accuracy or Completeness: While the Children's Oncology Group has made every attempt to assure that the Informational Content is accurate and complete as of the date of publication, no warranty or representation, express or implied, is made as to the accuracy, reliability, completeness, relevance, or timeliness of such Informational Content. No Liability on Part of Children's Oncology Group and Related Parties/ Agreement to Indemnify and Hold Harmless the Children's Oncology Group and Related Parties:

No liability is assumed by the Children's Oncology Group or any affiliated party or member thereof for damage resulting from the use, review, or access of the Informational Content. You agree to the following terms of indemnification: (i) "Indemnified Parties" include authors and contributors to the Informational Content, all officers, directors, representatives, employees, agents, and members of the Children's Oncology Group and affiliated organizations; (ii) by using, reviewing, or accessing the Informational Content, you agree, at your own expense, to indemnify, defend and hold harmless Indemnified Parties from any and all losses, liabilities, or damages (including attorneys' fees and costs) resulting from any and all claims, causes of action, suits, proceedings, or demands related to or arising out of use, review or access of the Informational Content.



Skin Health Version 3.0 - 10/08

## Skin Health after Childhood Cancer

Very few people realize that the skin is the largest organ in the body. The skin is the body's first line of defense against outside invaders. It also keeps the body temperature normal and stores water, fat and vitamin D. Such an important organ requires care and monitoring. Treatment for childhood cancer sometimes causes damage to the skin.

### Who is at risk?

- Survivors who received radiation to any part of the body, including total body irradiation (TBI).
- Survivors with chronic graft-versus-host disease (GVHD) following bone marrow or stem cell transplant.

## What problems can occur?

The following are possible long-term skin effects that may be seen after cancer therapy.

### **Telangiectasias**

These small blood vessels on the surface of the skin are commonly referred to as "spider veins," and in the cancer survivor they can occur in the field of radiation. Telangiectasias are caused by changes to the lining of blood vessels resulting from radiation. These do not typically cause any health problems and require no specific care.

#### **Fibrosis**

Fibrosis is caused by scarring of the lining of blood vessels, resulting in a "woody" skin texture. The skin may not be as flexible in the fibrotic area and may be more easily injured. Care of fibrotic skin should include routine moisturizing and avoidance of trauma. Because the blood supply is not as good in fibrotic skin, healing may be slow after cuts and scrapes, so avoiding these when at all possible is important.

#### Scleroderma

People who have chronic GVHD following bone marrow or stem cell transplant sometimes develop scleroderma. In this condition, the donor white blood cells do not recognize the patient's skin cells as their own, and begin to attack them. This causes the skin to become stiff and inflexible. This may happen anywhere on the body, but if it happens to the skin around joints, it can make the joints less mobile. The therapy for scleroderma is treatment of the underlying GVHD. It is also important to avoid injury to this skin, since healing time will be prolonged.



Healthy living after treatment for childhood cancer

Skin Health Version 3.0 - 10/08

## Vitiligo

Vitiligo is loss of pigment on patches of the skin. This can occur after bone marrow or stem cell transplant from a person other than yourself (allogeneic transplant) and may be due to GVHD or other autoimmune reactions seen after transplant. In this situation, the white blood cells do not recognize certain normal skin cells (melanocytes) and so they attack and destroy them. Melanoctyes are the cells in the body that control skin color. Without melanocytes, the skin has a milky white appearance. Vitiligo usually occurs only in patches. The therapy for vitiligo is treatment of the underlying GVHD or autoimmune process. Even if this therapy is successful, the color may not return to the skin because the damage to the melanocytes may be permanent. While all skin should be protected from sun, skin that has lost its pigment is very vulnerable, and sunscreen should always be applied to these areas before going outdoors.

## **Hyperpigmentation**

Hyperpigmentation is a darkening of the skin that may occur after radiation or some types of chemotherapy. The chemotherapy agents most commonly associated with hyperpigmenation include bleomycin, busulfan, cyclophosphamide, dactinomycin, 5-flourouracil, hydroxyurea and methotrexate. The dark discoloration can occur on the skin or nails. There is no specific treatment for hyperpigmentation associated with cancer therapy, but it usually continues to fade over time without any treatment.

### **Skin Cancers**

People who have received radiation are at risk for developing skin cancers, usually in the radiation field. Other risk factors include light skin color, chronic sun exposure, severe sunburn, atypical moles or a large number of moles on the body, and a family history of skin cancer. The good news about skin cancer is that if it is diagnosed early, it is usually very treatable. There are three major forms of skin cancer.

**Basal Cell Carcinoma** (BCC) is the most frequent form of skin cancer. BCC usually appears as a rough, raised, area of skin. As the BCC progresses, it may become an ulcer or sore that does not heal. BCC can occur anywhere on the skin, but is seen most frequently in areas of sun and/or radiation exposure. Protecting your skin from the sun is the most important thing you can do to avoid developing BCC. Treatment for BCC is surgical removal of the affected skin. BCC can spread to surrounding tissues but does not usually spread throughout the body and is not usually life threatening.

**Squamous cell carcinoma** (SCC) is another form of skin cancer that can develop from exposure to sun or radiation. Its appearance is similar to BCC, usually an



## Healthy living after treatment for childhood cancer

Skin Health Version 3.0 - 10/08

ulcerated sore that does not heal. SCC can be more aggressive than BCC and can spread more readily to surrounding tissues and even to other parts of the body. With early surgical treatment SCC is usually curable, so it is important to report any suspicious sores to your healthcare provider right away.

**Melanoma** is a much more serious form of skin cancer. Unlike BCC, left untreated it can spread to other organs and can be lethal. Melanoma often arises from moles. The key to successful treatment of melanoma is early diagnosis. Moles should be monitored for the changes. Monitoring of moles can be remembered using the "ABCD" warning signs:

- A is for Asymmetry (one half of the mole looks different than the other half)
- **B** is for Border (moles that have an irregular, scalloped or poorly defined border)
- C is for Color (variations in color from one area of the mole to another, such as different shades of tan and brown or black, or colors such as white, red or blue within a mole)
- **D** is for Diameter (moles larger than 6 millimeters about the diameter of a pencil eraser should be evaluated).

If you notice any of the "ABCD" changes, have your healthcare provider check the mole. Moles that have any of these changes usually need to be removed.

## What monitoring is needed?

If you have any of the following risk factors, you should check your skin monthly for changes, and have a thorough skin examination by a healthcare provider at least once a year:

- You received radiation to any area, including total body irradiation (TBI)
- You have ever had skin cancer or melanoma, or you have a family history of skin cancer or melanoma
- You have "dysplastic" (atypical) moles
- You had a severe sunburn at a young age

## What can I do to keep my skin healthy?

The most important thing to remember in caring for your skin is to protect it from the sun. Here are some things you can do:

 Wear protective clothing or sunscreen at all times when your skin is exposed to the sun, even on cloudy or hazy days. The American Cancer Society recommends a sunscreen with an SPF (sun protection factor) of 15 or higher.



## Healthy living after treatment for childhood cancer

Skin Health Version 3.0 - 10/08

- Sand, snow, concrete, water and high altitudes all increase the risk of sun damage take extra caution to protect your skin in these environments.
- Do not attempt to tan your skin avoid tanning booths.
- Avoid outdoor activities from 10am to 2pm when the sun's rays are most intense (11am to 3pm during daylight savings time). Plan outdoor activities in the early morning or late afternoon hours.
- Reapply sunscreen frequently or use a water resistant sunscreen when swimming
  or perspiring heavily. This will not only help to protect you from developing skin
  problems, but will also help you to maintain a youthful appearance.

If you have any questions or concerns about your skin, contact your healthcare provider. Take good care of your skin and it will take care of you!

Written by Kathy Ruble, RN, CPNP, AOCN®, Long Term Follow-up Program, Johns Hopkins University, Baltimore, MD.

Reviewed by Julie Blatt MD, Louis S. Constine MD, Rebecca D. Pentz PhD, Wendy Landier CPNP, and Debra Friedman MD.



Healthy living after treatment for childhood cancer

Skin Health Version 3.0 - 10/08

### Additional health information for childhood cancer survivors is available at <a href="https://www.survivorshipguidelines.org">www.survivorshipguidelines.org</a>

**Note:** Throughout this *Health Links* series, the term "childhood cancer" is used to designate pediatric cancers that may occur during childhood, adolescence, or young adulthood. *Health Links* are designed to provide health information for survivors of pediatric cancer, regardless of whether the cancer occurred during childhood, adolescence, or young adulthood.

#### Disclaimer and Notice of Proprietary Rights

Introduction to Late Effects Guidelines and Health Links: The "Long-Term Follow-Up Guidelines for Survivors of Childhood, Adolescent, and Young Adult Cancers" and accompanying "Health Links" were developed by the Children's Oncology Group as a collaborative effort of the Late Effects Committee and Nursing Discipline and are maintained and updated by the Children's Oncology Group's Long-Term Follow-Up Guidelines Core Committee and its associated Task Forces.

For Informational Purposes Only: The information and contents of each document or series of documents made available from by the Children's Oncology Group relating to late effects of cancer treatment and care or containing the title "Long-Term Follow-Up Guidelines for Survivors of Childhood, Adolescent, and Young Adult Cancers" or the title "Health Link", whether available in print or electronic format (including any digital format, e-mail transmission, or download from the website), shall be known hereinafter as "Informational Content". All Informational Content is for informational purposes only. The Informational Content is not intended to substitute for medical advice, medical care, diagnosis or treatment obtained from a physician or health care provider.

To cancer patients (if children, their parents or legal guardians): Please seek the advice of a physician or other qualified health provider with any questions you may have regarding a medical condition and do not rely on the Informational Content. The Children's Oncology Group is a research organization and does not provide individualized medical care or treatment.

To physicians and other healthcare providers: The Informational Content is not intended to replace your independent clinical judgment, medical advice, or to exclude other legitimate criteria for screening, health counseling, or intervention for specific complications of childhood cancer treatment. Neither is the Informational Content intended to exclude other reasonable alternative follow-up procedures. The Informational Content is provided as a courtesy, but not intended as a sole source of guidance in the evaluation of childhood cancer survivors. The Children's Oncology Group recognizes that specific patient care decisions are the prerogative of the patient, family, and healthcare provider.

No endorsement of any specific tests, products, or procedures is made by Informational Content, the Children's Oncology Group, or affiliated party or member of the Children's Oncology Group.

No Claim to Accuracy or Completeness: While the Children's Oncology Group has made every attempt to assure that the Informational Content is accurate and complete as of the date of publication, no warranty or representation, express or implied, is made as to the accuracy, reliability, completeness, relevance, or timeliness of such Informational Content.

No Liability on Part of Children's Oncology Group and Related Parties/ Agreement to Indemnify and Hold Harmless the Children's Oncology Group and Related Parties:

No liability is assumed by the Children's Oncology Group or any affiliated party or member thereof for damage resulting from the use, review, or access of the Informational Content.

You agree to the following terms of indemnification: (i) "Indemnified Parties" include authors and contributors to the Informational Content, all officers, directors, representatives, employees, agents, and members of the Children's Oncology Group and affiliated organizations; (ii) by using, reviewing, or accessing the Informational Content, you agree, at your own expense, to indemnify, defend and hold harmless Indemnified Parties from any and all losses, liabilities, or damages (including attorneys' fees and costs) resulting from any and all claims, causes of action, suits, proceedings, or demands related to or arising out of use, review or access of the Informational Content.

**Proprietary Rights:** The Informational Content is subject to protection under the copyright law and other intellectual property law in the United States and worldwide. The Children's Oncology Group retains excursive copyright and other right, title, and interest to the Informational Content and claims all intellectual property rights available under law. You hereby agree to help the Children's Oncology Group secure all copyright and intellectual property rights for the benefit of the Children's Oncology Group by taking additional action at a later time, action which could include signing consents and legal documents and limiting dissemination or reproduction of Informational Content.



Splenic Precautions Version 3.0 - 10/08

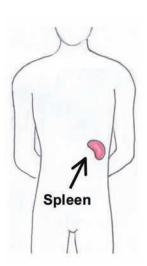
# Precautions for People Without a Functioning Spleen

#### What is the spleen?

The spleen is an organ located in the upper left side of the abdomen, tucked under the rib cage, behind the stomach. It is normally about the size of a person's fist. The spleen produces antibodies and filters bacteria from the blood. This helps the body to fight infections.

#### What are the risk factors for a non-functioning spleen?

- Surgical removal of the spleen (splenectomy)
- High dose of radiation (at least 40 Gy/4000 cGy) to the spleen
- Curretly active chronic graft-versus-host disease (cGVHD) (occurring following bone marrow or stem cell transplant).



#### What problems can occur in people with a non-functioning spleen?

People without a spleen or those who have a spleen that is non-functioning are at increased risk for developing serious infections. These infections can be fatal if not treated immediately. The types of infections most likely to occur in people without a functioning spleen are those caused by encapsulated bacteria (germs with an outer coating that protect them from the body's immune system). Some common types of encapsulated bacteria include *Streptococcus pneumoniae*, *Haemophilus influenzae*, and *Neisseria meningitidis*.

#### What are the signs of infection?

Fever is a sign of infection. Often, fever is caused by a virus (like the flu) and not by dangerous bacteria. However, there is no way to know if bacteria are the cause of a fever unless a blood culture is done (by taking a blood sample and testing it for the presence of bacteria). Unfortunately, it takes anywhere from a few hours to a few days for the blood culture results to become available. **Therefore, whenever you have a fever you must be treated with antibiotics as if you had a serious infection**, at least until the blood culture results are known.

Other symptoms of infection include unusual tiredness, muscle aches, chills, headache, vomiting, diarrhea, and abdominal pain. These symptoms can be warning signs of



Healthy living after treatment for childhood cancer

Splenic Precautions Version 3.0 - 10/08

infection even if you do not have a fever. Check with your healthcare provider if you develop these symptoms. Take your temperature regularly any time that you develop symptoms of illness. If you are having symptoms that you are not sure are related to an infection, contact your healthcare provider for further recommendations.

#### What should I do if I get a fever?

If your temperature is 101°F (38.3°C) or higher you should:

- Seek <u>immediate</u> medical attention (even if you are taking antibiotics).
- Tell your healthcare provider that you do not have a functioning spleen.
- Report any symptoms that you are experiencing (such as those listed above).
- Have a blood sample taken for blood count and culture.
- Receive a strong antibiotic (by injection into a vein or muscle), at least until the blood culture results are available.

#### Is there anything I can do to prevent infections?

<u>Vaccines:</u> Vaccines may reduce your chances of a serious infection. We recommend that you receive the Pneumococcal, Meningococcal, and HIB (Haemophilus influenzae type B) vaccines. Check with your healthcare provider to see whether you have had all of these vaccines and whether you need booster doses (additional doses given after the original vaccine). Everyone should have a booster dose of Pneumococcal vaccine, which should be given at least 5 years after the first shot and when the person is at least 10 years old. Many healthcare providers also recommend yearly influenza (flu) vaccine, in order to reduce the risk of bacterial infections that can sometimes occur as a complication of the flu. It's also important to know that even if you have received vaccines, you are still at risk for infection, because vaccination is not 100% protective.

Antibiotics: Some healthcare providers may recommend that you take daily preventive (prophylactic) antibiotic pills, such as penicillin, with the hope of preventing serious bacterial infections. Others may give you a prescription to have on hand and instruct you to start taking antibiotics at the first sign of illness. Still others may recommend a prescription for antibiotics only if you are traveling to an area where it will be difficult to obtain medical care. In any case, whether or not you are taking antibiotics, it is essential that you seek immediate medical attention any time that you develop fever, chills, or other symptoms of serious illness. Delaying a medical visit for even



# Health Link Healthy living after treatment for childhood cancer

Splenic Precautions Version 3.0 - 10/08

a few hours can be very dangerous for you, because if you do have a bacterial infection, it can worsen rapidly.

#### Other precautions:

Because you do not have a functioning spleen, you are also at increased risk for problems with the following infections:

<u>Malaria:</u> If you travel to countries where malaria is common, take special precautions to avoid getting malaria. Ask your healthcare provider for anti-malarial medications before you travel to infested areas. During travel, use insect repellants and other protective measures, such as netting and protective clothing.

<u>Animal/Human Bites:</u> Animal and human bites can result in serious bacterial infections. If you receive a bite that breaks the skin, you should seek immediate medical attention for treatment with antibiotics.

<u>Ticks:</u> People without a functioning spleen are at increased risk for an infection caused by *Babesia*, a germ transmitted by deer ticks. These ticks are most commonly found in the northeastern United States and in some European countries. (Note: this is <u>not</u> the type of germ that causes lyme disease). You should wear protective clothing and use insect repellants when going outdoors in tick-infested areas. If you receive a tick bite while in an area infested with *Babesia*, you should remove the tick and talk to your healthcare provider about what to do.

#### How will my healthcare providers know about my non-functioning spleen?

Be sure to tell all of your doctors, dentists, and other healthcare providers that you do not have a functioning spleen. You should also **wear a medical alert emblem** (bracelet or necklace) so that in case you are unable to communicate in a medical emergency, you will be readily identified as not having a functioning spleen.

We also recommend that you carry a wallet card, such as the one below, with guidelines for healthcare professionals regarding the management of fever in people without a functioning spleen.





Splenic Precautions Version 3.0 - 10/08

#### Wallet Card for Patients Without a Functioning Spleen

<u>MEDICAL ALERT:</u> Asplenic Patient	
Patient Name:	
Physician Name:	
Physician Phone:	
Medical Alert: Asplenic Patient  This patient is asplenic and at risk for potentially fatal, overwhelming	

Physical exam, CBC and blood culture.

 Administration of a long-acting, broad-spectrum parenteral antibiotic (e.g., ceftriaxone) accompanied by close clinical monitoring while awaiting blood culture results.

infections. Immediate medical attention is required for fever of ≥101°F (38.3°C) or other signs of serious illness. Suggested management

3) Hospitalization and broadening of antimicrobial coverage (e.g., addition of vancomycin) may be necessary under certain circumstances, such as the presence of marked leukocytosis, neutropenia, or significant change from baseline CBC; toxic clinical appearance; fever ≥104°F; meningitis, pneumonia, or other serious focus of infection; signs of septic shock; or previous history of serious infection.

Written by Teresa Sweeney, RN, MSN, CPNP, After Completion of Therapy (ACT) Clinic, St. Jude Children's Research Hospital, Memphis, TN.

Reviewed by Smita Bhatia, MD, MPH, Julie Blatt, MD, Melissa M. Hudson, MD, Kevin Oeffinger, MD, Lise Yasui, Wendy Landier, CPNP, Lisa Bashore, MS, RN, CPNP, CPON® and the COG Late Effects Committee.

Illustrated by Devika Bhatia.



Healthy living after treatment for childhood cancer

Splenic Precautions Version 3.0 - 10/08

### Additional health information for childhood cancer survivors is available at <a href="https://www.survivorshipquidelines.org">www.survivorshipquidelines.org</a>

**Note:** Throughout this *Health Links* series, the term "childhood cancer" is used to designate pediatric cancers that may occur during childhood, adolescence, or young adulthood. *Health Links* are designed to provide health information for survivors of pediatric cancer, regardless of whether the cancer occurred during childhood, adolescence, or young adulthood.

#### **Disclaimer and Notice of Proprietary Rights**

Introduction to Late Effects Guidelines and Health Links: The "Long-Term Follow-Up Guidelines for Survivors of Childhood, Adolescent, and Young Adult Cancers" and accompanying "Health Links" were developed by the Children's Oncology Group as a collaborative effort of the Late Effects Committee and Nursing Discipline and are maintained and updated by the Children's Oncology Group's Long-Term Follow-Up Guidelines Core Committee and its associated Task Forces.

For Informational Purposes Only: The information and contents of each document or series of documents made available from by the Children's Oncology Group relating to late effects of cancer treatment and care or containing the title "Long-Term Follow-Up Guidelines for Survivors of Childhood, Adolescent, and Young Adult Cancers" or the title "Health Link", whether available in print or electronic format (including any digital format, e-mail transmission, or download from the website), shall be known hereinafter as "Informational Content". All Informational Content is for informational purposes only. The Informational Content is not intended to substitute for medical advice, medical care, diagnosis or treatment obtained from a physician or health care provider.

To cancer patients (if children, their parents or legal guardians): Please seek the advice of a physician or other qualified health provider with any questions you may have regarding a medical condition and do not rely on the Informational Content. The Children's Oncology Group is a research organization and does not provide individualized medical care or treatment.

To physicians and other healthcare providers: The Informational Content is not intended to replace your independent clinical judgment, medical advice, or to exclude other legitimate criteria for screening, health counseling, or intervention for specific complications of childhood cancer treatment. Neither is the Informational Content intended to exclude other reasonable alternative follow-up procedures. The Informational Content is provided as a courtesy, but not intended as a sole source of guidance in the evaluation of childhood cancer survivors. The Children's Oncology Group recognizes that specific patient care decisions are the prerogative of the patient, family, and healthcare provider.

No endorsement of any specific tests, products, or procedures is made by Informational Content, the Children's Oncology Group, or affiliated party or member of the Children's Oncology Group.

No Claim to Accuracy or Completeness: While the Children's Oncology Group has made every attempt to assure that the Informational Content is accurate and complete as of the date of publication, no warranty or representation, express or implied, is made as to the accuracy, reliability, completeness, relevance, or timeliness of such Informational Content.

No Liability on Part of Children's Oncology Group and Related Parties/ Agreement to Indenmify and Hold Harmless the Children's Oncology Group and Related Parties:

No liability is assumed by the Children's Oncology Group or any affiliated party or member thereof for damage resulting from the use, review, or access of the Informational Content.

You agree to the following terms of indemnification: (i) "Indemnified Parties" include authors and contributors to the Informational Content, all officers, directors, representatives, employees, agents, and members of the Children's Oncology Group and affiliated organizations; (ii) by using, reviewing, or accessing the Informational Content, you agree, at your own expense, to indemnify, defend and hold harmless Indemnified Parties from any and all losses, liabilities, or damages (including attorneys' fees and costs) resulting from any and all claims, causes of action, suits, proceedings, or demands related to or arising out of use, review or access of the Informational Content.

**Proprietary Rights:** The Informational Content is subject to protection under the copyright law and other intellectual property law in the United States and worldwide. The Children's Oncology Group retains excursive copyright and other right, title, and interest to the Informational Content and claims all intellectual property rights available under law. You hereby agree to help the Children's Oncology Group secure all copyright and intellectual property rights for the benefit of the Children's Oncology Group by taking additional action at a later time, action which could include signing consents and legal documents and limiting dissemination or reproduction of Informational Content.



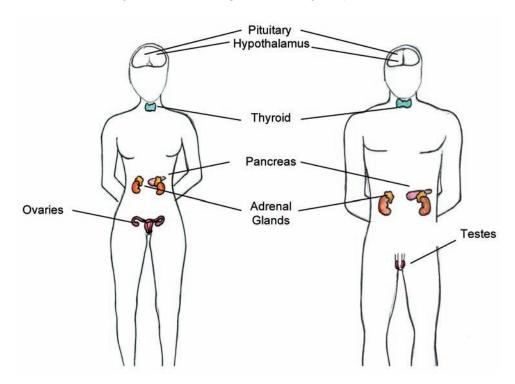
Thyroid Problems Version 3.0 - 10/08

#### Thyroid Problems after Childhood Cancer

Some people who were treated for cancer during childhood may develop endocrine (hormone) problems as a result of changes in the function of a complex system of glands known as the endocrine system.

#### What is the endocrine system?

The endocrine system is a group of glands that regulate many body functions including growth, puberty, energy level, urine production, and stress response. Glands of the endocrine system include the pituitary, hypothalamus, thyroid, adrenals, pancreas, ovaries (in females), and testes (in males). The hypothalamus and pituitary are sometimes called the "master glands" because they control many of the other glands in the endocrine system. Unfortunately, some treatments given for childhood cancer can damage the endocrine system, resulting in a variety of problems.



#### What are hormones?

Hormones are chemical messengers that carry information from the endocrine glands through the bloodstream to the body's cells. The endocrine system makes many hormones (such as growth hormone, sex hormones, adrenal and thyroid hormones) that work together to maintain specific bodily functions.

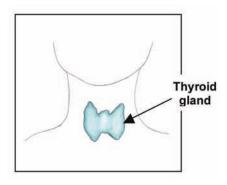


Healthy living after treatment for childhood cancer

Thyroid Problems Version 3.0 - 10/08

#### What is the thyroid gland?

The thyroid gland is located in the lower part of the neck in front of the windpipe. The gland makes two hormones, thyroxine (T4) and triiodothyronine (T3), that play an important role in growth and mental development, and help to regulate the body's metabolism. The thyroid gland is controlled by the pituitary, a gland in the brain that makes thyroid stimulating hormone (TSH). TSH is released from the pituitary in response to the levels of T4 and T3 in the blood. If the levels are low, the pituitary makes more TSH to signal the thyroid to increase the production of thyroid



hormones. If T4 and T3 are high, the pituitary makes less TSH to signal the thyroid gland to slow down production.

#### The possible late effects

Damage to the thyroid gland after childhood cancer is usually the result of radiation to the head, brain or neck. This damage is usually very easy to treat, although it may not show up for years after treatment. Regular check-ups may help find thyroid problems early so that the proper treatment can be started. Several different types of thyroid problems may develop including an underactive thyroid (hypothyroidism), overactive thyroid (hyperthyroidism), and growths on the thyroid that may be benign (nodules) or malignant (cancer). Surgical removal of the thyroid gland (thyroidectomy), radioiodine treatments (I-131 thyroid ablation), and high doses of MIBG (sometimes used in the treatment of neuroblastoma) may also result in low or absent levels of thyroid hormone, depending on the amount of thyroid tissue removed or destroyed.

**Hypothyroidism** occurs when the thyroid gland is not active enough. This is the most common thyroid problem seen in childhood cancer survivors. When the thyroid gland is underactive, thyroid hormone levels are low and the body's metabolism slows down. There are three different types of hypothyroidism seen in childhood cancer survivors:

- **Primary hypothyroidism** is caused by direct damage to (or surgical removal of) the thyroid gland. Blood tests in people with primary hypothyroidism show a high TSH because the pituitary gland is responding to the lower than normal levels of T3 and T4 produced by the damaged thyroid gland.
- Central hypothyroidism is caused by damage to the hypothalamus or pituitary gland in the brain. Blood tests in people with central hypothyroidism show low TSH, T3 and T4 levels because the pituitary gland does not produce enough



Thyroid Problems Version 3.0 - 10/08

Healthy living after treatment for childhood cancer

TSH to signal the thyroid gland to keep the proper levels of T3 and T4 in the blood.

■ Compensated hypothyroidism occurs when the pituitary gland has to overwork the thyroid gland to keep the level of thyroid hormones normal in the blood. This may be a temporary problem after radiation, or it may be a sign that the thyroid gland is beginning to fail. Blood tests in people with compensated hypothyroidism show higher than normal TSH levels and normal T3 and T4 levels. Some survivors with compensated hypothyroidism may be treated with thyroid hormone in order to decrease the workload on the thyroid gland.

#### **Signs and symptoms of hypothyroidism** may include:

- Feeling tired and listless
- Hoarse voice
- Problems concentrating
- Feeling sad/depressed
- Mood changes
- Constipation
- Weakness
- Feeling cold all of the time
- Puffiness around the eyes
- Slowing of normal growth
- Delayed onset of puberty
- Puffiness of the face and hands
- Weight gain
- Dry skin
- Brittle hair
- Muscle and joint aches
- Slowing of the heart rate
- Low blood pressure
- High cholesterol level
- Poor exercise tolerance

**Hyperthyroidism** occurs when the thyroid gland is too active. In this condition thyroid hormone levels are high and the body's metabolism speeds up.



Healthy living after treatment for childhood cancer

Thyroid Problems Version 3.0 - 10/08

#### Signs and symptoms of hyperthyroidism may include:

- Jitteriness
- Anxiety
- Problems concentrating
- Feeling tired
- Muscle weakness
- Tremors
- Fast or irregular heartbeat
- Increased sweating
- Feeling hot all of the time
- Diarrhea
- Weight loss
- Irregular menstrual periods
- Bulging or protruding eyes
- Neck tenderness and swelling
- Poor exercise tolerance

**Thyroid nodules and thyroid cancer** are growths that may occur many years after radiation to the thyroid gland. Both usually begin as slow-growing, painless lumps in the neck. Most thyroid growths do not usually cause any symptoms.

#### Who is at risk for thyroid problems?

People who received radiation that may have affected the thyroid gland directly are at risk for primary hypothyroidism, compensated hypothyroidism, thyroid nodules, and/or thyroid cancer. People who received radiation to the thyroid gland in high doses (at least 40 Gy or 4000 cGy/rads) are also at risk for hyperthyroidism. The following radiation fields have the potential to affect the thyroid gland directly:

- Head/brain (cranial)
- Nose, mouth, and/or throat (nasopharyngeal, oropharyngeal)
- Neck (cervical, supraclavicular, mantle, or mini-mantle)
- Upper chest (whole lung, mediastinum)
- Spine (cervical/neck portion)
- Total body irradiation (TBI)

In addition, people who received radioiodine therapy (I-131), high doses of MIBG, or had their thyroid gland surgically removed (thyroidectomy) are also at risk for primary hypothyroidism.



# Health Link Healthy living after treatment for childhood cancer

Thyroid Problems Version 3.0 - 10/08

People who received radiation that may have affected the pituitary gland in the brain are at risk for central hypothyroidism. Radiation in high doses (at least 40 Gy or 4000 cGy/rads) to the following fields have the potential to affect the pituitary gland:

- Head/brain (cranial)
- Eye/orbit
- Ear/infratemporal region (midfacial area behind the cheekbones)
- Nose, mouth, and/or throat (nasopharyngeal, oropharyngeal)

Other factors that have been shown to increase the risk of thyroid problems after childhood cancer include being:

- Female
- Treated with higher radiation doses
- Treated at a young age

Thyroid problems may occur soon after radiation, but generally do not occur until several years later. If treated promptly, thyroid problems are easily managed.

#### What follow up is needed for those at risk?

Since thyroid problems may occur many years after cancer treatment, a yearly check-up is recommended for survivors who are at risk of developing thyroid problems. This check-up should include evaluation of growth in children and teens, examination of the thyroid gland, and a blood test to measure the levels of TSH and T4. During periods of rapid growth, healthcare providers may recommend more frequent monitoring of thyroid levels.

Female survivors at risk for thyroid problems who are planning to become pregnant should have their thyroid levels checked before attempting pregnancy. It is important to do this before becoming pregnant, because mothers with thyroid disease have a higher chance of having babies with developmental problems. It is also important to monitor thyroid levels periodically during pregnancy.

#### How are thyroid problems treated?

If problems with thyroid levels are identified, you may be referred to an endocrinologist (hormone specialist) for continuing treatment. If a lump is detected on the thyroid, you may be referred to a surgeon or other specialist for evaluation and management.



#### Healthy living after treatment for childhood cancer

Thyroid Problems Version 3.0 - 10/08

All types of **hypothyroidism** are treated with daily thyroid pills. Treatment is usually for life. In some cases of compensated hypothyroidism, treatment may be stopped if the thyroid gland begins to work normally.

**Hyperthyroidism** may be treated in several ways. Sometimes medication is given on a temporary basis to prevent thyroid hormone production. Thyroid ablation (destroying the hormone-producing cells in the gland by drinking a radioactive liquid iodine called I-131) may be done. Surgery to remove the thyroid gland is another treatment. Your healthcare provider will determine which treatment option is the best choice for you. Treatment for hyperthyroidism may result in hypothyroidism, which is then treated with a daily thyroid pill.

**Thyroid nodules**. Thyroid growths need additional testing. This is generally done with an ultrasound (picture made using sound waves) and biopsy (sampling the thyroid tissue to check for cancer cells). Surgery may be done to remove enlarging nodules because of the concern about thyroid cancer.

**Thyroid cancer**. Treatment for thyroid cancer involves surgery to remove the cancer and as much additional normal thyroid tissue as the surgeon feels is necessary. After surgery, additional treatment with radioactive iodine (I-131) may be needed to destroy any remaining thyroid tissue. After treatment for thyroid cancer, most individuals will need to take daily thyroid pills.

Written by Melissa M. Hudson, MD After Completion of Therapy (ACT) Clinic, St. Jude Children's Research Hospital, Memphis, TN and Wendy Landier, RN, MSN, CPNP, CPON®, Survivorship Clinic, City of Hope National Medical Center, Duarte, CA

Reviewed by Charles Sklar MD, Debra L. Friedman MD, Julie Blatt MD, Joan Darling PhD and Susan Shaw, RN, MS, PNP.

Illustrated by Devika Bhatia.



Healthy living after treatment for childhood cancer

Thyroid Problems Version 3.0 - 10/08

### Additional health information for childhood cancer survivors is available at <a href="https://www.survivorshipguidelines.org">www.survivorshipguidelines.org</a>

**Note:** Throughout this *Health Links* series, the term "childhood cancer" is used to designate pediatric cancers that may occur during childhood, adolescence, or young adulthood. *Health Links* are designed to provide health information for survivors of pediatric cancer, regardless of whether the cancer occurred during childhood, adolescence, or young adulthood.

#### **Disclaimer and Notice of Proprietary Rights**

Introduction to Late Effects Guidelines and Health Links: The "Long-Term Follow-Up Guidelines for Survivors of Childhood, Adolescent, and Young Adult Cancers" and accompanying "Health Links" were developed by the Children's Oncology Group as a collaborative effort of the Late Effects Committee and Nursing Discipline and are maintained and updated by the Children's Oncology Group's Long-Term Follow-Up Guidelines Core Committee and its associated Task Forces. For Informational Purposes Only: The information and contents of each document or series of documents made available from by the Children's Oncology Group relating to late effects of cancer treatment and care or containing the title "Long-Term Follow-Up Guidelines for Survivors of Childhood, Adolescent, and Young Adult Cancers" or the title "Health Link", whether available in print or electronic format (including any digital format, e-mail transmission, or download from the website), shall be known hereinafter as "Informational Content". All Informational Content is for informational purposes only. The Informational Content is not intended to substitute for medical advice, medical care, diagnosis or treatment obtained from a physician or health care provider.

To cancer patients (if children, their parents or legal guardians): Please seek the advice of a physician or other qualified health provider with any questions you may have regarding a medical condition and do not rely on the Informational Content. The Children's Oncology Group is a research organization and does not provide individualized medical care or treatment.

To physicians and other healthcare providers: The Informational Content is not intended to replace your independent clinical judgment, medical advice, or to exclude other legitimate criteria for screening, health counseling, or intervention for specific complications of childhood cancer treatment. Neither is the Informational Content intended to exclude other reasonable alternative follow-up procedures. The Informational Content is provided as a courtesy, but not intended as a sole source of guidance in the evaluation of childhood cancer survivors. The Children's Oncology Group recognizes that specific patient care decisions are the prerogative of the patient, family, and healthcare provider.

No endorsement of any specific tests, products, or procedures is made by Informational Content, the Children's Oncology Group, or affiliated party or member of the Children's Oncology Group.

No Claim to Accuracy or Completeness: While the Children's Oncology Group has made every attempt to assure that the Informational Content is accurate and complete as of the date of publication, no warranty or representation, express or implied, is made as to the accuracy, reliability, completeness, relevance, or timeliness of such Informational Content. No Liability on Part of Children's Oncology Group and Related Parties/ Agreement to Indemnify and Hold Harmless the Children's Oncology Group and Related Parties:

No liability is assumed by the Children's Oncology Group or any affiliated party or member thereof for damage resulting from the use, review, or access of the Informational Content. You agree to the following terms of indemnification: (i) "Indemnified Parties" include authors and contributors to the Informational Content, all officers, directors, representatives, employees, agents, and members of the Children's Oncology Group and affiliated organizations; (ii) by using, reviewing, or accessing the Informational Content, you agree, at your own expense, to indemnify, defend and hold harmless Indemnified Parties from any and all losses, liabilities, or damages (including attorneys' fees and costs) resulting from any and all claims, causes of action, suits, proceedings, or demands related to or arising out of use, review or access of the Informational Content.

Proprietary Rights: The Informational Content is subject to protection under the copyright law and other intellectual property law in the United States and worldwide. The Children's Oncology Group retains excursive copyright and other right, title, and interest to the Informational Content and claims all intellectual property rights available under law. You hereby agree to help the Children's Oncology Group secure all copyright and intellectual property rights for the benefit of the Children's Oncology Group by taking additional action at a later time, action which could include signing consents and legal documents and limiting dissemination or reproduction of Informational Content.





Children's Oncology Group

### **Long-Term Follow-Up Guidelines**

for Survivors of Childhood, Adolescent, and Young Adult Cancers Version 3.0 – October 2008

# Spanish "Health Links"

Copyright 2008 © Children's Oncology Group All rights reserved worldwide

#### Manteniéndose Saludable a través de su Dieta y Actividades Físicas

La buena nutrición y el ejercicio regular ofrece muchos beneficios a los sobrevivientes del cáncer infantil. Éstos beneficios incluyen:

- Promoviendo Curas de órganos y tejidos que han sido dañados por el cáncer y su tratamiento
- El desarrollo de fuerza y resistencia
- Disminución de riesgo de ciertos tipos de canceres de adultos y otras enfermedades
- Disminución del estrés y desarrollo de un bien estar


#### El Impacto del Cáncer Infantil en la Nutrición y Actividad Física

Los efectos de cáncer de niño en la nutrición y actividad física van a ser diferentes para cada sobreviviente de cáncer. El cáncer afecta la nutrición en varias formas. Unos sobrevivientes pueden encontrar que el aumento de peso es difícil, mientras otros tienen problemas por el aumento de mucho peso. La actividad física es un factor importante en el mantenimiento de un peso saludable. Hay muchos factores que pueden influenciar la habilidad de ser activo físicamente de un sobreviviente; sin embargo, el cáncer infantil y su tratamiento no debe de ser excusa para no tener una dieta saludable o mantenerse activo físicamente. Muchos sobrevivientes, como muchas personas que nunca han tenido cáncer, tienen pobres hábitos de salud. Ahora es un buen tiempo para empezar hacer decisiones saludables sobre su dieta y ejercicio. Estas decisiones pueden tener un efecto positivo en su salud por muchos años.

#### El Desarrollo de un Plan de Nutrición Saludable

Sugerencias para una dieta saludable incluyen:

- Escoja una variedad de comidas de todos los PASOS HACIA UNA MEJOR BALUD grupos de comida.
  - Use "Pasos Hacia una Mejor Salud" una guía interactiva en la página de Internet http://www.mypyramid.gov/sp-index.html para ayuda de cómo desarrollar una dieta balanceada y plan de actividad.
- Coma cinco o más porciones de frutas o vegetales, incluyendo frutas cítricas y vegetales de color





#### Diet and Physical Activity Version 3.0 - 10/08

### **Health Link**

Viviendo Saludable Después del Tratamiento para el Cáncer Infantil

- amarillo intenso o verde oscuro.
- Cuando tome jugo, escoja uno de 100% fruta o jugo de vegetales, y tenga un límite de 4 onzas por día.
- Consuma comidas con mucha fibra, como panes de grano, arroz, pasta, y cereales.
- Tenga un límite de carbohidratos refinados, incluyendo pan dulce, cereales azucarados, sodas o azúcar.
- Reduzca la cantidad de grasa en sus comidas; cosa al horno, ase a la parilla, o hierba sus comidas.
- Limite la cantidad de carne roja que come y substitúyela por pescado, pollo, o fríjol. Cuando coma carne roja seleccione porciones chicas y magras.
- Limite comidas con mucha grasa y fritas, como papitas fritas, papitas, hamburguesas, y pizza.
- Escoja productos lácteos, y leche bajo en grasa.
- Evita comidas con sal, ahumadas, a la parilla, y encurtidas.
- Adultos deben de limitar su consumo de bebidas alcohólicas menos de dos al día para hombres y uno al día para mujeres.

Si necesita perder peso, consulte con sus proveedores de cuidado de salud y un nutricionista para desarrollar un plan de nutrición. El uso de suplementos herbales o dietéticos deben de ser discutidos para determinar si realmente son saludables. Hay varias preguntas que se debe hacer para asegurarse que su plan de nutrición va ser efectivo.

- ¿Tiene una meta realista y alcanzable para su peso?
- ¿Su plan incluye comidas que va disfrutar comer por el resto de su vida, no nada mas unas semanas o meses?
- ¿Su plan incluye una variedad de comidas?
- ¿Las comidas en su plan están disponibles en su supermercado?
- ¿Su plan queda bien con su estilo de vida y su presupuesto?
- ¿Su plan incluye cambios de vida que le ayudaran a mantener su perdida de peso?

#### Desarrollando un Plan Saludable de Ejercicio

Revise con su equipo de cuidado medico antes de empezar un plan de ejercicio o empezar un nuevo deporte o una nueva actividad recreacional. Su proveedor de cuidado de salud le puede informar de las actividades que puede hacer y cuales debe de evitar.

Cuando escoja un plan de ejercicio, hágase estas preguntas:



#### Diet and Physical Activity Version 3.0 - 10/08

# **Health Link**

Viviendo Saludable Después del Tratamiento para el Cáncer Infantil

- ¿Tiene metas razonables basadas en su fuerza y capacidad de resistencia?
- ¿No hay riesgos en hacer la actividad?
- ¿Este plan va de acuerdo con su estilo de vida?
- ¿La actividad requiere equipo especial o de protección y cubre su presupuesto este gasto?
- ¿Necesita hacer cambios en el deporte o actividad basada en una necesidad e special?
- ¿Disfruta este deporte o actividad?

Aquí hay unas sugerencias que le pueden ayudar cuando implemente su plan de ejercicio:

- Empiece despacio. No haga actividades que son muy intensas o que lo pongan en riesgo de distención músculo.
- Empiece su plan de ejercicio con ejercicios de calentamiento y termine con una actividad para enfriarse, como estirar las piernas y movimientos lentos fáciles.
- Use postura correcta cuando haga ejercicio.
- Haga ejercicio hasta que este cansado, no en dolor.
- Identifique los músculos que quiere reforzar y escoja ejercicios que sirven para ese músculo específico.
- Haga ejercicios alternativos para trabajar diferentes músculos y diferentes partes de su cuerpo.
- Para prevenir una herida, use el equipo bien y los zapatos correctos.
- Evita correr y hacer actividades aeróbicas en el suelo de concreto o asfalto.
- Aumente su ejercicio por no más de 10 por ciento por semana.

El Instituto Nacional de Cáncer recomienda hacer ejercicio moderado (caminando, usar la bicicleta, jardinería, pasar la aspiradora) por lo menos 30 minutos al día casi todos los días de la semana. Si no tiene tiempo para una sesión de 30 minutos, lo puede dividir en tres sesiones diferentes de 10 minutos cada uno. La Sociedad Americana de Cáncer recomienda que niños y adolescentes hagan 60 minutos de actividad moderada y vigorosa (correr, ejercicios aeróbicos, trabajo en el jardín) cinco días a la semana. Aquí hay sugerencias para tratar de tener actividad física en su rutina diaria.

- Estacione el carro una buena distancia de su trabajo y camine esta distancia extra cada día.
- Aparte 30 minutos al día para caminar
- Tome las escaleras en ves del elevador
- Si tiene un trabajo que requiere que este sentado, levántese y estire sus



#### Diet and Physical Activity Version 3.0 - 10/08

### **Health Link**

Viviendo Saludable Después del Tratamiento para el Cáncer Infantil

músculos cada hora y camine durante su hora de almuerzo o descanso.

- Use su bicicleta para ir al trabajo o hacer recados
- Si tiene un perro, llevelo/a a caminar todos los días
- Trabaje en su jardín, lave su carro, corte el sacate, pinte los muebles, limpie el garaje y haga todos los quehacer que tiene que hacer-en ves de ver la televisión o jugar con la computadora.
- Vea televisión o lea el periódico mientras que esta en una bicicleta estacionaria o su maquina para correr.
- Planee salidas activas con su familia, en ves de ir al cine.
- Haga ejercicio con un amigo con quien se lleve bien.
- Hágase parte de un equipo deportivo.

#### Actividad Física Para Sobrevivientes Con Necesidades Especiales

Los sobrevivientes que tienen necesidades especiales pueden tomar parte en la mayoría de actividades, pero la ayuda de un terapista ocupacional o físico podria ser necesitada para adaptar la actividad para que se exitoso/a. Un trabajador social le podrá ayudar a encontrar cobertura de aseguransa u otros recursos para equipo especial. Programas especializados para individuales con necesidades especiales, organizaciones y otros recursos están disponibles, con frecuencia, en su centro de cuidado de salud, en su comunidad, y en <a href="https://www.ncpad.org">www.ncpad.org</a>.

Adaptado por Sharon Frierdich, RN, MS, CPNP, Hematología/Onocolgía Pediátricas, Universidad del Hospital de Niños de Wisconsin, Madison, WI, de "Permanecer Físicamente Sano, Juegando Sanamente, Juegando Bien," Hospital de Investigación de los Niños de St. Jude, usado con el permiso.

Repasado por Kevin Oeffinger MD, Missy Layfield, Octavio Zavala, y Marcia Leonard RN, PNP.

Traducido por Yulsi Fernandez, B.S. y Sonia Morales, B.S., Escuela de Medicina de David Geffen en UCLA, a través del generoso apoyo del Programa de Desarrollo de Facultad Médica de Harold Amos, han recibido fondos de la Fundación de Robert Wood Johnson.

Translated by Yulsi Fernandez, B.S. and Sonia Morales, B.S., David Geffen School of Medicine at UCLA, through the generous support of the Harold Amos Medical Faculty Development Program, funded by the Robert Wood Johnson Foundation.



Viviendo Saludable Después del Tratamiento para el Cáncer Infantil

Diet and Physical Activity Version 3.0 - 10/08

### Información adicional para sobrevivientes del cáncer infantil esta disponible en <a href="https://www.survivorshipguidelines.org">www.survivorshipguidelines.org</a>

**Nota:** A través de esta serie de "Health Links," el termino "cáncer infantil" es usado para designar cánceres pediátricos que pueden ocurrir durante la niñez, adolescencia o juventud. Las Health Links son diseñadas para dar información a sobrevivientes del cáncer pediátrico ya sea que el cáncer haya ocurrido durante la niñez, adolescencia o juventud.

#### Advertencia y Notificación de los Derechos de Propiedad

Introduccion a los Efectos a largo plazo y las Health Links: El "Long-Term Follow-Up Guidelines for Survivors of Ĉhildhood, Adolescent, and Young Adult Cancers" y las "Health Links" que lo acompañan fueron creados y desarrollados por el Children's Oncology Group en colaboración con el comité de Late Effects Committee and Nursing Discipline.

Para propositos informativos: La información y el contenido de cada documento o series de documentos que han sido creados por el Children's Oncology Group relacionados con los efectos a largo plazo del tratamiento y cuidado del cáncer o conteniendo el título "Long-Term Follow-Up Guidelines for Survivors of Childhood, Adolescent, and Young Adult Cancers" o con el título de "Health Link", ya sea en formato escrito o electrónico (incluyendo todo formato digital, transmisión por correo electrónico, o descargado de la página de internet), será conocido de ahora en adelante como "Contenido Informativo". Todo Contenido Informativo debe ser usado con el propósito de informar solamente. El Contenido Informativo no debe sustituir el consejo medico, cuidado medico, diagnosis o tratamiento obtenido de un doctor o un proveedor de salud.

A los Pacientes que sufren de Cáncer (si son menores de edad, a sus padres o guardianes legales): Por favor busque el consejo medico o de algún otro proveedor de salud calificado con cualquier pregunta que tenga acerca de alguna condición de salud y no se base solamente en el Contenido Informativo. El Children's Oncology Group es una organización de dedicada a la investigación medica y no provee de ningún tratamiento o cuidado medico al individuo.

A los doctores y otros proveedores de salud: El Contenido Informativo no esta diseñado para sustituir su juicio clínico independiente, consejo medico, o para excluir otro criterio legitimo para la detección, consejería, o intervención para complicaciones especificas o el tratamiento del cáncer infantil. Asimismo el Contenido Informativo no debe excluir otras alternativas razonables a los procedimientos de cuidado de salud. El Contenido Informativo es proveído como una cortesía, pero no debe ser usado como la única guía en la evaluación de un sobreviviente de cáncer infantil. El Children's Oncology Group reconoce que ciertas decisiones concernientes al paciente son la prerrogativa del paciente, su familia, y su proveedor de salud.

Ningún respaldo de exámenes, productos, o procedimientos específicos es hecho en el Contenido Informativo, el Children's Oncology Group, o cualquier otra institución o miembro de el Children's Oncology Group.

Ningún reclamo en cuanto a la competencia: Aunque el Children's Oncology Group ha hecho todo lo posible por asegurar que el Contenido Informativo sea correcto y este completo cuando es publicado, ninguna garantía o representación, expresa o implicada, es ofrecida en cuanto a la certeza o relevancia del dicho Contenido Informativo.

No hay obligaciono o consenso de parte del Children's Oncology Group y sus afiliados a indemnizar Esto protege al Children's Oncology Group y sus afiliados: Ninguna obligación es asumida por el Children's Oncology Group sus afiliados o miembros por daños que sean el resultado del uso, revisión, o acceso al Contenido Informativo. Usted esta sujeto a los siguientes términos de indemnización: (i) "Agentes Indemnizados" incluye a los autores y contribuidores al Contenido Informativo, todos los oficiales, directores, representantes, empleados, agentes y miembros del Children's Oncology Group y sus afiliados; (ii) A usar, revisar o acceder el Contenido Informativo, usted esta de acuerdo, a indemnizar, con sus recursos, defender y proteger de todo daño a los Agentes Indemnizados de toda perdida, obligación, o daños (incluyendo el costo de abogados) resultando de cualquier y todos los reclamos, causas de acción, demandas, procedimientos, o demandas relacionadas a o a causa de la revisión o acceso al Contenido Informativo.

Derechos de Propiedad: El Contenido Informativo esta sujeto a protección bajo las leyes de copyright y otras leyes que protegen la propiedad intelectual en los Estados Unidos y en el mundo entero. El Children's Oncology Group retiene los derechos de copyright exclusivos y otros derechos, títulos, e intereses al Contenido Informativo y reclama todos los derechos de propiedad bajo la ley. De ahora en adelante usted esta de acuerdo en ayudar a el Children's Oncology Group a assegurar todos los derechos de copyright y propiedad intelectual para el beneficio del Children's Oncology Group tomando alguna acción adicional en una fecha futura, acciones que incluyen firmar formas de consentimiento y documentos legales que limitan diseminación o reproducción del Contenido Informativo.



#### Asuntos Emocionales Después Del Cáncer Infantil

#### La Experiencia de Cáncer

#### Diagnosis y Tratamiento

La diagnosis y el tratamiento son etapas difíciles para niños con cáncer y sus familias. Durante la diagnosis, los niños tienen exámenes y procedimientos que son nuevos, dolorosos y dan miedo. Para los padres, la ansiedad al esperar los resultados de estos exámenes es lo peor durante este tiempo. Conocer la diagnosis puede ser un alivio, especialmente cuando hay tratamientos efectivos disponibles. Estos tratamientos, sin embargo, pueden ser desagradables para los niños y puede ser una molestia para la familia tener que ver o dar estos tratamientos. Exámenes y procedimientos son repetidos durante el tratamiento para verificar si el tratamiento le esta ayudando o si debe de ser cambiado. Los niños con cáncer y sus padres están en el hospital frecuentemente y a menudo están lejos de su familia, amigos, hogar, trabajo o escuela por largos plazos de tiempo. Los padres se preguntan si el cáncer de su hijo/a será curado, como reducir el sufrimiento de su hijo/a, y como hacer lo mejor de la vida. Los hermanos y hermanas también se preocupan y a veces se ponen celosos de su hermano/a con cáncer. Los sobrevivientes de cáncer infantil y sus hermanos a menudo se preocupan por sus padres y en su afan de protegerlos, les ocultan sus sentimientos. Como resultado, los niños con cáncer, sus padres, y hermanos/as se pueden sentir enojados, aislados, tristes y con miedo durante este tiempo de tratamiento. Periodos de depresión y ansiedad pueden ocurrir.

#### Después del tratamiento

Para los sobrevivientes y sus familias, el final del tratamiento puede traer sentimientos nuevos al aprender los resultados buenos (y no tan buenos) de un tratamiento exitoso. Durante el tratamiento, las personas se preocupan con sobrevivir día a día. Es después del tratamiento, que las personas empiezan a pensar y reconciliarse con su experiencia. Las personas pueden experimentar varias emociones después del tratamiento que son diferentes para cada persona. Sobrevivientes y sus familias a veces tienen miedo de que su cáncer regrese. Los exámenes regulares para la recurrencia de cáncer o efectos secundarios, y posiblemente nada mas hablar de estos efectos secundarios pueden estresar a la persona. La diagnosis de efectos secundarios relacionados al tratamiento de cáncer o algún problema nuevo con su salud no relacionado al cáncer que tuvo de niño, también puede causar angustia. Los aniversarios de eventos de el cáncer, como la fecha de su diagnosis o final de su tratamiento o cambios de vida como el comienzo de clases, o la normalización de



#### Emotional Issues Version 3.0 - 10/08

# **Health Link**

Viviendo Saludable Después del Tratamiento para el Cáncer Infantil

relaciones con sus amigos y compañeros pueden traer emociones de alivio y felicidad, tristeza sobre la perdida de una niñez regular, y culpabilidad de haber sobrevivido el cáncer cuando otros no lo hicieron. Algunos sobrevivientes pueden sentirse vulnerables a causa de su experiencia con el cáncer y pueden estar preocupados por su salud y actuar con cuidado. Los padres de sobrevivientes de cáncer quieren proteger sus hijos de peligro. Estos sentimientos de protección pueden aumentar tensiones entre padres y adolescentes sobre temas como independencia, especialmente en áreas que pueden afectar la salud. Otros adolescentes que han tenido cáncer creen que porque han sobrevivido el cáncer pueden hacer lo que sea-y esto los hace invencibles. Estos pensamientos pueden causar que el sobreviviente asuma ciertas actividades difíciles con sus estudios, trabajo o pasatiempos. Estos mismos pensamientos pueden causar que los sobrevivientes tomen parte en comportamientos perjudiciales o con mucho riesgo.

#### Algunas reacciones a los estreses de la supervivencia

La mayoría del tiempo, los sobrevivientes de cáncer infantil y sus familiares responden bien a los estreses de la supervivencia. Hay veces que los problemas físicos u otros estreses relacionados con el cáncer infantil y situaciones comunes de todos los días pueden causar emociones intensas que necesitan atención médica. Algunos sobrevivientes y sus familiares pueden experimentar periodos de ansiedad que pueden o no causados por los recuerdos de los aspectos negativos del tratamiento. Ellos pueden desarrollar tres tipos de síntomas comúnmente visto en personas con el desorden de estrés postraumático (PTSD), incluyendo (1) la recolección de memorias desagradables de cáncer, (2) demasiadas reacciones emocionales o físicas demasiadas, y (3) hacer todo lo posible para evitar memorias de cáncer. Generalmente, los sobrevivientes de cáncer infantil y sus familiares no desarrollan todos los tres síntomas y PTSD. Pero es posible que uno o dos de estos síntomas afecten relaciones, la escuela, el trabajo, u otras áreas importantes en la vida de un superviviente.

El desarrollo personal puede ser otra reacción a los estreses de la supervivencia. Después de años de vivir con cáncer infantil, ciertos sobrevivientes y sus familias descubren que han tenido cambios personales benéficos o significativos, en sus relaciones con otras personas, y sus valores como resultado de sus experiencias. No quiere decir que estos sobrevivientes escogieron tener cáncer, si no que han encontrado cambios positivos como resultado de haber sobrevivido esta experiencia estresante. Experimentar estos cambios positivos es a veces referido como crecimiento postraumático.



Emotional Issues Version 3.0 - 10/08

#### Factores de Riesgos

Ciertos factores pueden afectar el desarrollo de depresión y ansiedad con síntomas de estrés postraumático después de la diagnosis y tratamiento del cáncer infantil, incluyendo:

- Ser del género femenino
- La adolescencia o ser un adulto joven
- Trauma previo
- Salud mental o problemas de aprendizaje antes del cáncer infantil
- Niveles bajos de apoyo social
- Historia de depresión, ansiedad, o PTSD en padres
- Cáncer del cerebro o columna (El sistema nervioso central)
- Tratamiento de cáncer al sistema nervioso central (radiación a la cabeza, quimioterapia al liquido espinal)
- Transplante de células hematopoeticas (medula ósea o transplante de células madre)

#### Cuando Buscar Ayuda

Personas con angustia (1) que dura dos semanas o más, y/o (2) interfiere con su habilidad de hacer la tarea o trabajo, deben de llamarle a su proveedor de cuidado de salud para hablar sobre la necesidad de ser referido a un profesional de salud mental. Debido a que problemas con su salud física pueden causar estos mismos síntomas, un examen completo administrado por su doctor general es recomendado si estos síntomas ocurren. Algunas indicaciones de que ayuda es necesitada incluyen:

- Cambio en apetito o peso
- Llorar fácilmente o la inhabilidad de llorar
- Bajo nivel de energía o cansancio constante
- Dormir demasiado
- No dormir bien
- Desesperación: pensamientos de muerte, escapa o suicidio
- Aumento en irritabilidad
- Interés baja en actividades que antes eran placenteras
- Recolección no deseada de aspectos de cáncer dolorosos
- Tener mucho miedo, malestar o enojo cuando piensa acerca del cáncer
- Reacciones físicas (ritmo cardiaco acelerado, inhabilidad de respirar, nausea) cuando piensa acerce del cáncer
- Eludir sus visitas para el cuidado de su salud
- Negarse en hablar acerca del cáncer





#### Comparte su preocupaciones con su proveedor de cuidado medico

Si usted experiencia angustia, hable sobre eso con su doctor general o con su especialista de cáncer infantil. Su angustia puede estar relacionada a su experiencia con el cáncer, preocupaciones con los efectos secundarios, o otros eventos en su vida. Cualquiera que sea el caso, hay tratamiento. Hablar con otros sobre sus miedos y preocupaciones es el primer paso en conseguir el control. Además de recibir ayuda de un proveedor de salud médica, algunas personas también encuentran apoyo en grupos de apoyo, participaciones en actividades en su lugar de veneración, o espiritualidad. Contar con apoyo puede ayudar a los sobrevivientes y sus familias controlar estas dificultades en maneras útiles.

#### Opciones de Tratamiento

Tratamientos para la depresión, ansiedad, y síntomas de estrés postraumático incluyen terapia en grupo o individual y medicamento. El medicamento usualmente trabaja en combinación con otra forma de terapia. Profesionales para la salud mental (incluyendo enfermeras, siquiatras, sicólogos, y trabajadores sociales) dan tratamiento para la depresión y ansiedad en varios locales comunitarios. Su proveedor de cuidado medico le puede ayudar encontrar un profesional adecuado para la salud mental en su comunidad.

#### Recursos

Hay apoyo disponible para sobrevivientes de cáncer infantil y sus familias que tienen ansiedad y depresión después de su tratamiento. Estos son unos de los recursos que hay disponibles:

#### Sociedad Americano de Cáncer (www.cancer.org)

Esta página de Internet tiene servicios y programas, e historias de esperanza para sobrevivientes de cáncer y sus familias.

#### Asociación Americana Siguiátrica (www.healthyminds.org)

Esta página de Internet provee indicaciones para escoger un siquiatra.

#### La Asociación Americana de Desordenes de Ansiedad (www.adaa.org)

Esta página da información que puede ayudar a personas con desordenes de ansiedad encontrar tratamiento y desarrollar aptitudes para ayudarse a uno mismo.



Emotional Issues Version 3.0 - 10/08

#### Fundación de Lance Armstrong (www.laf.org)

Esta página da información que personas viviendo con cáncer pueden usar para "vivir fuertes".

### La Fundación de Sobrevivientes de Cáncer Candlelighters (www.candlelighters.org)

Esta página ofrece educación, apoyo y servicio para las familias de niños con cáncer, sobrevivientes de cáncer, y los profesionales que los cuidan.

#### Búsqueda para una Cura (www.curesearch.org)

Esta página de Internet tiene información para padres y familias relacionada al cáncer especifico, etapa de tratamiento y edad. También da consejos de cómo navegar el sistema medico, recibir y dar apoyo, y mantener un vida saludable.

#### Instituto Nacional de Cuidado Mental (www.nimh.nih.gov)

Esta página tiene información general sobre la ansiedad y depresión, tratamientos disponibles, como encontrar un proveedor para su salud mental, y como encontrar reportes y otra información. Vea estos sitios específicos en su página de Internet:

www.nimh.nih.gov/healthinformation/anxietymenu.cfm www.nimh.nih.gov/healthinformation/depressionmenu.cfm

#### Guías Con Enfoque al Paciente (www.patientcenters.com/survivors)

Esta página tiene una lista de clínicas de seguimiento a largo plazo sobrevivientes del cáncer infantil y artículos relacionados a las necesidades sociales de un sobreviviente.

Revisado por: Sheila Judge Santacroce, PhD, APRN, CPNP, Escuela de la Universidad de Yale del oficio de enfermera, New Haven, CT. Adaptado originalmente por Debra Eshelman, RN, MSN, CPNP, Después de los programas de Pediátria y Jovenes de la experiencia del cancer del sobreviviente, Centro Médico de niños de Dallas y del Centro Médico de Sudoeste de la Universidad de Texas, Dallas, TX, de "Manejamiento de Emociones después de enfermedades de la niñez" por Melissa Hudson MD, Después de la Terminación de la Clínica(ACT) de Terapia ,Hospital de Investigación de Niños de St. Jude, Memphis, TN.

Revisado por: Joe Don Cavender, MSN, RN, CPNP, Daniel Armstrong PhD, Joan Darling PhD, Catherine L. Woodman MD, Scott Hawkins LMSW, and Octavio Zavala.



Viviendo Saludable Después del Tratamiento para el Cáncer Infantil

Emotional Issues Version 3.0 - 10/08

Traducido por Yulsi Fernandez, B.S. y Sonia Morales, B.S., Escuela de Medicina de David Geffen en UCLA, a través del generoso apoyo del Programa de Desarrollo de Facultad Médica de Harold Amos, han recibido fondos de la Fundación de Robert Wood Johnson.

Translated by Yulsi Fernandez, B.S. and Sonia Morales, B.S., David Geffen School of Medicine at UCLA, through the generous support of the Harold Amos Medical Faculty Development Program, funded by the Robert Wood Johnson Foundation.

#### Información adicional para sobrevivientes del cáncer infantil esta disponible en www.survivorshipguidelines.org

**Nota:** A través de esta serie de "Health Links," el termino "cáncer infantil" es usado para designar cánceres pediátricos que pueden ocurrir durante la niñez, adolescencia o juventud. Las Health Links son diseñadas para dar información a sobrevivientes del cáncer pediátrico ya sea que el cáncer haya ocurrido durante la niñez, adolescencia o juventud.

#### Advertencia y Notificación de los Derechos de Propiedad

Introduccion a los Efectos a largo plazo y las Health Links: El "Long-Term Follow-Up Guidelines for Survivors of Childhood, Adolescent, and Young Adult Cancers" y las "Health Links" que lo acompañan fueron creados y desarrollados por el Children's Oncology Group en colaboración con el comité de Late Effects Committee and Nursing Discipline.

Para propositos informativos: La información y el contenido de cada documento o series de documentos que han sido creados por el Children's Oncology Group relacionados con los efectos a largo plazo del tratamiento y cuidado del cáncer o conteniendo el título "Long-Term Follow-Up Guidelines for Survivors of Childhood, Adolescent, and Young Adult Cancers" o con el título de "Health Link", ya sea en formato escrito o electrónico (incluyendo todo formato digital, transmisión por correo electrónico, o descargado de la página de internet), será conocido de ahora en adelante como "Contenido Informativo". Todo Contenido Informativo debe ser usado con el propósito de informar solamente. El Contenido Informativo no debe sustituir el consejo medico, cuidado medico, diagnosis o tratamiento obtenido de un doctor o un proveedor de salud.

A los Pacientes que sufren de Cáncer (si son menores de edad, a sus padres o guardianes legales): Por favor busque el consejo medico o de algún otro proveedor de salud calificado con cualquier pregunta que tenga acerca de alguna condición de salud y no se base solamente en el Contenido Informativo. El Children's Oncology Group es una organización de dedicada a la investigación medica y no provee de ningún tratamiento o cuidado medico al individuo.

A los doctores y otros proveedores de salud: El Contenido Informativo no esta diseñado para sustituir su juicio clínico independiente, consejo medico, o para excluir otro criterio legitimo para la detección, consejería, o intervención para complicaciones especificas o el tratamiento del cáncer infantil. Asimismo el Contenido Informativo no debe excluir otras alternativas razonables a los procedimientos de cuidado de salud. El Contenido Informativo es proveído como una cortesía, pero no debe ser usado como la única guía en la evaluación de un sobreviviente de cáncer infantil. El Children's Oncology Group reconoce que ciertas decisiones concernientes al paciente son la prerrogativa del paciente, su familia, y su proveedor de salud.

Ningún respaldo de exámenes, productos, o procedimientos específicos es hecho en el Contenido Informativo, el Children's Oncology Group, o cualquier otra institución o miembro de el Children's Oncology Group.

Ningún reclamo en cuanto a la competencia: Aunque el Children's Oncology Group ha hecho todo lo posible por asegurar que el Contenido Informativo sea correcto y este completo cuando es publicado, ninguna garantía o representación, expresa o implicada, es ofrecida en cuanto a la certeza o relevancia del dicho Contenido Informativo.

No hay obligaciono o consenso de parte del Children's Oncology Group y sus afiliados a indemnizar Esto protege al Children's Oncology Group y sus aficiliados: Ninguna obligación es asumida por el Children's Oncology Group sus afiliados o miembros por daños que sean el resultado del uso, revisión, o acceso al Contenido Informativo. Usted esta sujeto a los siguientes términos de indemnización: (i) "Agentes Indemnizados" incluye a los autores y contribuidores al Contenido Informativo, todos los oficiales, directores, representantes, empleados, agentes y miembros del Children's Oncology Group y sus afiliados; (ii) A usar, revisar o acceder el Contenido Informativo, usted esta de acuerdo, a indemnizar, con sus recursos, defender y proteger de todo daño a los Agentes Indemnizados de toda perdida, obligación, o daños (incluyendo el costo de abogados) resultando de cualquier y todos los reclamos, causas de acción, demandas, procedimientos, o demandas relacionadas a o a causa de la revisión o acceso al Contenido Informativo.

Derechos de Propiedad: El Contenido Informativo esta sujeto a protección bajo las leyes de copyright y otras leyes que protegen la propiedad intelectual en los Estados Unidos y en el mundo entero. El Children's Oncology Group retiene los derechos de copyright exclusivos y otros derechos, títulos, e intereses al Contenido Informativo y reclama todos los derechos de propiedad bajo la ley. De alnora en adelante usted esta de acuerdo en ayudar a el Children's Oncology Group a asegurar todos los derechos de copyright y propiedad intelectual para el beneficio del Children's Oncology Group tomando alguna acción adicional en una fecha futura, acciones que incluyen firmar formas de consentimiento y documentos legales que limitan diseminación o reproducción del Contenido Informativo.



# Encontrando y Pagando su Cuidado Medico después del Tratamiento por el Cáncer Infantil

Como sobreviviente de cáncer infantil, es importante que usted tenga visitas medicas regulares, por que posiblemente algunos de los tratamientos que usted recibió pueden aumentar las posibilidades de tener problemas con su salud cuando crezca. Muchas veces es difícil encontrar y pagar el cuidado medico que necesita. Hay varias cosas que puede hacer para asegurase que esta recibiendo el mejor cuidado médico que necesita. Aquí hay unas sugerencias.

Si es posible, encuentre una clínica seguimiento a largo plazo. Muchas clínicas en donde tratan a niños que tienen cáncer tienen seguimiento a largo plazo. Si usted todavía es visto en unas de estas clínicas, o si hay unas de estas clínicas cerca de donde usted vive, hable y pregunté si tienen un programa de seguimiento a largo plazo. Clínicas de seguimiento a largo plazo usualmente lo revisan para efectos secundarios y educa a sobrevivientes sobre maneras de disminuir el riesgo de problemas de salud después del cáncer. Estas clínicas, generalmente son lugares excelentes para completar una evaluación de salud, pero no están diseñadas para cumplir con las necesidades comunes de un sobreviviente. Además, algunos de los programas de seguimiento a largo plazo nada más pueden ver a sobrevivientes hasta que sean adultos, que indica la edad de 18 o 21. Entonces, si está atendiendo esta clínica de seguimiento a largo plazo, es importante encontrar también a un medico general que pueda hacerse cargo de sus necesidades médicas generales.

Escoja un doctor general en su comunidad. Los mejores médicos generales para adultos son los que se han especializado en familiar o medicina interna. La posibilidad de encontrar un doctor general que tiene experiencia con el cuidado de sobrevivientes de cáncer es baja, debido a que es raro que niños tengan enfermedades serias como cáncer. Sin embargo, es importante buscar un medico que es minucioso, que este bien entrenado, y que lo escuche. Pidale a sus amigos y familia que le ayuden a identificar médicos con estas cualidades que practican en su área. Haga una cita para chequeos generales y hable sobre su historial medico y los riesgos de salud durante su visita. Es mejor hacer esto cuando está bien de salud, y no cuando lo están viendo por que esta enfermo.

<u>Sobrevivientes de Cáncer Infantil</u>, disponible en el Internet en la pagina del <u>www.survivorshipguidelines.org</u>. Esta lista de requisitos para el manejo de y detección de salud son diseñados para el uso de profesionales que están proporcionando cuidado en seguimiento a largo plazo a sobrevivientes de cáncer infantil.



<u>Organicé un equipo medico local para que le den su cuidado.</u> Obtenga consejos del doctor que trato su cáncer infantil y su doctor general sobre quien debe ser parte del equipo medico para su cuidado de seguimiento a largo plazo. Su equipo siempre debe tener un doctor general y un dentista. Dependiendo en su situación, usted también va tener que incluir otros profesionales que son importantes para mantener su salud, como un terapista físico o psicólogo. Su doctor general le puede ayudar a seleccionar a estos individuos y/o referirlo a ellos.

Comparta su expediente médico con todos los miembros de su equipo medico. Pregúntele a su hospital o clínica que mande copias de su tratamiento médico a todos sus nuevos proveedores médicos. Si es posible, pregúntele al doctor que lo trató por su cáncer infantil que le de un resumen con su diagnosis y tratamiento, riesgos para el futuro, y exámenes médicos recomendados. Mantenga una copia de su resumen y secciones importantes de su expediente médico en un archivo personal. Este seguro que cada nuevo proveedor medico que tenga este conciente de su pasado medico y riesgos secundarios que puede tener como resultado de su tratamiento para el cáncer. Si necesita ayuda para obtener estos expedientes médicos, *llame al hospital, clínica, o centro medico en donde recibió su tratamiento.* 

<u>Sea un compañero en el cuidado medico que recibe.</u> Para enterarse si esta recibiendo el cuidado adecuado, hágase estas preguntas:

- ¿Sé mi diagnosis de cáncer y el tratamiento específico que recibí?
- ¿Sé los problemas de salud que pueden ocurrir despues de este tratamiento?
- ¿Hé compartido esta información con mis proveedores médicos?
- ¿Me revisa frecuente mi proveedor medico para ver si tengo problemas con mi salud relacionados con cáncer infantil?
- ¿Me aconseja mi proveedor medico de cosas que debo o no debo de hacer para mantenerme saludable después de mi tratamiento por cáncer infantil?

Exploré todos los recursos que existen para pagar su cuidado medico. El cuidado medico es caro y personas que han tenido enfermedades serias muchas veces se enfrentan con obstáculos cuando tratan de obtener aseguranza medica adecuada. Sin embargo, usted puede recibir aseguranza, aún con su pasado medico. Periodos de cinco, siete, y diez años después del fin de tratamiento han resultado ser importantes para aseguranzas. Pregúntele a su proveedor medico que le escriba una carta a la compañía de aseguranza documentando su remisión a largo plazo.

Si no está asegurado, usted debe de buscar asistencia de organizaciones sociales o trabajadores sociales para que le ayuden a identificar programas que le pueden ayudar





obtener una aseguransa de costo bajo. Puede haber asistencia pública del estado o federal para las cuales usted puede calificar. Si necesita cuidado médico y actualmente no tiene aseguransa, puede hablar con su proveedor medico sobre un plan de pago por sus servicios para su cuidado primario. Posiblemente puede tener exámenes hechos por un precio mas bajo en el departamento de su condado o ciudad. Si necesita una evaluación por un especialista o un exámen caro, pregunte a su proveedor medico si puede ser referido a un especialista médico o centro que ofrece descuentos o planes de pago para individuos que no tienen aseguransa.

Como sobreviviente del cáncer infantil, usted ya a vencido muchos obstáculos. ¡¡ El proceso de obtener y pagar por su cuidado medico puede ser desalentador, pero vale la pena!!

#### Lista de Cobertura del Cuidado de un Sobreviviente de Cáncer

#### Defina sus necesidades para el cuidado de su salud. Pregúntese:

- ¿Necesito un proveedor medico para chequeos generales?
- ¿Tengo problemas crónicas de salud que requieren visitas frecuentes al médico?
- ¿Tengo problemas que necesitan ser observados periódicamente por un especialista?
- ¿Tengo prescripciones médicas caras?
- ¿Necesito servicios de rehabilitación o prótesis?

#### Explore todos los recursos para la cobertura de su cuidado médico:

- Aseguransa privada a través de una póliza de un padre o esposo/a
- Aseguransa de salud ofrecida por su colegio o trabajo
- Programas de asistencia federal o de estado
- Descuentos o cuidado de salud gratis ofrecidos por clínicas establecidas por el departamento de salud o iglesias
- Programas para medicinas de bajo costo o gratis ofrecidos por compañías farmacéuticas para familias de bajo ingreso

#### Si tiene aseguransa, aprenda más sobre su póliza.

- ¿Cuáles servicios son cubiertos?
- ¿Ofrece su plan descuentos para prescripciones?
- ¿Son las referencias a especialistas controladas por su doctor primario?
- ¿Hay limitaciones hechas basadas en condiciones médicas preexistentes?
- ¿Hay cobertura nada mas cuando el estudiante es de tiempo completo?
- ¿La cobertura se termina a cierta edad?



#### Pida ayuda para aprender de los recursos actuales y poder localizar nuevos.

- Pida a miembros de su familia, amigos, manejadores de aseguransa en el hospital o clínica y representantes de aseguransa que le expliquen detalles sobre sus beneficios incluidos en su aseguransa.
- Llame a un trabajador social en la clínica o hospital para preguntarles por ayuda para encontrar recursos en el estado o comunidad para su cuidado medico.
- Investigue servicios ofrecidos por organizaciones nacionales caritativas (ejemplo, Club de Leones para prótesis ocular).
- Sea activo en obtener y mantener su aseguransa médica.
- Llame al departamento de servicios humanos de su condado para averiguar si califica para cuidado medico a través de programas federales o del estado para personas de bajos ingresos o incapacidades.
- Prevenga lapso en cobertura. Planee transiciones de aseguransa médica que ocurren cuando se gradué del colegio o cambie de trabajos.

Sea consciente de las leyes que le pueden ayudar a conservar sus beneficios de aseguransa. Las siguientes leyes se pueden aplicar a sobrevivientes de cáncer viviendo en los Estados Unidos:

- COBRA (Acto de Consolidación y Ceder de Ómnibus) requiere que patrones o negocios grandes hagan disponible aseguransas por cierto tiempo para sus empleados (y sus dependientes) que son despedidos.
- HIPAA (Acto de portabilidad de aseguransa de salud y contabilidad del 1996)
  permite que personas con condiciones pre-existentes mantengan su aseguransa
  comprensiva cuando están cambiando planes de aseguransa o trabajos. Ciertas
  condiciones se aplican que pueden limitar la ayuda disponible bajo HIPAA.
  Contacte a su trabajador social, proveedor de aseguransa, o departamento de
  aseguransa del estado si tiene preguntas.

#### Sea persistente cuando se encuentre con obstáculos. Trate de no desesperarse.

- Termine y continué aplicaciones.
- Apele negaciones con cartas de apoyo de parte de su proveedor medico.
- Contacte grupos como Candlelighters y La Coalición Nacional de Sobrevivientes de Cáncer para más información sobre los recursos médicos que existen.
- ¡No se de por vencido!

#### **Recursos Recomendados:**

La Coalición Nacional de Sobrevivientes de Cáncer es una organización conducida por pacientes, para apoyar a sobrevivientes de cáncer. Su folleto,





Viviendo Saludable Después del Tratamiento para el Cáncer Infantil

"Almanaque de un Sobreviviente de Cáncer", incluye muchas organizaciones y agencias que ofrecen ayuda sobre ciertos temas relacionados a cáncer, incluyendo la búsqueda de cuidado medico accesible. El folleto esta disponible en su pagina de Internet, www.canceradvocacy.org. El número de teléfono es (877) 622-7937.

HIPAA. Información sobre el Acto de portabilidad de aseguransa de salud y contabilidad de 1996, ayuda aquellas personas con condiciones pre-existentes mantengan su aseguransa comprensiva, se encuentra en la pagina de Internet de el departamento de salud y servicios humanos en: http://cms.hhs.gov/hipaa/hipaa1/content/cons.asp.

La Fundación de Sobrevivientes de Cáncer Candlelighters® (CCCF) es una organización caritativa con la misión de educar, apoyar, servir, y defender familias de niños con cáncer y sobrevivientes de cáncer. <a href="www.candlelighters.org">www.candlelighters.org</a>. 800-366-CCCF (800-366-2223).

**Cancer Care**, es una organización caritativa dedicada a proporcionar apoyo emocional, información, y ayuda práctica a personas con cáncer y sus seres amados. 1-800-813-HOPE (4637). <a href="https://www.cancercare.org">www.cancercare.org</a>.

Escrito por Melissa M. Hudson, MD, Sally Wiard, MSW, LCSW, y Allison Hester, RN, MSN, CPNP, Después de la terminación de la Clínica(ACT) de Terapia, Hospital de Investigación de Niños de St. Jude, Memphis, TN. Adaptado del boletín de Noticias de CCSS, Primavera 2003, usado con permiso.

Repasado por Leslie L. Robison PhD, Kevin Oeffinger MD, Peggy Kulm RN, MA, Scott Hawkins LMSW, and Octavio Zavala.

Traducido por Yulsi Fernandez, B.S. y Sonia Morales, B.S., Escuela de Medicina de David Geffen en UCLA, a través del generoso apoyo del Programa de Desarrollo de Facultad Médica de Harold Amos, han recibido fondos de la Fundación de Robert Wood Johnson.

Translated by Yulsi Fernandez, B.S. and Sonia Morales, B.S., David Geffen School of Medicine at UCLA, through the generous support of the Harold Amos Medical Faculty Development Program, funded by the Robert Wood Johnson Foundation.



Finding Healthcare Version 3.0 - 10/08

### Información adicional para sobrevivientes del cáncer infantil esta disponible en <a href="https://www.survivorshipguidelines.org">www.survivorshipguidelines.org</a>

**Nota:** A través de esta serie de "Health Links," el termino "cáncer infantil" es usado para designar cánceres pediátricos que pueden ocurrir durante la niñez, adolescencia o juventud. Las Health Links son diseñadas para dar información a sobrevivientes del cáncer pediátrico ya sea que el cáncer haya ocurrido durante la niñez, adolescencia o juventud.

#### Advertencia y Notificación de los Derechos de Propiedad

Introduccion a los Efectos a largo plazo y las Health Links: El "Long-Term Follow-Up Guidelines for Survivors of Ĉhildhood, Adolescent, and Young Adult Cancers" y las "Health Links" que lo acompañan fueron creados y desarrollados por el Children's Oncology Group en colaboración con el comité de Late Effects Committee and Nursing Discipline.

Para propositos informativos: La información y el contenido de cada documento o series de documentos que han sido creados por el Children's Oncology Group relacionados con los efectos a largo plazo del tratamiento y cuidado del cáncer o conteniendo el título "Long-Term Follow-Up Guidelines for Survivors of Childhood, Adolescent, and Young Adult Cancers" o con el título de "Health Link", ya sea en formato escrito o electrónico (incluyendo todo formato digital, transmisión por correo electrónico, o descargado de la página de internet), será conocido de ahora en adelante como "Contenido Informativo". Todo Contenido Informativo debe ser usado con el propósito de informar solamente. El Contenido Informativo no debe sustituir el consejo medico, cuidado medico, diagnosis o tratamiento obtenido de un doctor o un proveedor de salud.

A los Pacientes que sufren de Cáncer (si son menores de edad, a sus padres o guardianes legales): Por favor busque el consejo medico o de algún otro proveedor de salud calificado con cualquier pregunta que tenga acerca de alguna condición de salud y no se base solamente en el Contenido Informativo. El Children's Oncology Group es una organización de dedicada a la investigación medica y no provee de ningún tratamiento o cuidado medico al individuo.

A los doctores y otros proveedores de salud: El Contenido Informativo no esta diseñado para sustituir su juicio clínico independiente, consejo medico, o para excluir otro criterio legitimo para la detección, consejería, o intervención para complicaciones especificas o el tratamiento del cáncer infantil. Asimismo el Contenido Informativo no debe excluir otras alternativas razonables a los procedimientos de cuidado de salud. El Contenido Informativo es proveído como una cortesía, pero no debe ser usado como la única guía en la evaluación de un sobreviviente de cáncer infantil. El Children's Oncology Group reconoce que ciertas decisiones concernientes al paciente son la prerrogativa del paciente, su familia, y su proveedor de salud.

Ningún respaldo de exámenes, productos, o procedimientos específicos es hecho en el Contenido Informativo, el Children's Oncology Group, o cualquier otra institución o miembro de el Children's Oncology Group.

Ningún reclamo en cuanto a la competencia: Aunque el Children's Oncology Group ha hecho todo lo posible por asegurar que el Contenido Informativo sea correcto y este completo cuando es publicado, ninguna garantía o representación, expresa o implicada, es ofrecida en cuanto a la certeza o relevancia del dicho Contenido Informativo.

No hay obligaciono o consenso de parte del Children's Oncology Group y sus afiliados a indemnizar Esto protege al Children's Oncology Group y sus afiliados: Ninguna obligación es asumida por el Children's Oncology Group sus afiliados o miembros por daños que sean el resultado del uso, revisión, o acceso al Contenido Informativo. Usted esta sujeto a los siguientes términos de indemnización: (i) "Agentes Indemnizados" incluye a los autores y contribuidores al Contenido Informativo, todos los oficiales, directores, representantes, empleados, agentes y miembros del Children's Oncology Group y sus afiliados; (ii) A usar, revisar o acceder el Contenido Informativo, usted esta de acuerdo, a indemnizar, con sus recursos, defender y proteger de todo daño a los Agentes Indemnizados de toda perdida, obligación, o daños (incluyendo el costo de abogados) resultando de cualquier y todos los reclamos, causas de acción, demandas, procedimientos, o demandas relacionadas a o a causa de la revisión o acceso al Contenido Informativo.

Derechos de Propiedad: El Contenido Informativo esta sujeto a protección bajo las leyes de copyright y otras leyes que protegen la propiedad intelectual en los Estados Unidos y en el mundo entero. El Children's Oncology Group retiene los derechos de copyright exclusivos y otros derechos, títulos, e intereses al Contenido Informativo y reclama todos los derechos de propiedad bajo la ley. De ahona en adelante usted esta de acuerdo en ayudar a el Children's Oncology Group a asegurar todos los derechos de copyright y propiedad intelectual para el beneficio del Children's Oncology Group tomando alguna acción adicional en una fecha futura, acciones que incluyen firmar formas de consentimiento y documentos legales que limitan diseminación o reproducción del Contenido Informativo.



Viviendo Saludable Después del Tratamiento para el Cáncer Infantil

Intro to LTFU Version 3.0 - 10/08

#### Introducción a la Transición de Cuidado de Término Largo Después del Tratamiento para el Cáncer de Niños, Adolescentes, o Adultos Jóvenes

**¡Felicidades!** Usted se a "graduado" al seguimiento a largo plazo. **¡Usted ya se puede considerar un sobreviviente de cáncer y no un paciente de cáncer!** En el seguimiento a largo plazo, la meta es ayudarle a mantenerse lo mas saludable posiblepara que esté bien y pueda enfocarse bien en la escuela, o en el trabajo.

Aunque sea usted un sobreviviente de cáncer, todavía es importante que usted continué recibiendo su cuidado medico regular. En ciertas ocasiones, su cuidado será continuado en el mismo hospital o clínica en donde recibió su tratamiento, pero posiblemente será visto por diferentes doctores y enfermeras en un programa especial para seguimiento a largo plazo. En otras ocasiones, usted recibirá cuidado de un proveedor de salud trabajando con su centro de tratamiento o de un proveedor que esta más cerca de su casa. No importa en donde reciba su cuidado, lo que es importante es que aprenda lo que usted necesita saber sobre su tratamiento y el cuidado que necesita para mantenerse en la mejor salud posible.

#### Resúmen de su tratamiento de cáncer

Cuando se gradué al tratamiento de término largo, es importante que usted reciba un antecedente del tratamiento que recibió para el cáncer. Este antecedente, llamado **Resúmen de Tratamiento de Cáncer**, debe contener la información siguiente:

- El nombre de la **enfermedad** que tuvo, la fecha que recibió la diagnosis, y el lugar de la enfermedad
  - Fechas y descripciones de cualquiera recaídas
  - Nombre, domicilio, y número de teléfono del hospital(es) o clínica(s) en donde recibió su cuidado
  - Nombre, domicilio, y número de teléfono de su doctor de cáncer (oncólogo) y otros miembros del equipo de salud responsables por su cuidado.
  - Fecha que su tratamiento para el cáncer fue completado
- Nombres de las medicinas de **quimioterapia** que recibió e información especifica de las medicinas de quimioterapia, como lo siguiente:
  - Dosis total de quimioterapia antraciclino (como Doxorrubicina y Daunorubicina)
  - Para Citarabina y Metotrexato: Como fueron administradas (oral o intravenoso IV), y si lo recibió a la vena, recibió una "dosis alta" (1000 mg/m2 o mas en una doces) o terapia de "dosis estándar"



Viviendo Saludable Después del Tratamiento para el Cáncer Infantil

Intro to LTFU Version 3.0 - 10/08

- Para Carboplatina: Si las doces fueron dadas en preparación para el transplante de la medula ósea, sangre del cordón umbilical, o transplante de célula madre.
- Dosis total de otros tipos de quimioterapias y como fueron administrado, si son disponibles.
- Resumen de su Terapia de **Radiación**, incluyendo
  - Parte del cuerpo en donde recibió esta radiación
  - Dosis total de radiación que recibió
- Nombres y fechas de cirugías que tuvo.
- Si recibió o no un transplante de células hematopoetica (medula ósea, célula madre, o sangre del cordón umbilical), y es así, si o no desarrollo la enfermedad crónica del injerto contra huésped (cGVHD).
- Nombres de otros tipos de tratamientos de cáncer que recibió (como terapia de radioodo y bio-imunoterapia)
- Nombres y fechas de complicaciones significantes, y tratamientos que recibió como resultado de estas complicaciones.

Mantenga una copia de su resumen de tratamiento de cáncer que recibió en un lugar seguro, y déle una copia a cada uno de sus proveedores médicos.

#### Itinerario de su Seguimiento a Largo Plazo

Varios sobrevivientes de cáncer necesitan visitas de seguimiento a largo plazo una ves al año. Durante estas visitas, es importante hablar de su progreso y revisar problemas que pueden suceder después que uno recibió tratamiento para el cáncer. Hable con su proveedor médico sobre su situación individual y determine un itinerario para su cuidado de seguimiento a largo plazo que mejor sirva para sus necesidades.

#### **Entre Visitas**

Cuando se "gradué" al cuidado de seguimiento a largo plazo, tendrá que identificar un médico a quien podrá visitar o llamar si se enferma o sufre una herida. Haga una cita con este médico para que lo conozca antes que se enferme. Si surge un problema relacionado a su tratamiento de cáncer, su médico puede hablar sobre esto con su equipo de cuidado de seguimiento a largo plazo.

### <u>Efectos secundarios después del tratamiento para el cáncer infantil, adolescentes o adultos jóvenes</u>

Problemas que resultan después del tratamiento de cáncer son llamados "efectos secundarios". Afortunadamente, muchos de los sobrevivientes de cáncer no tienen



Viviendo Saludable Después del Tratamiento para el Cáncer Infantil

Intro to LTFU Version 3.0 - 10/08

efectos serios, pero es importante diagnosticar problemas lo más pronto posible. Posiblemente usted ya aprendió de los efectos secundarios que pueden ocurrir después del tratamiento de cáncer. Unos de los más comunes efectos son repasados aquí:

#### Crecimiento

El tratamiento de cáncer infantil, especialmente radiación al cerebro o la espina dorsal, varias veces afecta el crecimiento de niños. Medidas cada año pueden ayudar a predecir si usted alcanzará una estatura normal. Si esta "en riesgo" de ser bajo en estatura como adulto, su médico puede recomendar otros exámenes especiales o tratamientos.

#### Corazón

Un pequeño porcentaje de sobrevivientes que son tratados con radiación al pecho o con ciertas quimioterapias conocidas como "antraciclinos" (como Doxorrubicina y Daunorubicina) tienen problemas con el corazón. Esto ocurre mas frecuentemente con personas que reciben doces altas de estas medicinas y quienes reciben estos tratamientos antes que su corazón termine de crecer. Su médico puede recomendar exámenes para que revisen la función de su corazón y pueden arreglar que vea un cardiólogo (especialista del corazón) para que vean si los exámenes indican si hay problemas.

#### **Fertilidad**

Radiación al pelvis y ciertas drogas de ante-cáncer pueden afectar el desarrollo sexual y reproducción. Unos sobrevivientes pueden estar a riesgo de una pubertad retrasada, infertilidad (incapacidad de tener hijos), o menopausia prematura. Revisiones médicas y ciertos tipos de exámenes de sangre pueden ayudara determinar si usted tiene uno de estos problemas. Esto es importante, y si tiene preocupaciones, hable con su médico sobre esto. Si hay problemas, arreglos serán hechos para que usted vea un especialista.

#### **Tiroides**

Radiación a la cabeza y al cuello puede causar, a veces, que el tiroides ya no funcione apropiadamente. Esta glándula regula el crecimiento, peso, y balance de las químicas en el cuerpo. Exámenes de sangre pueden ser hechos para revisar los niveles de las hormonas del tiroides. Bajos niveles de hormonas del tiroides son facilmente ser tratados con medicamento oral.

#### **Canceres Secundarios**

Algunas drogas de quimioterapia y radiación pueden aumentar el riesgo de cánceres secundarios. Algunos sobrevivientes de cáncer pueden tener cambios genéticos



Viviendo Saludable Después del Tratamiento para el Cáncer Infantil

Intro to LTFU Version 3.0 - 10/08

que los ponen en riesgo de desarrollar cánceres secundarios. Tabaco, demasiada exposición al sol, y otros químicos y comportamientos pueden aumentar este riesgo. Hable con su médico de modos de disminuir su riesgo y detectar el cáncer temprano.

#### La Escuela y Trabajo

Problemas con la escuela o el trabajo pueden ocurrir como resultado de ciertos tipos de tratamientos de cáncer. Psicólogos pueden trabajar con su escuela para asegurarse que faciliten cambios para necesidades especiales. También puede haber ayuda financiera para su educación o entrenamiento de trabajo dada por programas del gobierno. Trabajadoras sociales le pueden explicar sobre estos programas.

#### Moviendo hacia el futuro

Pensando en la posibilidad de tener efectos secundarios después de sobrevivir el cáncer puede causar ansiedad. Pero es posible que NO vaya a desarrollar ningunas complicaciones serias. Y si acaso las tiene, es mejor diagnosticarlas temprano, para que pueda empezar un tratamiento lo mas pronto posible. No deje que su ansiedad lo detenga para obtener el mejor cuidado para su salud.

Haber tenido cáncer a una edad temprana siempre es una experiencia difícil. Como resultado de haber sobrevivido esa experiencia, usted ha aprendido muchas cosas. Lo más probable es que usted sea una persona más fuerte de lo que era cuando lo diagnosticaron con cáncer. Ahora que se mueve hacia su futuro, use esas fuerzas para su ventaja. Haga decisiones saludables. Mantenga sus citas con el médico para su cuidado de seguimiento a largo plazo. ¡Y siempre recuerde que USTED es el miembro más importante de su equipo medico!

Escrito por Wendy Landier, RN, MSN, CPNP, CPON, Survivorship Clinic, City of Hope National Medical Center, Duarte, California. Porciones adapatadas de "Introduction to the After Completion of Therapy Clinic," St. Jude Children's Hospital, Memphis, TN, usado con permiso.

Revisado por Melissa M. Hudson MD, Smita Bhatia MD, MPH, and Scott Hawkins LMSW.



Viviendo Saludable Después del Tratamiento para el Cáncer Infantil

Intro to LTFU Version 3.0 - 10/08

Traducido por Yulsi Fernandez, B.S. y Sonia Morales, B.S., Escuela de Medicina de David Geffen en UCLA, a través del generoso apoyo del Programa de Desarrollo de Facultad Médica de Harold Amos, han recibido fondos de la Fundación de Robert Wood Johnson.

Translated by Yulsi Fernandez, B.S. and Sonia Morales, B.S., David Geffen School of Medicine at UCLA, through the generous support of the Harold Amos Medical Faculty Development Program, funded by the Robert Wood Johnson Foundation.

### Información adicional para sobrevivientes del cáncer infantil esta disponible en <a href="https://www.survivorshipguidelines.org">www.survivorshipguidelines.org</a>

**Nota:** A través de esta serie de "Health Links," el termino "cáncer infantil" es usado para designar cánceres pediátricos que pueden ocurrir durante la niñez, adolescencia o juventud. Las Health Links son diseñadas para dar información a sobrevivientes del cáncer pediátrico ya sea que el cáncer haya ocurrido durante la niñez, adolescencia o juventud.

#### Advertencia y Notificación de los Derechos de Propiedad

Introduccion a los Efectos a largo plazo y las Health Links: El "Long-Term Follow-Up Guidelines for Survivors of Childhood, Adolescent, and Young Adult Cancers" y las "Health Links" que lo acompañan fueron creados y desarrollados por el Children's Oncology Group en colaboración con el comité de Late Effects Committee and Nursing Discipline.

Para propositos informativos: La información y el contenido de cada documento o series de documentos que han sido creados por el Children's Oncology Group relacionados con los efectos a largo plazo del tratamiento y cuidado del cáncer o conteniendo el título "Long-Term Follow-Up Guidelines for Survivors of Childhood, Adolescent, and Young Adult Cancers" o con el título de "Health Link", ya sea en formato escrito o electrónico (incluyendo todo formato digital, transmisión por correo electrónico, o descargado de la página de internet), será conocido de ahora en adelante como "Contenido Informativo". Todo Contenido Informativo debe ser usado con el propósito de informar solamente. El Contenido Informativo no debe sustituir el consejo medico, cuidado medico, diagnosis o tratamiento obtenido de un doctor o un proveedor de salud.

A los Pacientes que sufren de Cáncer (si son menores de edad, a sus padres o guardianes legales): Por favor busque el consejo medico o de algún otro proveedor de salud calificado con cualquier pregunta que tenga acerca de alguna condición de salud y no se base solamente en el Contenido Informativo. El Children's Oncology Group es una organización de dedicada a la investigación medica y no provee de ningún tratamiento o cuidado medico al individuo.

A los doctores y otros proveedores de salud: El Contenido Informativo no esta diseñado para sustituir su juicio clínico independiente, consejo medico, o para excluir otro criterio legitimo para la detección, consejería, o intervención para complicaciones especificas o el tratamiento del cáncer infantil. Asimismo el Contenido Informativo no debe excluir otras alternativas razonables a los procedimientos de cuidado de salud. El Contenido Informativo es proveído como una cortesía, pero no debe ser usado como la única guía en la evaluación de un sobreviviente de cáncer infantil. El Children's Oncology Group reconoce que ciertas decisiones concernientes al paciente son la prerrogativa del paciente, su familia, y su proveedor de salud.

Ningún respaldo de exámenes, productos, o procedimientos específicos es hecho en el Contenido Informativo, el Children's Oncology Group, o cualquier otra institución o miembro de el Children's Oncology Group.

Ningún reclamo en cuanto a la competencia: Aunque el Children's Oncology Group ha hecho todo lo posible por asegurar que el Contenido Informativo sea correcto y este completo cuando es publicado, ninguna garantía o representación, expresa o implicada, es ofrecida en cuanto a la certeza o relevancia del dicho Contenido Informativo.

No hay obligaciono o consenso de parte del Children's Oncology Group y sus afiliados a indemnizar Esto protege al Children's Oncology Group y sus aficiliados: Ninguna obligación es asumida por el Children's Oncology Group sus afiliados o miembros por daños que sean el resultado del uso, revisión, o acceso al Contenido Informativo. Usted esta sujeto a los siguientes términos de indemnización: (j) "Agentes Indemnizados" incluye a los autores y contribuidores al Contenido Informativo, todos los oficiales, directores, representantes, empleados, agentes y miembros del Children's Oncology Group y sus afiliados; (ii) A usar, revisar o acceder el Contenido Informativo, usted esta de acuerdo, a indemnizar, con sus recursos, defender y proteger de todo daño a los Agentes Indemnizados de toda perdida, obligación, o daños (incluyendo el costo de abogados) resultando de cualquier y todos los reclamos, causas de acción, demandas, procedimientos, o demandas relacionadas a o a causa de la revisión o acceso al Contenido Informativo.

Derechos de Propiedad: El Contenido Informativo esta sujeto a protección bajo las leyes de copyright y otras leyes que protegen la propiedad intelectual en los Estados Unidos y en el mundo entero. El Children's Oncology Group retiene los derechos de copyright exclusivos y otros derechos, títulos, e intereses al Contenido Informativo y reclama todos los derechos de propiedad bajo la ley. De ahora en adelante usted esta de acuerdo en ayudar a el Children's Oncology Group a asegurar todos los derechos de copyright y propiedad intelectual para el beneficio del Children's Oncology Group tomando alguna acción adicional en una fecha futura, acciones que incluyen firmar formas de consentimiento y documentos legales que limitan diseminación o reproducción del Contenido Informativo.



#### Reducir el Riesgo de Cánceres Secundarios

Sabiendo el riesgo de desarrollar un cáncer secundario puede provocar frustración y ansiedad. Después de su batalla con cáncer infantil, lo ultimo que usted quiere ser recordado es el riesgo de desarrollar un cáncer secundario durante la edad adulta. Por muchas razones, el riesgo de cáncer aumenta con la edad para todos. Varios estudios han mostrado que cuando sobrevivientes de cáncer infantil llegan a ser adultos, ellos tienen el riesgo un poco más alto de desarrollar (un segundo) cáncer comparado a personas de la misma edad en la población general. Las cosas que pueden contribuir a este riesgo son la edad de la persona durante la terapia del cáncer, su tratamiento específico, su genética y la historia de la familia.

#### ¿Quién tiene el riesgo del cáncer secundario?

- Las personas que recibieron ciertas drogas de quimioterapia. Algunos tratamientos para el cáncer infantil aumentan el riesgo de cánceres secundarios. Raramente, las personas pueden desarrollar la leucemia mieloide aguda después del tratamiento. Leucemia secundaria ocurre generalmente, si sucede, dentro de los primeros 10 años después del tratamiento del cáncer original. El riesgo de desarrollar una leucemia secundaria es aumentada para personas que fueron tratadas con dosis altas de agentes alquilante (como ciclofosfamida o mostaza nitrógenada), epipodofilotoxinas (como etopósido o teniposida), y las drogas de quimioterapia antraciclino (como doxorrubicina y daunorubicina).
- Las personas que recibieron la radioterapia, especialmente a una edad joven. La radioterapia administrada para el cáncer infantil aumenta el riesgo de desarrollar un tumor sólido secundario cuando una persona envejece. Los sitios más comunes incluyen la piel, el seno, el sistema nervioso central (el cerebro y espinazo), glándula de tiroides, y los huesos. Comparable a las leucemias secundarias, los tumores sólidos secundarios aparecen más común 10 o más años después del tratamiento. El riesgo de desarrollar un tumor sólido secundario es aumentado cuándo radiación es entregada en dosis altas y sobre un área grande a los niños de menor edad.
- Las personas que tienen una historia del cáncer en su familia. Algunos pacientes de cáncer han heredado los cambios de genes (mutaciones) que aumenta las posibilidades de desarrollar un cáncer secundario. Generalmente, estos cambios genéticos son relativamente raros y son responsable por menos de 10 por ciento de los pacientes con cáncer. Los doctores sospechan la presencia de un gene del cáncer cuando los antecedentes familiares muestran múltiples casos de cáncer entre los jóvenes en cada generación, o cuándo cáncer



ocurre en un par de órganos (como los ojos, los senos, los riñones, etc.) Si usted tiene cualquier pregunta o piensa que el cáncer es heredado en su familia, usted debe hablar con su doctor. Una revisión de su historial médico de la familia dira si necesita orientación genética o una prueba genética.

#### ¿Está en un grupo de alto riesgo?

Usted puede descubrir si tiene el riesgo más alto para desarrollar un cáncer secundario si revisa su tratamiento del cáncer y su historial médico de las familia con su proveedor de salud o un oncólogo. En algunos casos, la detección temprana o mas erecuente ser recomendada para aumentar la detección de un cáncer secundario en una etapa lo suficientemente temprana como para realizar un tratamiento exitoso. Es importante que usted consiga las pruebas de detección temprana que son recomendadas para usted.

#### ¿Qué observación es recomendado?

Manténgase saludable, observándose el cuerpo con cuidado para notar cualquier cambio que ocurra. Ese aumenta la detección de cualquier problema temprano. Todos los sobrevivientes de cáncer infantil deben tener un examen completo anual de la salud. También, usted debe tener las pruebas para detectar el cáncer, basadas en su edad, el sexo, y la historia del tratamiento. Sabiendo los detalles de su historial médico, incluyendo los tratamientos de quimioterapia, radiación, y cirugía, es importante para su salud. El hospital o la clínica donde usted recibió su tratamiento del cáncer deben tener esta información disponible para usted y su proveedor de salud. Hablando con su proveedor de salud que conoce su tratamiento historial, los riesgos de complicaciones tarde, y las recomendaciones para la detección temprana mejorará las oportunidades de encontrar cualquier problema en una etapa temprana, cuando están más tratables.

#### ¿Los síntomas que debe reconocer como algo importante?

Informe al su proveedor de salud algún síntoma nuevo o persistente inmediatamente.

Los síntomas que usted debería reportar:

- Hemorragia o moretones que ocurren con facilidad
- Palidez en la piel
- Cansancio/fatiga excesiva
- Dolor en los huesos
- Cambios en lunar(es)
- Llaga que no se cura



#### Reducing Risk of Cancers Version 3.0 - 10/08

### **Health Link**

Viviendo Saludable Después del Tratamiento para el Cáncer Infantil

- Bultos
- Dificultad para tragar
- Cambio en el hábito de evacuación
- Dolor persistente en el abdomen
- Sangre en el excremento
- Sangre en la orina
- Dolor al orinar o cambios en los hábitos del intestino
- Tos persistente o ronguera
- Dificultad para respirar/ falta de aire
- Sangre en la flema
- Cambio en el color de la piel o una llaga en la boca que no se cura
- Dolor persistente de cabeza
- Cambio de visión
- El vómito persistente por la madrugada

#### ¿Qué puede hacer para bajar el riesgo de un cáncer secundario?

Evite los hábitos que pueden causar el cáncer. Sobreviventes no deben fumar o mascar tabaco y debe evitar el humo de las personas que fuman a su alrededor. Los cánceres de piel son unos de los cánceres secundarios más comunes después del cáncer infantil, especialmente por los que fueron tratados con radiación. Por eso, usted debe cuidarse bien y evitar los rayos dañinos del sol. Use el protector solar (una crema filtrante de la radiación solar) que tiene un factor de protección solar de 15 (SPF, en inglés) o más, use ropa para proteger la piel, evite el sol del mediodía (de 10 a 2 de la tarde) cuando los rayos del sol son más intenso, y no use lámparas ni camas solares.

**Beber alcohol con moderación**. Beber mucho alcohol, aún mayor si también fuma, sube el riesgo de cáncer de boca, garganta, y esófago. El riesgo de cáncer de seno sube para mujeres que consuman alcohol. Debe limitar la cantidad de alcohol que se ingiere para reducer estos riesgos de cancer, y disminuir la posibilidad de otros problemas como la enfermedad hepática.

**Comer bien**. Una dieta rica en grasas lleva el riesgo de varios tipos de cáncer. Las personas que comen una dieta rica en grasas tienen mayor riesgo de padecer cáncer de colon; también para el cáncer de seno y de próstata. Una dieta rica en grasas es asociada también con la obesidad, la enfermedad cardíaca, y otros problemas de la salud. Para reducir estos riesgos, el consumo de alimentos ricos en grasa debe ser limitado a 30% o menos de sus calorías totales.

Alimentos ricos en fibra están en granos enteros, varios tipos de verduras, y de ciertas



Viviendo Saludable Después del Tratamiento para el Cáncer Infantil

Reducing Risk of Cancers Version 3.0 - 10/08

frutas. La fibra reduce el tiempo que toma las heces para pasar por el tracto intestinal. Los alimentos ricos en fibra suelen estar bajos en grasas.

La verdura crucífera que comen ayuda también a reducir el riesgo del cáncer. La verdura crucífera incluye la col, repollitos de Bruselas, el brócoli, y la coliflor. Comiendo estas verduras podrían protegerse contra el cáncer. Las sustancias en las verduras bloquean los daños causados por otros alimentos que tienen químicas cancerígenas. La verdura crucífera también contiene mucha fibra y es bajo en grasa. Estos alimentos sanos deben ser incluidos en la dieta.

Unas químicas que son usadas en comida preservada son carcinogénicas y pueden causar el cáncer. Dietas con mucha sal y carnes que contienen preservativos, como nitratos pueden aumentar el riesgo de cáncer en el estomago o esófago. Muchas de estas comidas, como la carne, tienen mucha grasa. Comidas como estas se deben comer raramente y en pequeñas porciones.

Dietas ricas con vitaminas C y A han enseñado, en estudios de animales, que reducen el riesgo de cáncer. Hay menos probabilidad en personas con dietas que tienen mucha vitamina C de tener cáncer, especialmente cáncer del estomago y esófago. La mejor manera de obtener estos nutrientes es comer muchas frutas frescas y vegetales. Frutas cítricas, melones, vegetales. Una buena fuente de vitamina A se puede encontrar en vegetales de verde oscuro o amarillo y en ciertas frutas. Si su dieta esta baja en vitaminas, un suplemento de vitaminas le puede ayudar, pero evita doces altas, por que pueden causar efectos secundarios.

Empiece hoy en tomar tiempo de revisar sus hábitos de salud, y practique comportamientos saludables que le ayudaran a mantener el riesgo de tener cáncer secundarios a un mínimo.

Escrito por Melissa M. Hudson MD y Allison Hester, RN, MSN, CPNP, Después de la terminación de la Clínica (ACT) de Terapia, Hospital de Investigación de Niños de St. Jude, Memphis, TN. Las porciones se adaptaron del boletín de Noticias de CCSS, Otoño 1999 y Invierno 2001, usadas con permiso.

Repasado por Smita Bhatia MD, MPH, Debra Friedman MD, Fran Wiley RN, MN, y Jill Meredith RN, BSN, OCN®.



Viviendo Saludable Después del Tratamiento para el Cáncer Infantil

Reducing Risk of Cancers Version 3.0 - 10/08

Traducido por Yulsi Fernandez, B.S. y Sonia Morales, B.S., Escuela de Medicina de David Geffen en UCLA, a través del generoso apoyo del Programa de Desarrollo de Facultad Médica de Harold Amos, han recibido fondos de la Fundación de Robert Wood Johnson.

Translated by Yulsi Fernandez, B.S. and Sonia Morales, B.S., David Geffen School of Medicine at UCLA, through the generous support of the Harold Amos Medical Faculty Development Program, funded by the Robert Wood Johnson Foundation.

#### Información adicional para sobrevivientes del cáncer infantil esta disponible en www.survivorshipguidelines.org

**Nota:** A través de esta serie de "Health Links," el termino "cáncer infantil" es usado para designar cánceres pediátricos que pueden ocurrir durante la niñez, adolescencia o juventud. Las Health Links son diseñadas para dar información a sobrevivientes del cáncer pediátrico ya sea que el cáncer haya ocurrido durante la niñez, adolescencia o juventud.

#### Advertencia y Notificación de los Derechos de Propiedad

Introduccion a los Efectos a largo plazo y las Health Links: El "Long-Term Follow-Up Guidelines for Survivors of Childhood, Adolescent, and Young Adult Cancers" y las "Health Links" que lo acompañan fueron creados y desarrollados por el Children's Oncology Group en colaboración con el comité de Late Effects Committee and Nursing Discipline.

Para propositos informativos: La información y el contenido de cada documento o series de documentos que han sido creados por el Children's Oncology Group relacionados con los efectos a largo plazo del tratamiento y cuidado del cáncer o conteniendo el título "Long-Term Follow-Up Guidelines for Survivors of Childhood, Adolescent, and Young Adult Cancers" o con el título de "Health Link", ya sea en formato escrito o electrónico (incluyendo todo formato digital, transmisión por correo electrónico, o descargado de la página de internet), será conocido de ahora en adelante como "Contenido Informativo". Todo Contenido Informativo debe ser usado con el propósito de informar solamente. El Contenido Informativo no debe sustituir el consejo medico, cuidado medico, diagnosis o tratamiento obtenido de un doctor o un proveedor de salud.

A los Pacientes que sufren de Cáncer (si son menores de edad, a sus padres o guardianes legales): Por favor busque el consejo medico o de algún otro proveedor de salud calificado con cualquier pregunta que tenga acerca de alguna condición de salud y no se base solamente en el Contenido Informativo. El Children's Oncology Group es una organización de dedicada a la investigación medica y no provee de ningún tratamiento o cuidado medico al individuo.

A los doctores y otros proveedores de salud: El Contenido Informativo no esta diseñado para sustituir su juicio clínico independiente, consejo medico, o para excluir otro criterio legitimo para la detección, consejería, o intervención para complicaciones especificas o el tratamiento del cáncer infantil. Asimismo el Contenido Informativo no debe excluir otras alternativas razonables a los procedimientos de cuidado de salud. El Contenido Informativo es proveído como una cortesía, pero no debe ser usado como la única guía en la evaluación de un sobreviviente de cáncer infantil. El Children's Oncology Group reconoce que ciertas decisiones concernientes al paciente son la prerrogativa del paciente, su familia, y su proveedor de salud.

Ningún respaldo de exámenes, productos, o procedimientos específicos es hecho en el Contenido Informativo, el Children's Oncology Group, o cualquier otra institución o miembro de el Children's Oncology Group.

Ningún reclamo en cuanto a la competencia: Aunque el Children's Oncology Group ha hecho todo lo posible por asegurar que el Contenido Informativo sea correcto y este completo cuando es publicado, ninguna garantía o representación, expresa o implicada, es ofrecida en cuanto a la certeza o relevancia del dicho Contenido Informativo.

No hay obligaciono o consenso de parte del Children's Oncology Group y sus afiliados a indemnizar Esto protege al Children's Oncology Group y sus aficiliados: Ninguna obligación es asumida por el Children's Oncology Group sus afiliados o miembros por daños que sean el resultado del uso, revisión, o acceso al Contenido Informativo. Usted esta sujeto a los siguientes términos de indemnización: (j) "Agentes Indemnizados" incluye a los autores y contribuidores al Contenido Informativo, todos los oficiales, directores, representantes, empleados, agentes y miembros del Children's Oncology Group y sus afiliados; (ii) A usar, revisar o acceder el Contenido Informativo, usted esta de acuerdo, a indemnizar, con sus recursos, defender y proteger de todo daño a los Agentes Indemnizados de toda perdida, obligación, o daños (incluyendo el costo de abogados) resultando de cualquier y todos los reclamos, causas de acción, demandas, procedimientos, o demandas relacionadas a o a causa de la revisión o acceso al Contenido Informativo.

Derechos de Propiedad: El Contenido Informativo esta sujeto a protección bajo las leyes de copyright y otras leyes que protegen la propiedad intelectual en los Estados Unidos y en el mundo entero. El Children's Oncology Group retiene los derechos de copyright exclusivos y otros derechos, títulos, e intereses al Contenido Informativo y reclama todos los derechos de propiedad bajo la ley. De ahora en adelante usted esta de acuerdo en ayudar a el Children's Oncology Group a asegurar todos los derechos de copyright y propiedad intelectual para el beneficio del Children's Oncology Group tomando alguna acción adicional en una fecha futura, acciones que incluyen firmar formas de consentimiento y documentos legales que limitan diseminación o reproducción del Contenido Informativo.

